

SUBMITTAL DATA – INDOOR UNIT VMDB024H4-2P

VRF HEAT PUMP & HEAT RECOVERY

Job:	Engineer:
Location:	Architect:
Schedule No.:	Date:
System Designation:	For: □Reference □Approval □Review □Construction

Medium Static Ducted Indoor Unit

FEATURES

- Pre Heat Function
- · Auto Addressing
- Auto Restart
- Integral Condensate Pump
- Electronic Expansion Valve
- ECM Motor

- Flare Connections
- LED Display
- Foldable Return Air Filter
- Refrigerant R-410A
- Nine capacity sizes from 7,000 to 48,000 Btu/h

SPECIFICATIONS		
PERFORMANCE		
Cooling Capacity ¹ (Btu/h)		24,000
Heating Capacity ¹ (Btu/h)		27,000
Airflow (CFM)	High	800
	Medium	640
	Low	570
External Static Pressure (in.	WC)	0.60
Sound Pressure (dBA)	High	42
	Medium	36.3
	Low	34.2
ELECTRICAL DATA		
Power Supply (V/Hz/Φ)		208-230/60/1
Minimum circuit ampacity (I	3.13	
Max. Overcurrent Protection	(MOCP)	15
Cooling Power Input ² (W)		100
Cooling Rated current (A)		1.0
Heating Power Input ² (W)		95
Heating Rated current (A)		1.0
Indoor Fan Motor Input (W)		231
DIMENSIONS		
Unit Dimensions (in)	Height	10-5/8
	Width	48-1/2
	Depth	27-15/16
Liquid Pipe Connection (in)		3/8
Gas Pipe Connection (in)		5/8
Condensate drain connection	n (in)	3/4
Unit Shipping Weight (lb)		115
Unit Net Weight (lb)		100



OPTIONAL ACCESSORIES	
□Non-Programmable Controller	V0STAT54P
□Programmable Controller	V0STAT51P
☐Infrared Wireless Controller	V0STAT52P-1
□Infrared Sensor	V0SNSR78P-1
□Remote Sensor	V0SNSR00P-1
☐HHE Relay Kit	V0CTRL92P-1
☐Hotel Keycard Interface	V0CTRL88P-1

NOTES

- Cooling and Heating capacity data is rated at the following conditions:
 Cooling: 80°FDB / 67°FWB Indoor, 95°FDB Outdoor Heating: 70°FDB Indoor, 47°FDB / 43°FWB Outdoor
- 2. Power Input values are rated at high fan speed.



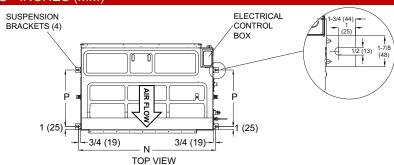


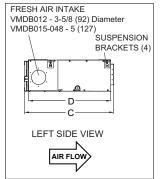


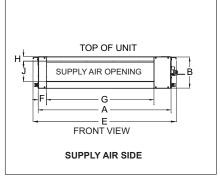
SUBMITTAL DATA - INDOOR UNIT VMDB024H4-2P

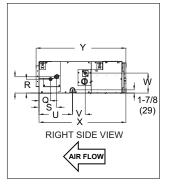
VRF HEAT PUMP & HEAT RECOVERY

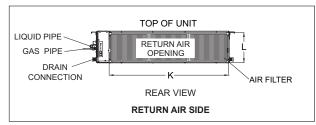
DIMENSIONAL DRAWINGS - INCHES (MM)

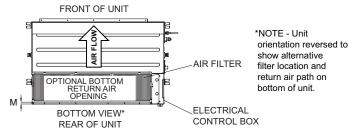












Size	Α		В		С		D		E		F		G		Н		J	
Size	in.	mm	in.	mm	in.	mm	in.	mm	in.	mm	in.	mm	in.	mm	in.	mm	in.	mm
024 4	4-7/8	1140	10-5/8	270	30-1/2	775	28	711	48-1/2	1232	2-5/8	67	36-3/4	933	1-3/8	35	7	178

Size	K	ζ	L		ı	VI	N		Р		C)	R		S		Т		Į	U
Size	in.	mm	in.	mm	in.	mm	in.	mm	in.	mm	in.	mm	in.	mm	in.	mm	in.	mm	in.	mm
024	40-3/4	1035	10-1/4	260	3/4	18	46-3/4	1188	19-1/4	490	3-7/8	99	4-5/8	117	6	152	5-1/2	140	11-3/8	289

Size	V		W		Х		Υ		
Size	in.	mm	in.	mm	in.	mm	in.	mm	
024	4-1/4	108	6-3/4	171	29-3/8	746	30-1/4	768	