

### SUBMITTAL DATA – WALL MOUNTED MHB009S4S-1P – MWHB009S4-1P

### SINGLE ZONE MINI-SPLIT HEAT PUMP

Job:	Engineer:		
Location:	Architect:		
Schedule No.:	Date:		
System Designation:	For: ☐ Reference ☐ Approval ☐ Review ☐ Construction		


### **FEATURES**

Outdoor Unit: MHB009S4S-1P



- DC Inverter Control
- Compressor Overcurrent Protection
- Defrost Control

Indoor Unit: MWHB009S4-1P



- Pre Heat Function
- Auto Restart
- Three Selectable Fan Speeds
- Flare Connections
- LED Readout
- Wireless Remote Included

PIPING	
Line Set and Elevation Guidelines	
Maximum Line Set Length ft. (m)	82 (25)
Maximum Elevation - Outdoor Unit Below/Above Indoor Unit ft. (m)	33 (10)
Liquid Line Set Diameter (in.)	1/4
Gas Line Set Diameter (in.)	3/8
Pre-Charged (ft.)	25
Additional Charge Per Ft. (oz.)	0.16

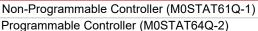
### PRODUCT WARRANTY

Compressor – Seven year limited warranty

All other covered components - Five year limited warranty







OPTIONAL ACCESSORIES

Hail Guard Set (M9GARD20Q-1/24M82)



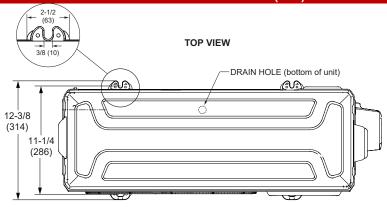


## SUBMITTAL DATA - WALL MOUNTED MHB009S4S-1P - MWHB009S4-1P

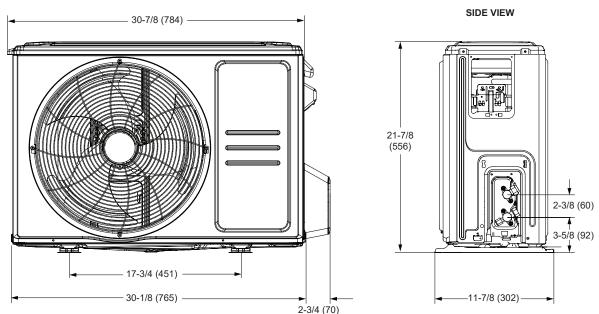
### SINGLE ZONE MINI-SPLIT HEAT PUMP

OUTDOOR SPECIFICATIONS				
PERFORMANCE		GENERAL DATA		
Cooling Capacity (Btu/h) <sup>1</sup>	9,000	Connection Ratio (%)		100%
EER2	12.6	Max. # of Indoor Units		1 unit
SEER2	21.7	Sound Data (dBA)		54.5
Heating Capacity (Btu/h) <sup>1</sup>	10,000	Refrigerant type		R-410A
HSPF2	9.4	Factory refrigerant charge	1	bs. 13 oz.
Outdoor Fan Total Air Volume (CFM)	1,294	DIMENSIONS		
Ambient Temperature Operating Range		Unit Dimensions (in)	Height	21-7/8
Cooling	5°F - 122°F		Width	32-7/8
Heating	5°F - 86°F		Depth	11-1/4
ELECTRICAL DATA		Shipping Weight (lb)		61
Power Supply (V/Hz/Φ)	208/230/60/1	Net Weight (lb)		55
Minimum Circuit Ampacity (A)	12	NOTES		
Maximum Overcurrent Protection (A)	15			
Outdoor Fan Motor RLA (A)	0.4	Cooling and Heating Capacity data is rated at the following		
No. of Compressors	1	conditions: Cooling: 80°FDB / 67°FWB Indoor, 95°FDB Outdoor		
	Heating: 70°FDB Indoor, 47°FDB / 43°FWB Outdoor			

### OUTDOOR DIMENSIONAL DRAWINGS - INCHES (MM)



#### FRONT VIEW



NOTE – Due to Lennox' ongoing commitment to quality, Specifications, Ratings, and Dimensions are subject to change without notice and without incurring liability. Improper installation, adjustment, alteration, service or maintenance can cause property damage or personal injury. Installation and service must be performed by a qualified installer and servicing agency.

495979 (202308)

©2023 Lennox Industries, Inc.



# SUBMITTAL DATA – WALL-MOUNTED MHB009S4S-1P – MWHB009S4-1P SINGLE ZONE MINI-SPLIT HEAT PUMP

INDOOR SPECIFICATION	NS				
PERFORMANCE		DIMENSIONS			
Airflow (CFM)	High	246	Unit Dimensions (in)	Height	11-1/2
	Medium	176		Width	28-3/4
	Low	141		Depth	8-1/8
Sound Pressure (dBA)	High	37	Unit Net/Shipping Weight (lb)		18/23
	Medium	28	PIPING		
	Low	20	Liquid/Gas O.D. Flare (in.)		1/4 , 3/8
ELECTRICAL DATA		Drain Connection O.D. (in.)		1	
Power Supply (V/Hz/Φ)		Supplied by ODU	2.3 3		
Rated load amps (RLA)		3.11			
Power Output (W)		13			

INDOOR DIMENSIONAL DRAWINGS - INCHES (MM)

