

SUBMITTAL DATA - CEILING/FLOOR MPB048S4S-1P - MCFB048S4-1P

SINGLE ZONE MINI-SPLIT HEAT PUMP

| Job: | Engineer: | |
|---------------------|---|--|
| Location: | Architect: | |
| Schedule No.: | Date: | |
| System Designation: | For: ☐ Reference ☐ Approval ☐ Review ☐ Construction | |

FEATURES

Outdoor Unit: MPB048S4S-1P



- DC =nverter 7 ontrol
- Compressor Overcurrent Protection
- Base Dan < eater
- Defrost 7 ontrol

Indoor Unit: MCFB048S4-1P



- Pre Heat Function
- Auto Restart
- Three Selectable Fan Speeds
- Flare Connections
- LED Readout/Infrared Receiver Panel
- Multi-Refrigerant Outlet
- Wireless Remote Included

| PIPING | |
|--|----------------|
| Line Set and Elevation Guidelines | |
| Maximum Line Set Length ft. (m) | 213 ft. (65 m) |
| Maximum Elevation - Outdoor Unit Below/Above Indoor Unit ft. (m) | 98 ft. (30 m) |
| Liquid Line Set Diameter (in.) | 3/8 |
| Gas Line Set Diameter (in.) | 5/8 |
| Pre-Charged (ft.) | 25 |
| Additional Charge of Refrigerant (oz/ft.) | 0.32 |

PRODUCT WARRANTY

Compressor – Twelve year limited warranty*

All other covered components - Twelve year limited warranty*

*Product registration required







Programmable Controller (M0STAT64Q-1)
Hail Guards (M9GARD18Q-1)

HRAI VMEMBER COMPANY

NOTE – Due to Lennox' ongoing commitment to quality, Specifications, Ratings, and Dimensions are subject to change without notice and without incurring liability. Improper installation, adjustment, alteration, service or maintenance can cause property damage or personal injury. Installation and service must be performed by a qualified installer and servicing agency.

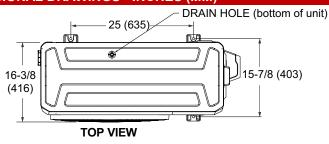


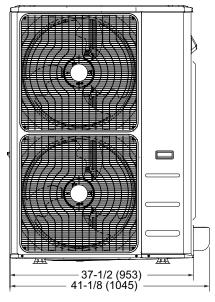
SUBMITTAL DATA - CEILING/FLOOR MPB048S4S-1P - MCFB048S4-1P

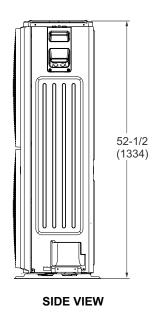
SINGLE ZONE MINI-SPLIT HEAT PUMP

| OUTDOOR SPECIFICATIONS | | | | |
|---------------------------------------|---------------|--|--------|--------------|
| PERFORMANCE | | GENERAL DATA | | |
| Cooling Capacity (Btu/h) ¹ | 48,000 | Connection Ratio (%) | | 100% |
| EER | 9.3 | Max. # of Indoor Units | | 1 unit |
| SEER | 17.8 | Sound Data (dBA) - Cooling/Heating | | 62.5/62.5 |
| Heating Capacity (Btu/h) ¹ | 50,000 | Refrigerant type | | R-410A |
| HSPF | 11 | Factory refrigerant charge | | 9 lbs. 4 oz. |
| Outdoor Fan Total Air Volume (CFM) | 4,470 | DIMENSIONS | | |
| Ambient Temperature Operating Range | | Unit Dimensions (in) | Height | 52-1/2 |
| Cooling | -13°F - 122°F | | Width | 37-1/2 |
| Heating | -13°F - 86°F | | Depth | 15-7/8 |
| ELECTRICAL DATA | | Shipping Weight (lb) | | 246 |
| Power Supply (V/Hz/Φ) | 208-230/60/1 | Net Weight (lb) | | 218 |
| Minimum Circuit Ampacity (A) | 35 | NOTES | | |
| Maximum Overcurrent Protection (A) | 50 | 1. Cooling and Heating Capacity data is rated at the following conditions: Cooling: 80°FDB / 67°FWB Indoor, 95°FDB Outdoor Heating: 70°FDB Indoor, 47°FDB / 43°FWB Outdoor | | |
| Outdoor Fan Motor RLA (A) | (2) 0.39 | | | llowing |
| Compressor RLA (A) | 23.5 | | | |
| No. of Compressors | 1 | | | |

OUTDOOR DIMENSIONAL DRAWINGS - INCHES (MM)







FRONT VIEW

NOTE – Due to Lennox' ongoing commitment to quality, Specifications, Ratings, and Dimensions are subject to change without notice and without incurring liability. Improper installation, adjustment, alteration, service or maintenance can cause property damage or personal injury. Installation and service must be performed by a qualified installer and servicing agency.



SUBMITTAL DATA - CEILING/FLOOR MPB048S4S-1P - MCFB048S4-1P SINGLE ZONE MINI-SPLIT HEAT PUMP

| INDOOR SPECIFICATIONS | | |
|------------------------------------|--------|-----------------|
| PERFORMANCE | | |
| Airflow (CFM) | High | 1350 |
| | Medium | 1120 |
| | Low | 1000 |
| External Static Pressure (in. w.g. |) | - |
| Sound Pressure (dBA) | High | 57 |
| | Medium | 54 |
| | Low | 52 |
| ELECTRICAL DATA | | |
| Power Supply (V/Hz/Φ) | | Supplied by ODU |
| Rated load amps (RLA) | | 1.8 |
| Power Output (W) | | (2) 90 |
| DIMENSIONS | | |
| Unit Dimensions (in) | Height | 9-1/4 |
| | Width | 65 |
| | Depth | 26-5/8 |
| Unit Net/Shipping Weight (lb) | | 84/97 |
| PIPING | | |
| Liquid/Gas O.D. Flare (in.) | | 3/8 , 5/8 |
| Drain Connection O.D. (in.) | | 1 |

| WIRELESS REMOTE CONTROLLER S MOSTAT60Q-1 | SPECIFICATIONS |
|---|----------------------------|
| Power Supply | 2 AAA Batteries (Included) |
| Setpoint Range | 62°F - 86°F |
| Operating Temperature Range | 23°F - 140°F |
| Operating Humidity Range (RH) | 40% to 90% |
| Effective Receiving Range | 26 ft. |

DISPLAY Timer OFF Remote controller on Timer ON **Transmitting** display Battery charge status OFF \odot AUTO© SET TEMP Night mode COOL₩ Follow me Operation mode FAN AUTO ((((((() Fan speed Setpoint or Room temperature

INDOOR DIMENSIONAL DRAWINGS - INCHES (MM)

