

## SUBMITTAL DATA – **DUCTED**MLB009S4S-1P – MMDB009S4-2P

#### SINGLE ZONE MINI-SPLIT HEAT PUMP

| Job:                | Engineer:   |  |  |  |  |  |  |
|---------------------|---|--|--|--|--|--|--|
| Location:           | Architect:  |  |  |  |  |  |  |
| Schedule No.:       | Date:   |  |  |  |  |  |  |
| System Designation: | For: ☐ Reference ☐ Approval ☐ Review ☐ Construction |  |  |  |  |  |  |

#### **FEATURES**

Outdoor Unit: MLB009S4S-1P



- Low Ambient Heating/Cooling
- DC ≠nverter 7 ontrol
- Compressor Overcurrent Protection
- Base Dan < eater
- Defrost 7 ontrol

Indoor Unit: MMDB009S4-2P



- Pre Heat Function
- Auto Restart
- Built-In Condensate Pump
- Three Selectable Fan Speeds
- Flare Connections
- LED Readout Panel

**OPTIONAL ACCESSORIES** 

Hail Guard Set (M9GARD19Q-1/24M81)

Programmable Controller (M0STAT64Q-2)

Wired Remote Controller Included

| PIPING   |         |
|--|---------|
| Line Set and Elevation Guidelines                                |         |
| Maximum Line Set Length ft. (m)                                  | 98 (30) |
| Maximum Elevation - Outdoor Unit Below/Above Indoor Unit ft. (m) | 66 (20) |
| Liquid Line Set Diameter (in.)                                   | 1/4     |
| Gas Line Set Diameter (in.)                                      | 3/8     |
| Pre-Charged (ft.)  | 25      |
| Additional Charge of Refrigerant (oz/ft.)                        | 0.16    |

#### PRODUCT WARRANTY

Compressor – Twelve year limited warranty\*
All other covered components - Twelve year limited warranty\*
\*Product registration required









NOTE – Due to Lennox' ongoing commitment to quality, Specifications, Ratings, and Dimensions are subject to change without notice and without incurring liability. Improper installation, adjustment, alteration, service or maintenance can cause property damage or personal injury. Installation and service must be performed by a qualified installer and servicing agency.



### **SUBMITTAL DATA - DUCTED** MLB009S4S-1P - MMDB009S4-2P

#### SINGLE ZONE MINI-SPLIT HEAT PUMP

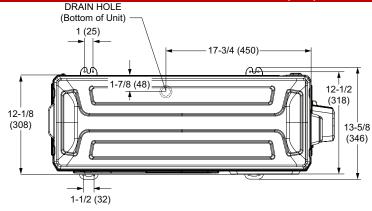
| OUTDOOR SPECIFICATIONS                          |                       |
|---|-----------------------|
| PERFORMANCE                                     |                       |
| Cooling Capacity (Min/Max) (Btu/h) <sup>1</sup> | 8,800 (2,400/12,500)  |
| EER2  | 13.2                  |
| SEER2   | 20.2                  |
| Heating Capacity (Min/Max) (Btu/h) <sup>1</sup> | 10,000 (1,700/15,600) |
| HSPF2   | 12                    |
| Outdoor Fan Total Air Volume (CFM)              | 1,120                 |
| Ambient Temperature Operating Range             |                       |
| Cooling   | -22°F - 122°F         |
| Heating   | -22°F - 86°F          |
| ELECTRICAL DATA                                 |                       |
| Power Supply (V/Hz/Φ)                           | 208-230/60/1          |
| Minimum Circuit Ampacity (A)                    | F5                    |
| Maximum Overcurrent Protection (A)              | 15                    |
| Outdoor Fan Motor RLA (A)                       | 0.1€                  |
| No. of Compressors                              | 1                     |

| GENERAL DATA                       |        |                 |
|------------------------------------|--------|-----------------|
| Connection Ratio (%)               |        | 100%            |
| Max. # of Indoor Units             |        | 1 unit          |
| Sound Data (dBA) - Cooling/Heating |        | 54.5/54.5       |
| Refrigerant type                   |        | R-410A          |
| Factory refrigerant charge         |        | Glbs. 9 oz.     |
| DIMENSIONS                         |        |                 |
| Unit Dimensions (in)               | Height | 21-Ï Đ̀         |
|                                    | Width  | 34- <b>H</b> Đ̀ |
|                                    | Depth  | 1Œ <u>⊞</u> Ð   |
| Shipping Weight (lb)               |        | 80              |
| Net Weight (lb)                    |        | 74              |
| NOTES                              |        |                 |
|                                    |        |                 |

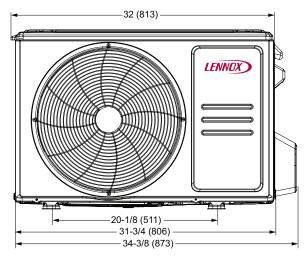
1. Cooling and Heating Capacity data is rated at the following conditions:

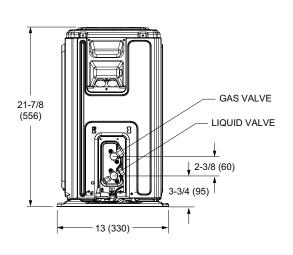
Cooling: 80°FDB / 67°FWB Indoor, 95°FDB Outdoor Heating: 70°FDB Indoor, 47°FDB / 43°FWB Outdoor

#### **OUTDOOR DIMENSIONAL DRAWINGS - INCHES (MM)**



#### **TOP VIEW**





FRONT VIEW
SIDE VIEW
NOTE – Due to Lennox' ongoing commitment to quality, Specifications, Ratings, and Dimensions are subject to change without notice and without incurring liability. Improper installation, adjustment, alteration, service or maintenance can cause property damage or personal injury. Installation and service must be performed by a qualified installer and servicing agency.

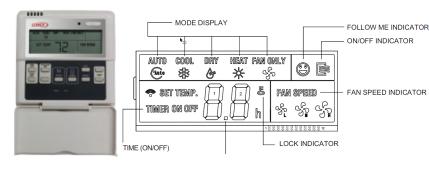


# SUBMITTAL DATA – **DUCTED**MLB009S4S-1P – MMDB009S4-2P SINGLE ZONE MINI-SPLIT HEAT PUMP

| INDOOR SPECIFICATIONS               |        |                 |
|-------------------------------------|--------|-----------------|
| PERFORMANCE                         |        |                 |
| Airflow (CFM)                       | High   | 353             |
|                                     | Medium | 282             |
|                                     | Low    | 176             |
| External Static Pressure (in. w.g.) |        | 0 - 0.16        |
| Sound Pressure (dBA)                | High   | 33.5            |
|                                     | Medium | 28.5            |
|                                     | Low    | 27              |
| ELECTRICAL DATA                     |        |                 |
| Power Supply (V/Hz/Φ)               |        | Supplied by ODU |
| Rated load amps (RLA)               |        | 1.27            |
| Power Output (W)                    |        | 55              |
| DIMENSIONS                          |        |                 |
| Unit Dimensions (in)                | Height | 7-7/8           |
|                                     | Width  | 30-3/4          |
|                                     | Depth  | 19-7/8          |
| Unit Net/Shipping Weight (lb)       |        | 38/49           |
| PIPING                              |        |                 |
| Liquid/Gas O.D. Flare (in.)         |        | 1/4 , 3/8       |
| Drain Connection O.D. (in.)         |        | 1               |

| WIRED REMOTE CONTROLLER SPECIFICATIONS M0STAT61Q-1 |                        |  |  |  |  |  |  |  |
|--|------------------------|--|--|--|--|--|--|--|
| Input Voltage (V)                                  | 5Vdc                   |  |  |  |  |  |  |  |
| Communication Cabling                              | Factory 4-wire harness |  |  |  |  |  |  |  |
| Operating Temperature Range                        | 23°F to 110°F          |  |  |  |  |  |  |  |
| Operating Humidity Range (RH)                      | 40% ~ 90%              |  |  |  |  |  |  |  |
| Setpoint Range                                     | 62°F ~ 86°F            |  |  |  |  |  |  |  |

#### DISPLAY



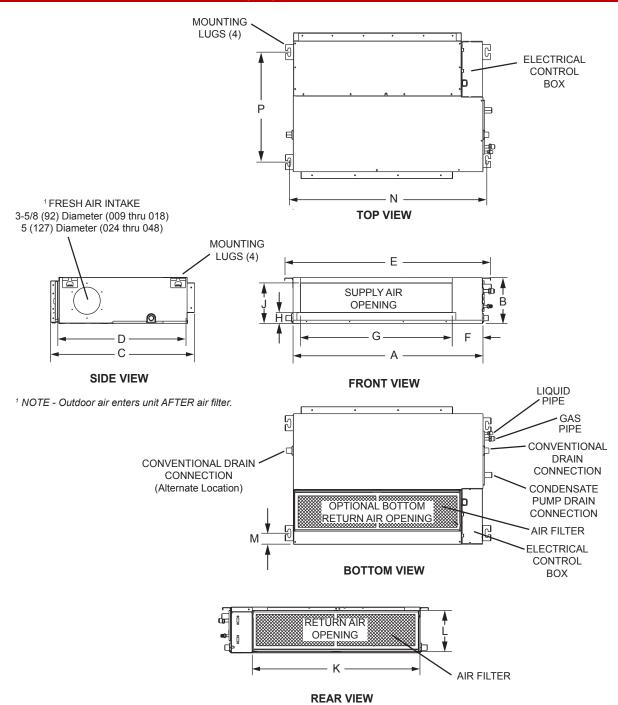
INDOOR DIMENSIONAL DRAWINGS - INCHES (MM)

Please See Page I



# SUBMITTAL DATA – **DUCTED**MLB009S4S-1P – MMDB009S4-2P SINGLE ZONE MINI-SPLIT HEAT PUMP

### INDOOR DIMENSIONAL DRAWINGS - INCHES (MM)



| Ci-o         | Α      |     |       | В      |        | D   |        | E   |        |     | F     |       | G      |      | Н     |     |
|--------------|--------|-----|-------|--------|--------|-----|--------|-----|--------|-----|-------|-------|--------|------|-------|-----|
| Size         | in.    | mm  | in.   | mm     | in.    | mm  | in.    | mm  | in.    | mm  | in.   | mm    | in.    | mm   | in.   | mm  |
| 009 thru 012 | 27-5/8 | 702 | 7-7/8 | 200    | 19-7/8 | 505 | 17-3/4 | 451 | 30-3/4 | 781 | 5-3/8 | 137   | 21-1/8 | 537  | 1-1/8 | 29  |
|              | J      |     | J K   |        |        | L   |        | M   |        |     | N     |       | Р      |      |       |     |
|              | in.    | m   | m     | in.    | mm     | in  | .   1  | nm  | in.    | mm  | 1     | in.   | mm     | in   |       | mm  |
|              | 6      | 15  | 2 2   | 23-5/8 | 600    | 7-3 | /8     | 187 | 2      | 51  | 2     | 9-1/8 | 740    | 14-1 | 1/8   | 359 |