

SUBMITTAL DATA - **DUCTED**M**PB**048S4S-1P - M**MDB**048S4-1P

SINGLE ZONE MINI-SPLIT HEAT PUMP

| Job: | Engineer: | |
|---------------------|---|--|
| Location: | Architect: | |
| Schedule No.: | Date: | |
| System Designation: | For: ☐ Reference ☐ Approval ☐ Review ☐ Construction | |

FEATURES

Outdoor Unit: MPB048S4S-1P



- DC =nverter 7 ontrol
- Compressor Overcurrent Protection
- Base Dan < eater
- Defrost 7 ontrol

Indoor Unit: MMDB048S4-1P



- Auxiliary Heat Function
- Auto Restart
- Built-In Condensate Pump
- Three Selectable Fan Speeds
- Flare Connections
- LED Readout Panel
- Wired Remote Controller Included

| PIPING | |
|--|----------------|
| Line Set and Elevation Guidelines | |
| Maximum Line Set Length ft. (m) | 213 ft. (65 m) |
| Maximum Elevation - Outdoor Unit Below/Above Indoor Unit ft. (m) | 98 ft. (30m) |
| Liquid Line Set Diameter (in.) | 3/8 |
| Gas Line Set Diameter (in.) | 5/8 |
| Pre-Charged (ft.) | 25 |
| Additional Charge of Refrigerant (oz/ft.) | 0.32 |

PRODUCT WARRANTY

Compressor - Twelve year limited warranty*

All other covered components - Twelve year limited warranty*

*Product registration required

OPTIONAL ACCESSORIES

Hail Guards (M9GARD18Q-1)

Programmable Controller (M0STAT64Q-1)







NOTE – Due to Lennox' ongoing commitment to quality, Specifications, Ratings, and Dimensions are subject to change without notice and without incurring liability. Improper installation, adjustment, alteration, service or maintenance can cause property damage or personal injury. Installation and service must be performed by a qualified installer and servicing agency.

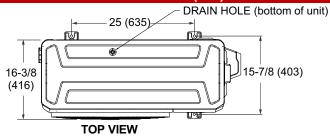


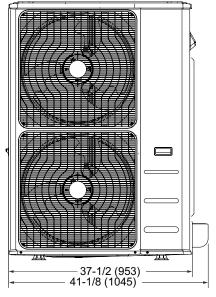
SUBMITTAL DATA - **DUCTED**MPB048S4S-1P - MMDB048S4-1P

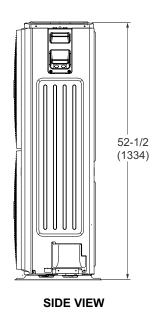
SINGLE ZONE MINI-SPLIT HEAT PUMP

| OUTDOOR SPECIFICATIONS | | | | |
|---------------------------------------|---------------|--|--------|--------------|
| PERFORMANCE | | GENERAL DATA | | |
| Cooling Capacity (Btu/h) ¹ | 48,000 | Connection Ratio (%) | | 100% |
| EER | 9.2 | Max. # of Indoor Units | | 1 unit |
| SEER | 17.4 | Sound Data (dBA) - Cooling/Heating | | 62.5/62.5 |
| Heating Capacity (Btu/h) ¹ | 49,500 | Refrigerant type | | R-410A |
| HSPF | 10.3 | Factory refrigerant charge | | 9 lbs. 4 oz. |
| Outdoor Fan Total Air Volume (CFM) | 4,470 | DIMENSIONS | | |
| Ambient Temperature Operating Range | | Unit Dimensions (in) | Height | 52-1/2 |
| Cooling | -13°F - 122°F | | Width | 37-1/2 |
| Heating | -13°F - 86°F | | Depth | 15-7/8 |
| ELECTRICAL DATA | | Shipping Weight (lb) | | 246 |
| Power Supply (V/Hz/Φ) | 208-230/60/1 | Net Weight (lb) | | 218 |
| Minimum Circuit Ampacity (A) | 35 | NOTES | | |
| Maximum Overcurrent Protection (A) | 50 | Cooling and Heating Capacity data is rated at the following conditions: Cooling: 80°FDB / 67°FWB Indoor, 95°FDB Outdoor Heating: 70°FDB Indoor, 47°FDB / 43°FWB Outdoor | | |
| Outdoor Fan Motor RLA (A) | (2) 0.39 | | | |
| Compressor RLA (A) | 23.5 | | | |
| No. of Compressors | 1 | | | |

OUTDOOR DIMENSIONAL DRAWINGS - INCHES (MM)







FRONT VIEW

NOTE – Due to Lennox' ongoing commitment to quality, Specifications, Ratings, and Dimensions are subject to change without notice and without incurring liability. Improper installation, adjustment, alteration, service or maintenance can cause property damage or personal injury. Installation and service must be performed by a qualified installer and servicing agency.

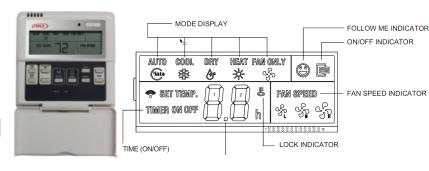


SUBMITTAL DATA - **DUCTED**MPB048S4S-1P - MMDB048S4-1P SINGLE ZONE MINI-SPLIT HEAT PUMP

| INDOOR SPECIFICATIONS | | |
|-------------------------------------|--------|-----------------|
| PERFORMANCE | | |
| Airflow (CFM) | High | 1230 |
| | Medium | 1030 |
| | Low | 715 |
| External Static Pressure (in. w.g.) | | 0 - 0.64 |
| Sound Pressure (dBA) | High | 50.5 |
| | Medium | 48.5 |
| | Low | 46 |
| ELECTRICAL DATA | | |
| Power Supply (V/Hz/Φ) | | Supplied by ODU |
| Rated load amps (RLA) | | 4.1 |
| Power Output (W) | | 560 |
| DIMENSIONS | | |
| Unit Dimensions (in) | Height | 11 |
| | Width | 50-1/2 |
| | Depth | 34-3/8 |
| Unit Net/Shipping Weight (lb) | | 120/142 |
| PIPING | | |
| Liquid/Gas O.D. Flare (in.) | | 3/8 , 5/8 |
| Drain Connection O.D. (in.) | | 1 |

| WIRED REMOTE CONTROLLER SPECIFICATIONS M0STAT61Q-1 | | |
|--|------------------------|--|
| Input Voltage (V) | 5Vdc | |
| Communication Cabling | Factory 4-wire harness | |
| Operating Temperature Range | 23°F to 110°F | |
| Operating Humidity Range (RH) | 40% ~ 90% | |
| Setpoint Range | 62°F ~ 86°F | |

DISPLAY



INDOOR DIMENSIONAL DRAWINGS - INCHES (MM)

Please See Page I



47-1/4

in.

9

048

11-7/8

302

in.

43-3/8

1200

mm

229

34-3/8

mm

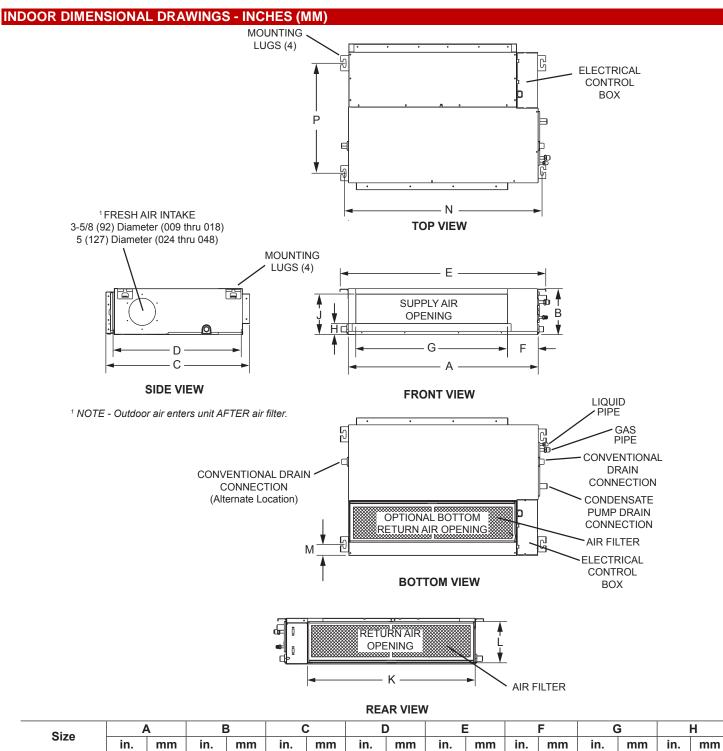
1102

873

<u>in.</u>

11

SUBMITTAL DATA - **DUCTED**MPB048S4S-1P - MMDB048S4-1P SINGLE ZONE MINI-SPLIT HEAT PUMP



31-1/2

800

mm

279

50-1/2

in.

1/4

1283 4-7/8

mm

6

i<u>n</u>.

27-1/2

2

P

51

mm

699

1045

41-1/8

mm

1241

124

in.

48-7/8