

Job:	Engineer:			
Location:	Architect:			
Schedule No.:	Location:			
System Designation:	Date:			
	For:	Approval	Review	Construction

FEATURES

Outdoor Unit: VPC036H4M-3P



- Variable-capacity outdoor unit
- Reuse existing line sets
- Sound levels as low as 40 dBA
- Controls versatility

PIPING

Indoor Unit: CBA25UHV-036



- Upflow or horizontal applications
- Wide-range check and expansion valve
 is factory installed
- Optional field installed electric heaters

Length and Maximum Height Difference	
Maximum Pipe Length - Actual Length ft. (m)	164 (50)
Maximum Pipe Length - Equivalent Length ft. (m)	180 (55)
Maximum Height Difference ft. (m)	98 (30)

PRODUCT WARRANTY

Compressor – Ten year limited warranty* <u>All other covered components - Ten year limited warranty*</u>

*Applicable to Lennox REAL products only and require product registration

OPTIONAL ACCESSORIES M30 Smart Wi-Fi Thermostat (15Z69)

E30 Smart Wi-Fi Thermostat (20A65)







 NOTE - Due to Lennox' ongoing commitment to quality, Specifications, Ratings and Dimensions subject to change without notice and without incurring liability.

 Improper installation, adjustment, alteration, service or maintenance can cause property damage or personal injury.

 Installation and service must be performed by a qualified installer and servicing agency.
 (496035)
 ©2023 Lennox Industries Inc.



OUTDOOR SPECIFICATIONS

PERFORMANCE		
Cooling Capacity ¹ (Btu/h)	Nominal	36,000
3 1 3 (7	Rated ²	36,000
EER2		10.7
SEER2		16.6
Heating Capacity ¹ (Btu/h)		18,000
HSPF2		7.6
COP2 at 5°F (W/W)		1.70
Operating Range (°F)	Heating	-13°F to 86°F
	Cooling	5°F to 122°F
ELECTRICAL DATA		
Power Supply (Volts/Phase/Hertz)		208-230/1/60
Minimum Circuit Ampacity (A)		35
Maximum Overcurrent Protection (A)		40
Compressor RLA (A)		26.4
Number of Compressors		1
Outdoor Fan Power Output (W)		(2) 90 + 90
Outdoor Fan FLA (A)		(2) 0.9 + 0.88

GENERAL DATA			
Connection Ratio		50% to 130%	
Maximum Number of Indoor Units		9	
Sound Pressure Level (dBA) Heating - High/Low		62/44	
Sound Pressure Level (dBA) Cooling - High/Low		60/44	
Refrigerant Type		R-410A	
Factory Refrigerant Charge (each unit)		8 lbs. 10 oz.	
DIMENSIONS	1		
Unit	Height	52-1/4	
Dimensions (in)	Width	36	
	Depth	13-1/16	
Shipping Weight (lb)		234	
Net Weight (lb)		212	
NOTEO			

NOTES

1. Cooling and Heating Capacity data is rated at the following conditions: Cooling: 80°FDB / 67°FWB Indoor, 95°FDB Outdoor Heating: 70°FDB Indoor,

47°FDB / 43°FWB Outdoor

2. Complies with AHRI 210/240 testing standards

INDOOR SPECIFICATIONS

GENERAL DATA			
Connections	Suction/Vapor line (o.d.) - in. sweat	7/8	
	Liquid line (o.d.) - in. sweat Condensate	3/8	
	- in. fpt	(2) 3/4	
Indoor Coil	Net face area - ft. ²	5.66	
	Tube outside diameter - in.	3/8	
Number of rows		3	
	Fins per inch	15	
Blower	Wheel nominal diameter x width - in.	10 X 8	
	Blower motor output - hp	1/2	
¹ Filters	Size of filter - in.	18 x 20 x 1	
Shipping Data -1 package - lbs.		169	

ELECTRICAL DATA

Voltage - 1 phase (60 hz) ² Maximum overcurrent protection (unit only) ³ Minimum circuit ampacity (unit only) Blower Motor Full Load Amps

NOTES

¹ Disposable filter.

² HACR type circuit breaker or fuse.

³ Refer to National or Canadian Electrical Code manual to determine wire, fuse and disconnect size requirements. Use wires suitable for at least 167°F.

208/230V

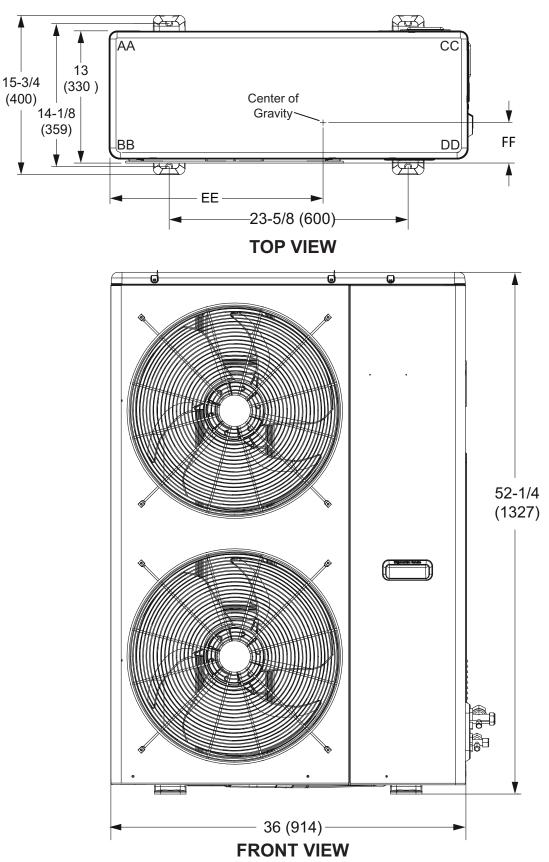
15

4.9

3.9



DIMENSIONAL DRAWINGS - INCHES (MM)



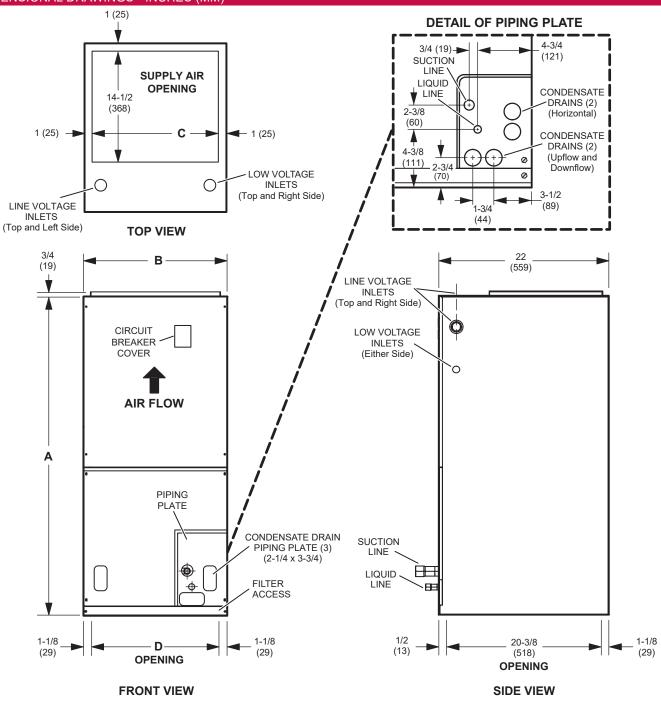
 NOTE - Due to Lennox' ongoing commitment to quality, Specifications, Ratings and Dimensions subject to change without notice and without incurring liability.

 Improper installation, adjustment, alteration, service or maintenance can cause property damage or personal injury.

 Installation and service must be performed by a qualified installer and servicing agency.
 (496035)
 ©2023 Lennox Inc.





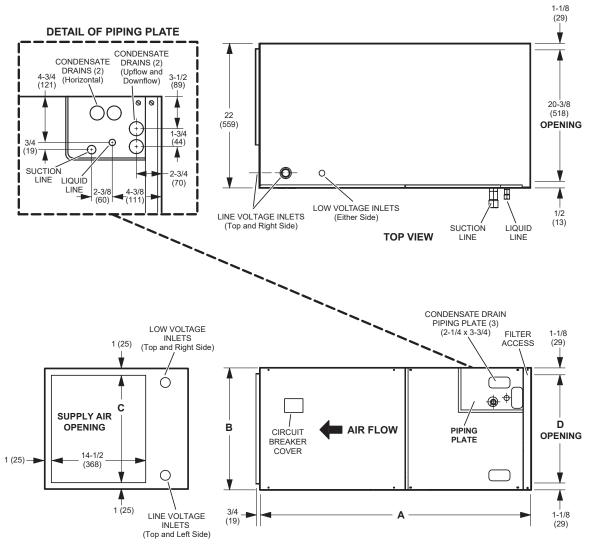


Dimensions	018		
	in.	mm	
A	43-1/2	1105	
В	18-1/2	470	
С	16-1/2	419	
D	16-1/4	413	

NOTE - Due to Lennox' ongoing commitment to quality, Specifications, Ratings and Dimensions subject to change without notice and without incurring liability. Improper installation, adjustment, alteration, service or maintenance can cause property damage or personal injury. (496035) Installation and service must be performed by a qualified installer and servicing agency.



DIMENSIONAL DRAWINGS - INCHES (MM)



END VIEW

FRONT VIEW

Dimensions	036		
Dimensions	in.	mm	
Α	53-5/8	1362	
В	21-1/2	546	
С	19-1/2	495	
D	19-1/4	489	

NOTE - Due to Lennox' ongoing commitment to quality, Specifications, Ratings and Dimensions subject to change without notice and without incurring liability. Improper installation, adjustment, alteration, service or maintenance can cause property damage or personal injury. Installation and service must be performed by a qualified installer and servicing agency. (496035)