

SUBMITTAL DATA – **DUCTED**M**PC**009S4S-1P – M**MDB**009S4-2P

SINGLE ZONE MINI-SPLIT HEAT PUMP

Job:	Engineer:						
_ocation:	Architect:						
Schedule No.:	Date:						
System Designation:	For: ☐ Reference ☐ Approval ☐ Review ☐ Construction						

FEATURES

Outdoor Unit: MPC009S4S-1P



- DC =nverter 7 ontrol
- Compressor Overcurrent Protection
- Base Dan < eater
- Defrost 7 ontrol



• Auxiliary Heat Function

Indoor Unit: MMDB009S4-2P

- Auto Restart
- Built-In Condensate Pump
- Three Selectable Fan Speeds
- Flare Connections
- LED Readout Panel

OPTIONAL ACCESSORIES
Hail Guards (M9GARD20Q-1)

Programmable Controller (M0STAT64Q-2)

Wired Remote Controller Included

PIPING	
Line Set and Elevation Guidelines	
Maximum Line Set Length ft. (m)	98 (30)
Maximum Elevation - Outdoor Unit Below/Above Indoor Unit ft. (m)	66 (20)
Liquid Line Set Diameter (in.)	1/4
Gas Line Set Diameter (in.)	3/8
Pre-Charged (ft.)	25
Additional Charge of Refrigerant (oz/ft.)	0.16

PRODUCT WARRANTY

Compressor – Twelve year limited warranty*
All other covered components - Twelve year limited warranty*
*Product registration required









NOTE – Due to Lennox' ongoing commitment to quality, Specifications, Ratings, and Dimensions are subject to change without notice and without incurring liability. Improper installation, adjustment, alteration, service or maintenance can cause property damage or personal injury. Installation and service must be performed by a qualified installer and servicing agency.

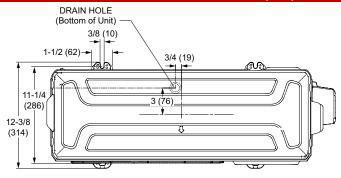


SUBMITTAL DATA - **DUCTED**MPC009S4S-1P - MMDB009S4-2P

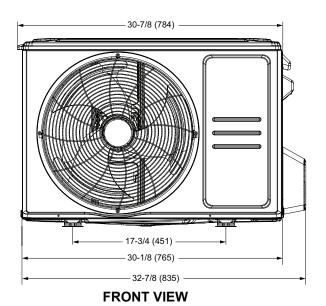
SINGLE ZONE MINI-SPLIT HEAT PUMP

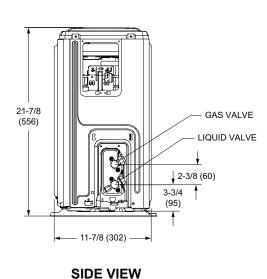
OUTDOOR SPECIFICATIONS									
PERFORMANCE		GENERAL DATA							
Cooling Capacity (Btu/h) ¹	9,000 (2,220/11,600)	Connection Ratio (%)		100%					
EER2	12.5	Max. # of Indoor Units		1 unit					
SEER2	19.2	Sound Data (dBA) - Cooling/Heating		53/53					
Heating Capacity (Btu/h) ¹	10,000 (2,240/13,350)	Refrigerant type		R-410A					
HSPF2	10.0	Factory refrigerant charge		2 lbs. 6 oz.					
Outdoor Fan Total Air Volume (CFM)	1,295	DIMENSIONS							
Ambient Temperature Operating Range		Unit Dimensions (in)	Height	21-7/8					
Cooling	-13°F - 122°F		Width	32-7/8					
Heating	-13°F - 86°F		Depth	12-3/8					
ELECTRICAL DATA		Shipping Weight (lb)		69					
Power Supply (V/Hz/Φ)	208-230/60/1	Net Weight (lb)		64					
Minimum Circuit Ampacity (A)	13	NOTES							
Maximum Overcurrent Protection (A)	15								
Outdoor Fan Motor RLA (A)	0.4	1. Cooling and Heating Capacity data is rated at the following							
Compressor RLA (A)	6.4	conditions: Cooling: 80°FDB / 67°FWB Indoor, 95°FDB Outdoor							
No. of Compressors	1	Heating: 70°FDB Indoor, 47°FDB / 43°FWB Outdoor							

OUTDOOR DIMENSIONAL DRAWINGS - INCHES (MM)



TOP VIEW





0.55

NOTE – Due to Lennox' ongoing commitment to quality, Specifications, Ratings, and Dimensions are subject to change without notice and without incurring liability. Improper installation, adjustment, alteration, service or maintenance can cause property damage or personal injury. Installation and service must be performed by a qualified installer and servicing agency.

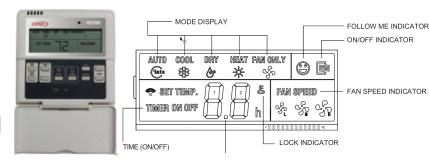


SUBMITTAL DATA - **DUCTED**MPC009S4S-1P - MMDB009S4-2P SINGLE ZONE MINI-SPLIT HEAT PUMP

INDOOR SPECIFICATIONS		
PERFORMANCE		
Airflow (CFM)	High	353
	Medium	282
	Low	176
External Static Pressure (in. w.g.)		0 - 0.16
Sound Pressure (dBA)	High	33.5
	Medium	28.5
	Low	27
ELECTRICAL DATA		
Power Supply (V/Hz/Φ)		Supplied by ODU
Rated load amps (RLA)		1.27
Power Output (W)		55
DIMENSIONS		
Unit Dimensions (in)	Height	7-7/8
	Width	30-3/4
	Depth	19-7/8
Unit Net/Shipping Weight (lb)		38/49
PIPING		
Liquid/Gas O.D. Flare (in.)		1/4 , 3/8
Drain Connection O.D. (in.)		1

WIRED REMOTE CONTROLLER SPE M0STAT61Q-1	CIFICATIONS
Input Voltage (V)	5Vdc
Communication Cabling	Factory 4-wire harness
Operating Temperature Range	23°F to 110°F
Operating Humidity Range (RH)	40% ~ 90%
Setpoint Range	62°F ~ 86°F

DISPLAY



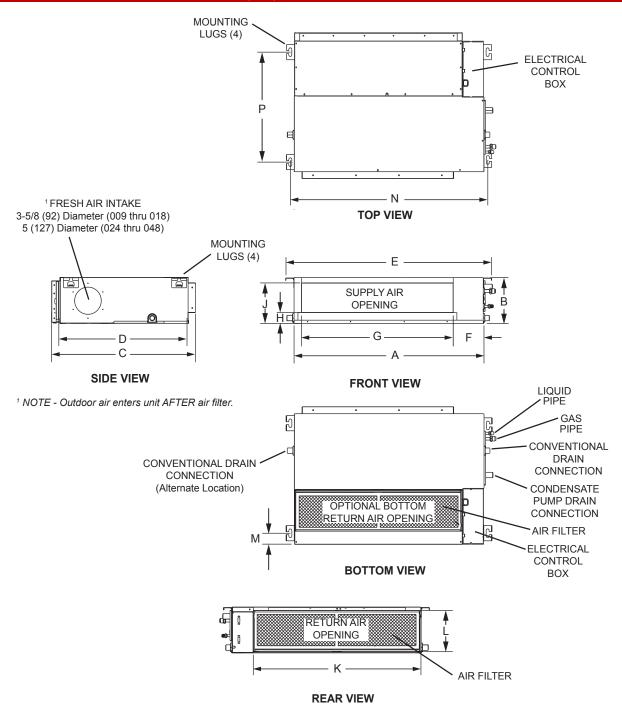
INDOOR DIMENSIONAL DRAWINGS - INCHES (MM)

Please See Page I



SUBMITTAL DATA – **DUCTED**MPC009S4S-1P – MMDB009S4-2P SINGLE ZONE MINI-SPLIT HEAT PUMP

INDOOR DIMENSIONAL DRAWINGS - INCHES (MM)



Size	Α			ВС		;	D		E		F		G		Н	
	in.	mm	in.	mm	in.	mm	in.	mm	in.	mm	in.	mm	in.	mm	in.	mm
009 thru 012	27-5/8	702	7-7/8	200	19-7/8	505	17-3/4	451	30-3/4	781	5-3/8	137	21-1/8	537	1-1/8	29
	J			K			L		M			N		Р		
	in. mm		m	in.	mm	in	in. m		in. m		1	in.	mm	in		mm
	6	15	52 2	23-5/8	600	7-3	/8	187	2	51	2	9-1/8	740	14-1	1/8	359