

SUBMITTAL DATA - INDOOR UNIT VHIB048H4-3P

VRF Heat Pump & Heat Recovery

Job:	Engineer:
Location:	Architect:
Schedule No.:	Location:
System Designation:	Date:
	For: Reference Approval Review Construction

High-Static Concealed Ducted Indoor Unit

FEATURES

· Pre Heat Function

SPECIFICATIONS PERFORMANCE Cooling Capacity¹ (Btu/h) Heating Capacity¹ (Btu/h)

ELECTRICAL DATA

Cooling Power Input² (W)

Cooling Rated Current (A)

Heating Power Input² (W)

Heating Rated Current (A)

Indoor Fan Motor Input (W)

Liquid Pipe Connection (in) (I.D)

Gas Pipe Connection (in) (I.D.)

Drain Connection (in) (O.D.)

DIMENSIONS

Net Weight (lb)

Shipping Weight (lb)

Unit Dimensions (in)

External Static Pressure (in. w.g.)

Power Supply (Volts/Hertz/Phase)

Minimum Circuit Ampacity (MCA) (A)

Maximum Overcurrent Protection (MOP) (A)

- Electronic Expansion Valve
- · LED Display
- · Four Built-In Dry Contact Relays

- Auto Addressing
- · Factory Secondary Drain Pan

Low/Medium/High

Low/Medium/High

Width

Height Depth

· Sectional Filter

Auto Restart

WARRANTY

Airflow (CFM)

Sound (dBA)

- Brazed Connections
- Refrigerant R-410A

48,000 54,000

1041/1200/1429

0.2~0.8

49.5/53.1/56.4

208-230/60/1

7.6

15

247

2

224

2

220

51-1/4 16-1/2

29-1/8

3/8

5/8

1

166

257

10-year limited warranty.*See warranty for details.



V0STAT54P-3
V0STAT54P-3
V0STAT51P-3
V0STAT52P-1
V0SNSR78P-3
V0SNSR00P-1
V0CTRL92P-3
V0CTRL88P-1

NOTES

Cooling and Heating capacity data is rated at the following 1. conditions: Cooling: 80°FDB / 67°FWB Indoor, 95°FDB

Outdoor Heating: 70°FDB Indoor, 47°FDB / 43°FWB Outdoor.

- Power Input values are rated at high fan speed. 2.
- Complies with AHRI 1230-2014 testing standards 3.

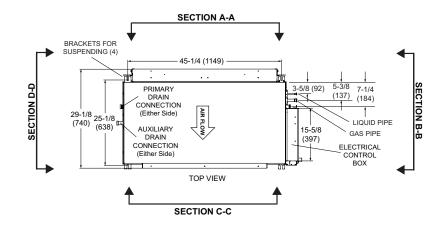


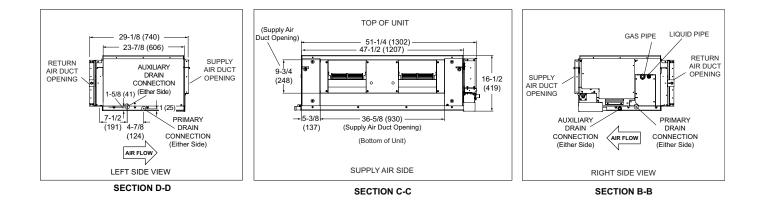
NOTE - Due to Lennox' ongoing commitment to quality, Specifications, Ratings and Dimensions subject to change without notice and without incurring liability. Improper installation, adjustment, alteration, service or maintenance can cause property damage or personal injury. 495728 (202009) Installation and service must be performed by a qualified installer and servicing agency.

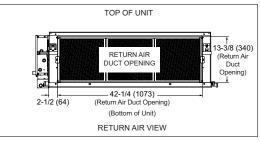


DIMENSIONAL DRAWINGS - INCHES (MM)

VHIB048H4







SECTION A-A

 NOTE - Due to Lennox' ongoing commitment to quality, Specifications, Ratings and Dimensions subject to change without notice and without incurring liability.

 Improper installation, adjustment, alteration, service or maintenance can cause property damage or personal injury.

 Installation and service must be performed by a qualified installer and servicing agency.
 495728 (202009)
 ©2020 Lennox Industries Inc.