

SUBMITTAL DATA - OUTDOOR UNIT VRB432H4M-3G

VRB168H4M-3G + VRB144H4M-3G+ VRB120H4M-3G

VRF Heat Recovery

Construction

Job:	Engineer:	
Location:	Architect:	
Schedule No.:	Location:	
System Designation:	Date:	

For:

Heat Recovery Outdoor Unit

FEATURES

- · Split coil heat exchanger
- · Dual hinged electrical boxes for ease of maintenance
- · High-efficiency vapor injection inverter compressors

· Intelligent Duty Cycle operation

· Night Silent operation

· Hinged service doors · Built-in service console

Reference

· Built-in base pan heater

Approval

Review

· Low Ambient Cooling

WARRANTY

- · Compressor 10-year limited warranty
- · All other components 10-year limited warranty *See warranty for details

SPECIFICATIONS

PERFORMANCE		
Cooling Capacity ¹ (Btu/h)	Nominal	432,000
······································	Rated ²	416000
EER	Ducted	9.5
	Non-Ducted	9.5
IEER	Ducted	17.7
	Non-Ducted	17.9
Simultaneous Heating and	Ducted	22.2
Cooling Efficiency (SCHE)	Non-Ducted	22.5
Heating Capacity ¹ (Btu/h)		460,000
COP47	Ducted	3.28
	Non-Ducted	3.2
COP17	Ducted	2.23
	Non-Ducted	2.11

The second secon	The second second	The second second

ELECTRICAL DATA	
Power Supply (Volts/Phase/Hertz)	460/3/60
Minimum Circuit Ampacity (A)	39 + 37.4 + 29.5
Maximum Overcurrent Protection (A)	(2) 40 + 30
Compressor RLA (A)	15.5/15 + 15/14 + 21
Number of Compressors	(2) 2 + 1
Outdoor Fan Power Input (W)	(2) 1200/1200 + 820/930
Outdoor Fan FLA (A)	(2) 2.2/2.4 + 1.5/1.7
GENERAL DATA	
Connection Ratio	50% to 130%
Maximum Number of Indoor Units	64
Refrigerant Type	R-410A
Factory Refrigerant Charge (each unit)	23.8 lbs.

NOTES

- Cooling and Heating capacity data is rated at the following 1. conditions: Cooling: 80°FDB / 67°FWB Indoor, 95°FDB Outdoor Heating: 70°FDB Indoor, 47°FDB / 43°FWB Outdoor.
- Complies with AHRI 1230-2014 testing standards
- 2. Operating Voltage Range 410V to 525V 3
- 4. To achieve cooling lower than 5°F a Low ambient hood must be
- installed. This is purchased as an accessory. A local 115V power outlet is available as an accessory to provide 5.
 - local power for maintenance.

NOTE - Due to Lennox' ongoing commitment to quality, Specifications, Ratings and Dimensions subject to change without notice and without incurring liability. Improper installation, adjustment, alteration, service or maintenance can cause property damage or personal injury. Installation and service must be performed by a qualified installer and servicing agency. 495779 (202402)

©2024 Lennox Industries Inc.

DIMENSIONS		VRB168	VRB144	VRB120					
Unit	Height	72	72	64-3/8					
Dimensions (in)	Width	68-1/2	68-1/2	52-3/4					
	Depth	32-5/8	32-5/8	31-1/2					
Main System Piping	(in)								
Liquid Pipe Connection	on	3/4	3/4	5/8					
High Pressure Gas P	ipe	1-3/8	1-3/8	1-1/8					
Low Pressure Gas Pi	1-3/8	1-3/8	1-1/8						
Balancing Pipework between Modules (in)									
Gas Balance Pipe Co	onnection	3/4	3/4	3/4					
Oil Balance Pipe Cor	1/4	1/4	1/4						
Unit Net Weight (lb)		1118	1118	794					





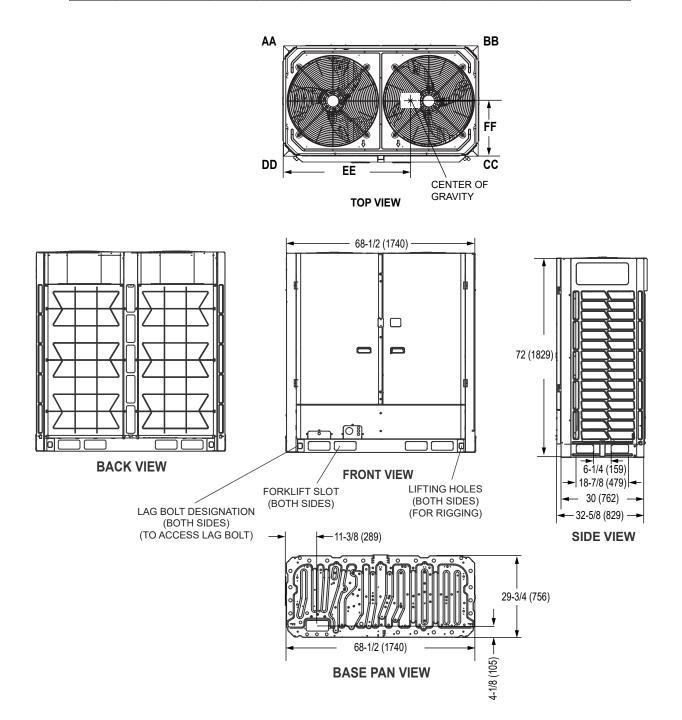
SUBMITTAL DATA - OUTDOOR UNIT VRB432H4M-3G VRB168H4M-3G + VRB144H4M-3G+ VRB120H4M-3G

VRF Heat Recovery

DIMENSIONAL DRAWINGS - INCHES (MM)

VRB168 & VRB144

CORNER WEIGHTS								CENTER OF GRAVITY			
AA BB CC DD				D	EE FF			F			
lbs.	kg	lbs.	kg	lbs.	kg	lbs.	kg	in.	mm	in.	mm
172	78	264	120	330	150	321	146	37-3/4	953	12	305



 NOTE - Due to Lennox' ongoing commitment to quality, Specifications, Ratings and Dimensions subject to change without notice and without incurring liability.

 Improper installation, adjustment, alteration, service or maintenance can cause property damage or personal injury.

 Installation and service must be performed by a qualified installer and servicing agency.
 495779 (202402)
 ©2024 Lennox Incurrent



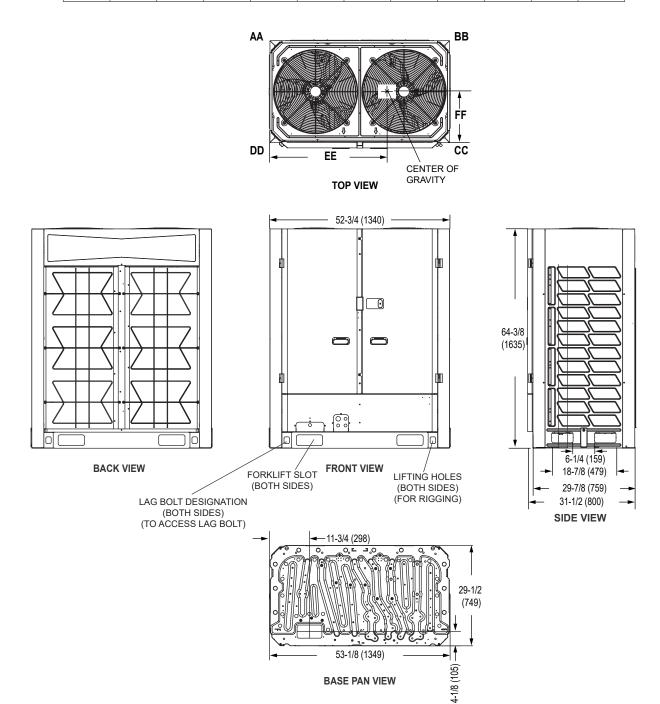
SUBMITTAL DATA - OUTDOOR UNIT VRB432H4M-3G VRB168H4M-3G + VRB144H4M-3G+ VRB120H4M-3G

VRF Heat Recovery

DIMENSIONAL DRAWINGS - INCHES (MM)

VRB120

CORNER WEIGHTS								CENTER OF GRAVITY			
A	AA BB CC DD			AA BB		D	E	E	F	F	
lbs.	kg	lbs.	kg	lbs.	kg	lbs.	kg	in.	mm	in.	mm
121	55	203	92	211	96	251	114	27-3/4	705	12-1/4	311



NOTE - Due to Lennox' ongoing commitment to quality, Specifications, Ratings and Dimensions subject to change without notice and without incurring liability. Improper installation, adjustment, alteration, service or maintenance can cause property damage or personal injury. Installation and service must be performed by a qualified installer and servicing agency. 495779 (202402)

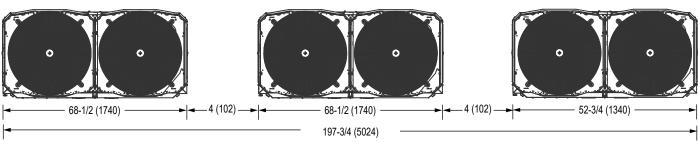


SUBMITTAL DATA - OUTDOOR UNIT VRB432H4M-3G VRB168H4M-3G + VRB144H4M-3G+ VRB120H4M-3G

VRF Heat Recovery

MULTI-MODULE INFORMATION

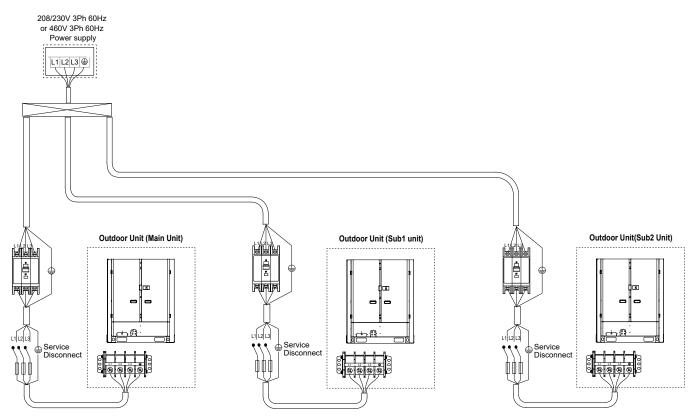
Multi-Module Dimensions



NOTE - All the outdoor units manifolded together should be installed at the same elevation.

TOP VIEW

Multi-Module Power



See page 1 for electrical data.

Total system MCA is calcuated by adding the MCA value of each module together to get the total system MCA.

Total system MOP is calcuated by adding the MOP value of each module together to get the total system MCA.

NOTE - Due to Lennox' ongoing commitment to quality, Specifications, Ratings and Dimensions subject to change without notice and without incurring liability.

Improper installation, adjustment, alteration, service or maintenance can cause property damage or personal injury. Installation and service must be performed by a qualified installer and servicing agency. 495779 (202402)