

Job:	
Location:	
Schedule No.:	
System Designation:	

### FEATURES

### Outdoor Unit: MLA012S4S-1P

# SUBMITTAL DATA - DUCTED MLA012S4S-1P - MMDB012S4-2P

### SINGLE ZONE MINI-SPLIT HEAT PUMP

#### Engineer:

Architect:

Date:

**For:** □ Reference □ Approval □ Review □ Construction

#### Indoor Unit: MMDB012S4-2P



- Low Ambient Heating/Cooling
- DC =nverter 7 ontrol
- Compressor Overcurrent Protection

- Base Dan < eater</li>
- Defrost 7 ontrol



- Pre Heat Function
- Auto Restart
- Built-In Condensate Pump
- Three Selectable Fan Speeds
- Flare Connections
- LED Readout Panel
- Wired Remote Controller Included

#### PIPING

Line Set and Elevation Guidelines	
Maximum Line Set Length ft. (m)	82 ft. (25 m)
Maximum Elevation - Outdoor Unit Below/Above Indoor Unit ft. (m)	33 ft. (10m)
Liquid Line Set Diameter (in.)	1/4
Gas Line Set Diameter (in.)	1/2
Pre-Charged (ft.)	25
Additional Charge of Refrigerant (oz/ft.)	0.16

### **PRODUCT WARRANTY**

Compressor – Twelve year limited warranty\* All other covered components - Twelve year limited warranty\* \*Product registration required





### **OPTIONAL ACCESSORIES**

Hail Guards (M9GARD14Q-1) Programmable Controller (M0STAT64Q-1)



NOTE – Due to Lennox' ongoing commitment to quality, Specifications, Ratings, and Dimensions are subject to change without notice and without incurring liability. Improper installation, adjustment, alteration, service or maintenance can cause property damage or personal injury. Installation and service must be performed by a qualified installer and servicing agency.



# SUBMITTAL DATA – **DUCTED** MLA012S4S-1P – M**MDB**012S4-2P

### SINGLE ZONE MINI-SPLIT HEAT PUMP

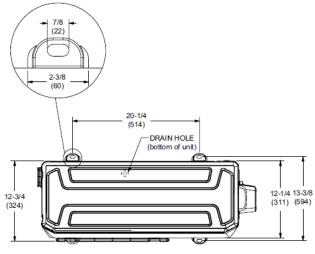
OUTDOOR SPECIFICATIONS	
PERFORMANCE	
Cooling Capacity (Btu/h) <sup>1</sup>	12,000
EER	12.5
SEER	20.5
Heating Capacity (Btu/h) <sup>1</sup>	12,000
HSPF	11
Outdoor Fan Total Air Volume (CFM)	1,180
Ambient Temperature Operating Range	
Cooling	-22°F - 122°F
Heating	-22°F - 86°F
ELECTRICAL DATA	
Power Supply (V/Hz/Φ)	208-230/60/1
Minimum Circuit Ampacity (A)	9
Maximum Overcurrent Protection (A)	15
Outdoor Fan Motor RLA (A)	0.38
Compressor RLA (A)	5.65
No. of Compressors	1

GENERAL DATA		
Connection Ratio (%)		100%
Max. # of Indoor Units		1 unit
Sound Data (dBA) - Cooling/Heating		52/57
Refrigerant type		R-410A
Factory refrigerant charge		3 lbs. 3 oz.
DIMENSIONS		
Unit Dimensions (in)	Height	21-3/4
	Width	34-1/4
	Depth	14-5/8
Shipping Weight (lb)		94
Net Weight (lb)		88
NOTES		

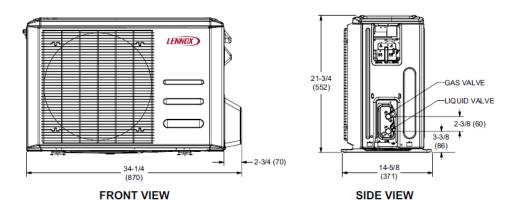
1. Cooling and Heating Capacity data is rated at the following conditions:

Cooling: 80°FDB / 67°FWB Indoor, 95°FDB Outdoor Heating: 70°FDB Indoor, 47°FDB / 43°FWB Outdoor

### OUTDOOR DIMENSIONAL DRAWINGS - INCHES (MM)



TOP VIEW



NOTE – Due to Lennox' ongoing commitment to quality, Specifications, Ratings, and Dimensions are subject to change without notice and without incurring liability. Improper installation, adjustment, alteration, service or maintenance can cause property damage or personal injury. Installation and service must be performed by a qualified installer and servicing agency.



## SUBMITTAL DATA – DUCTED MLA012S4S-1P – MMDB012S4-2P SINGLE ZONE MINI-SPLIT HEAT PUMP

### INDOOR SPECIFICATIONS

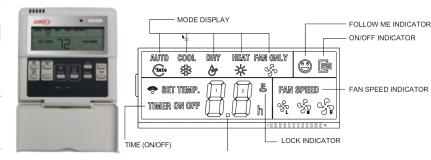
PERFORMANCE		
Airflow (CFM)	High	340
	Medium	270
	Low	165
External Static Pressure (in.	w.g.)	0 - 0.16
Sound Pressure (dBA)	High	38
	Medium	33.5
	Low	26

ELECTRICAL DATA		
Power Supply (V/Hz/Φ)		Supplied by ODU
Rated load amps (RLA)		1.11
Power Output (W)		55
DIMENSIONS		
Unit Dimensions (in)	Height	7-7/8
	Width	30-3/4
	Depth	19-7/8
Unit Net/Shipping Weight (lb)		38/49
PIPING		
Liquid/Gas O.D. Flare (in.)		1/4,1/2
Drain Connection O.D. (in.)		1

### WIRED REMOTE CONTROLLER SPECIFICATIONS

M0STAT61Q-1	
Input Voltage (V)	5Vdc
Communication Cabling	Factory 4-wire harness
Operating Temperature Range	23°F to 110°F
Operating Humidity Range (RH)	40% ~ 90%
Setpoint Range	62°F ~ 86°F

### DISPLAY



INDOOR DIMENSIONAL DRAWINGS - INCHES (MM)

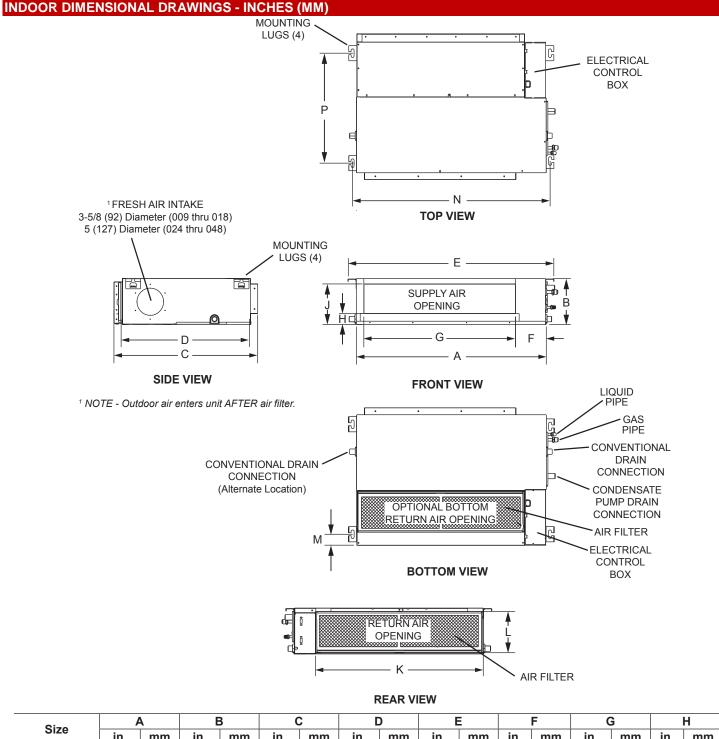
Please See Page I

SUBMITTAL DATA – **DUCTED** 

## MLA012S4S-1P - MMDB012S4-2P

SINGLE ZONE MINI-SPLIT HEAT PUMP





		in.	mm	in.	mm	in.	mm	in.	mm	in.	mm	in.	mm	in.	mm	in.	mm
-	009 thru 012	27-5/8	702	7-7/8	200	19-7/8	505	17-3/4	451	30-3/4	781	5-3/8	137	21-1/8	537	1-1/8	29
_	Size	J			K L			M			N		Р				
	Size	in.	m	m	in.	mm	in	. r	nm	in.	mm	1	in.	mm	in		mm
	009 thru 012	6	15	52	23-5/8	600	7-3	/8 1	87	2	51	2	9-1/8	740	14-1	/8	359

NOTE – Due to Lennox' ongoing commitment to quality, Specifications, Ratings, and Dimensions are subject to change without notice and without incurring liability. Improper installation, adjustment, alteration, service or maintenance can cause property damage or personal injury. Installation and service must be performed by a qualified installer and servicing agency.