

SUBMITTAL DATA - CEILING/FLOOR MLA024S4S-1P - MCFA024S4-2P

SINGLE ZONE MINI-SPLIT HEAT PUMP

Job:	Engineer:
eation: Architect:	
Schedule No.: Date:	
System Designation:	For: ☐ Reference ☐ Approval ☐ Review ☐ Construction

FEATURES

Outdoor Unit: MLA024S4S-1P



- Low Ambient Heating/Cooling
- DC ≠nverter 7 ontrol
- Compressor Overcurrent Protection
- Base Dan < eater
- Defrost 7 ontrol

Indoor Unit: MCFA024S4-2P



- Pre Heat Function
- Auto Restart
- Three Selectable Fan Speeds
- Flare Connections
- LED Readout/Infrared Receiver Panel
- Wireless Remote Included

PIPING	
Line Set and Elevation Guidelines	
Maximum Line Set Length ft. (m)	164 ft. (50 m)
Maximum Elevation - Outdoor Unit Below/Above Indoor Unit ft. (m)	82 ft. (25m)
Liquid Line Set Diameter (in.)	3/8
Gas Line Set Diameter (in.)	5/8
Pre-Charged (ft.)	25 ft.
Additional Charge of Refrigerant (oz/ft.)	0.32

PRODUCT WARRANTY

Compressor – Twelve year limited warranty* All other covered components - Twelve year limited warranty*

*Product registration required

OPTIONAL ACCESSORIES

Non-Programmable Controller (M0STAT61Q-1) Programmable Controller (M0STAT64Q-1)

Hail Guards (M9GARD17Q-1)







NOTE – Due to Lennox' ongoing commitment to quality, Specifications, Ratings, and Dimensions are subject to change without notice and without incurring liability. Improper installation, adjustment, alteration, service or maintenance can cause property damage or personal injury. Installation and service must be performed by a qualified installer and servicing agency.

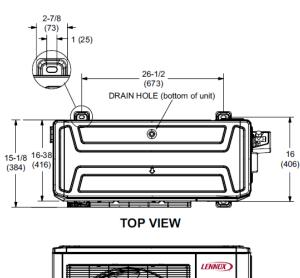


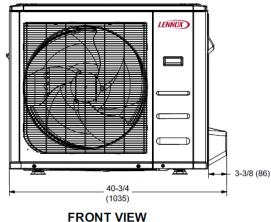
SUBMITTAL DATA - CEILING/FLOOR MLA024S4S-1P - MCFA024S4-2P

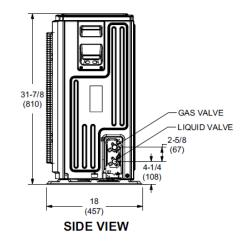
SINGLE ZONE MINI-SPLIT HEAT PUMP

OUTDOOR SPECIFICATIONS				
PERFORMANCE		GENERAL DATA		
Cooling Capacity (Btu/h) ¹	24,000	Connection Ratio (%)		100%
EER	11.5	Max. # of Indoor Units		1 unit
SEER	19	Sound Data (dBA) - Cooling/Heating		57/60
Heating Capacity (Btu/h) ¹	24,000	Refrigerant type		R-410A
HSPF	11	Factory refrigerant charge		5 lbs. 7 oz.
Outdoor Fan Total Air Volume (CFM)	2,355	DIMENSIONS		
Ambient Temperature Operating Range		Unit Dimensions (in)	Height	31-7/8
Cooling	-22°F - 122°F	Width		40-3/4
Heating	-22°F - 86°F		Depth	18
ELECTRICAL DATA		Shipping Weight (lb)		149
Power Supply (V/Hz/Φ)	208-230/60/1	Net Weight (lb)		136
Minimum Circuit Ampacity (A)	20	NOTES		
Maximum Overcurrent Protection (A)	30	Cooling and Heating Capacity data is rated at the following conditions:		
Outdoor Fan Motor RLA (A)	0.5			ollowing
Compressor RLA (A)	14			
No. of Compressors	1			

OUTDOOR DIMENSIONAL DRAWINGS - INCHES (MM)







NOTE – Due to Lennox' ongoing commitment to quality, Specifications, Ratings, and Dimensions are subject to change without notice and without incurring liability. Improper installation, adjustment, alteration, service or maintenance can cause property damage or personal injury. Installation and service must be performed by a qualified installer and servicing agency.



SUBMITTAL DATA - CEILING/FLOOR MLA024S4S-1P - MCFA024S4-2P SINGLE ZONE MINI-SPLIT HEAT PUMP

INDOOR OPENIEIOATIONO		
INDOOR SPECIFICATIONS		
PERFORMANCE		
Airflow (CFM)	High	760
	Medium	710
	Low	600
External Static Pressure (in. w.g.)		
Sound Pressure (dBA)	High	53
	Medium	48
	Low	42
ELECTRICAL DATA		
Power Supply (V/Hz/Φ)		Supplied by ODU
Rated load amps (RLA)		2
Power Output (W)		55
DIMENSIONS		
Unit Dimensions (in)	Height	31-7/8
	Width	40-3/4
	Depth	18
Unit Net/Shipping Weight (lb)		59/70
PIPING		
Liquid/Gas O.D. Flare (in.)		3/8, 5/8
Drain Connection O.D. (in.)		1

WIRELESS REMOTE CONTROLLER SPECIFICATIONS				
M0STAT60Q-1				
Power Supply	2 AAA Batteries (Included)			
Setpoint Range	62°F - 86°F			
Operating Temperature Range	23°F - 140°F			
Operating Humidity Range (RH)	40% to 90%			
Effective Receiving Range	26 ft.			

DISPLAY Timer OFF Remote controller on Timer ON Transmitting display Battery charge status OFF \odot AUTO O SET TEMP. Night mode COOL₩ Follow me Operation mode FAN AUTO ((((((() Fan speed Setpoint or Room temperature

INDOOR DIMENSIONAL DRAWINGS - INCHES (MM)

