

SUBMITTAL DATA - **DUCTED**MLB024S4S-1P - MMDB024S4-2P

SINGLE ZONE MINI-SPLIT HEAT PUMP

Job:	Engineer:						
_ocation:	Architect:						
Schedule No.:	Date:						
System Designation:	For: ☐ Reference ☐ Approval ☐ Review ☐ Construction						

FEATURES

Outdoor Unit: MLB024S4S-1P



- Low Ambient Heating/Cooling
- DC ≠nverter 7 ontrol
- Compressor Overcurrent Protection
- Base Dan < eater
- Defrost 7 ontrol

Indoor Unit: MMDB024S4-2P



- Pre Heat Function
- Auto Restart
- Built-In Condensate Pump
- Three Selectable Fan Speeds
- Flare Connections
- LED Readout Panel

OPTIONAL ACCESSORIES

Hail Guard Set (M9GARD22Q-1/24M84)

Programmable Controller (M0STAT64Q-2)

Wired Remote Controller Included

PIPING	
Line Set and Elevation Guidelines	
Maximum Line Set Length ft. (m)	164 ft. (50 m)
Maximum Elevation - Outdoor Unit Below/Above Indoor Unit ft. (m)	82 ft. (25 m)
Liquid Line Set Diameter (in.)	3/8
Gas Line Set Diameter (in.)	5/8
Pre-Charged (ft.)	25
Additional Charge of Refrigerant (oz/ft.)	0.32

PRODUCT WARRANTY

Compressor – Twelve year limited warranty*
All other covered components - Twelve year limited warranty*
*Product registration required









NOTE – Due to Lennox' ongoing commitment to quality, Specifications, Ratings, and Dimensions are subject to change without notice and without incurring liability. Improper installation, adjustment, alteration, service or maintenance can cause property damage or personal injury. Installation and service must be performed by a qualified installer and servicing agency.



SUBMITTAL DATA - DUCTED MLB024S4S-1P - MMDB024S4-2P

SINGLE ZONE MINI-SPLIT HEAT PUMP

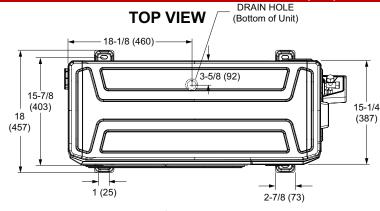
OUTDOOR SPECIFICATIONS					
PERFORMANCE					
Cooling Capacity (Min/Max) (Btu/h) ¹	24,000 (6,5€0/27,800)				
EER2	12.0				
SEER2	19.2				
Heating Capacity (Min/Max) (Btu/h) ¹	24,600 (12,2€0/32,200)				
HSPF2	10.5				
Outdoor Fan Total Air Volume (CFM)	2,355				
Ambient Temperature Operating Range	e				
Cooling	-22°F - 122°F				
Heating	-22°F - 86°F				
ELECTRICAL DATA					
Power Supply (V/Hz/Φ)	208-230/60/1				
Minimum Circuit Ampacity (A)	25				
Maximum Overcurrent Protection (A)	35				
Outdoor Fan Motor RLA (A)	0.5				
No. of Compressors	1				

GENERAL DATA					
Connection Ratio (%)		100%			
Max. # of Indoor Units		1 unit			
Sound Data (dBA) - Cooling/Heating		62/62			
Refrigerant type		R-410A			
Factory refrigerant charge	5 I	5 lbs. 12 oz.			
DIMENSIONS					
Unit Dimensions (in)	Height	31-7/8			
	Width	40-1/2			
	Depth	15-1/4			
Shipping Weight (lb)		145			
Net Weight (lb)		135			
NOTES					

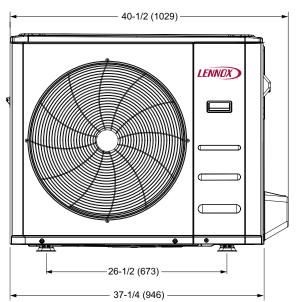
1. Cooling and Heating Capacity data is rated at the following conditions:

Cooling: 80°FDB / 67°FWB Indoor, 95°FDB Outdoor Heating: 70°FDB Indoor, 47°FDB / 43°FWB Outdoor

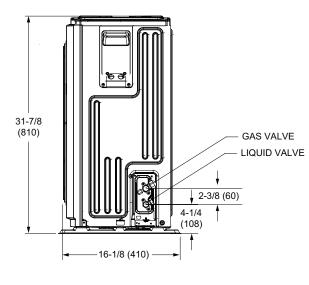
OUTDOOR DIMENSIONAL DRAWINGS - INCHES (MM)



FRONT VIEW



SIDE VIEW



NOTE - Due to Lennox' ongoing commitment to quality, Specifications, Ratings, and Dimensions are subject to change without notice and without incurring liability. Improper installation, adjustment, alteration, service or maintenance can cause property damage or personal iniury. Installation and service must be performed by a qualified installer and servicing agency.

495954 (202305) ©2023 Lennox Industries, Inc.

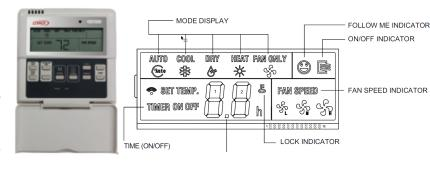


SUBMITTAL DATA – **DUCTED**MLB024S4S-1P – MMDB024S4-2P SINGLE ZONE MINI-SPLIT HEAT PUMP

INDOOR SPECIFICATIONS		
PERFORMANCE		
Airflow (CFM)	High	775
	Medium	693
	Low	435
External Static Pressure (in. w.g.)		0 - 0.64
Sound Pressure (dBA)	High	44
	Medium	41
	Low	37
ELECTRICAL DATA		
Power Supply (V/Hz/Φ)		Supplied by ODU
Rated load amps (RLA)		1.7
Power Output (W)		160
DIMENSIONS		
Unit Dimensions (in)	Height	7-7/8
	Width	30-3/4
	Depth	19-7/8
Unit Net/Shipping Weight (lb)		87/103
PIPING		
Liquid/Gas O.D. Flare (in.)		3/8, 5/8
Drain Connection O.D. (in.)		1

WIRED REMOTE CONTROLLER SPE M0STAT61Q-1	CIFICATIONS
Input Voltage (V)	5Vdc
Communication Cabling	Factory 4-wire harness
Operating Temperature Range	23°F to 110°F
Operating Humidity Range (RH)	40% ~ 90%
Setpoint Range	62°F ~ 86°F

DISPLAY



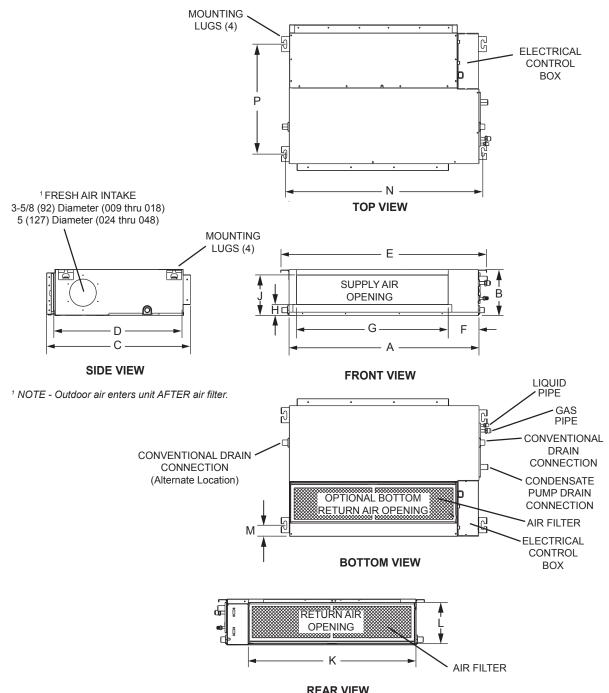
INDOOR DIMENSIONAL DRAWINGS - INCHES (MM)

Please See Page I



SUBMITTAL DATA - DUCTED MLB024S4S-1P - MMDB024S4-2P SINGLE ZONE MINI-SPLIT HEAT PUMP

INDOOR DIMENSIONAL DRAWINGS - INCHES (MM)



REAR VIEW

Size	Α			ВС		D		E			F		G		Н	
	in.	mm	in.	mm	in.	mm	in.	mm	in.	mm	in.	mm	in.	mm	in.	mm
024	43-1/4	1099	9-3/4	248	30-1/2	775	27-1/2	699	46-1/2	1181	5-1/2	140	36-1/2	927	2	51
	J		J K			L		M			N		Р			
	in. mm		m	in. mm		in	in. mm		in. mm		n	in.		in	in. mm	
	6-7/8	17	75	39-3/8	1000	9		229	1/4	6	4	14-7/8	1140	23-1	1/2	597