

SUBMITTAL DATA - DUCTED MPB018S4S-1P - MMDB018S4-2P

SINGLE ZONE MINI-SPLIT HEAT PUMP

Job:	Engineer:							
_ocation:	Architect:							
Schedule No.:	Date:							
System Designation:	For: ☐ Reference ☐ Approval ☐ Review ☐ Construction							

FEATURES

Outdoor Unit: MPB018S4S-1P



- DC ≠nverter 7 ontrol
- **Compressor Overcurrent Protection**
- Base Dan < eater
- **Defrost 7 ontrol**

Indoor Unit: MMDB018S4-2P



- **Auxiliary Heat Function**
- **Auto Restart**
- **Built-In Condensate Pump**
- **Three Selectable Fan Speeds**
- **Flare Connections**
- **LED Readout Panel**
- Wired Remote Controller Included

PIPING	
Line Set and Elevation Guidelines	
Maximum Line Set Length ft. (m)	98 ft. (30 m)
Maximum Elevation - Outdoor Unit Below/Above Indoor Unit ft. (m)	66 ft. (20m)
Liquid Line Set Diameter (in.)	1/4
Gas Line Set Diameter (in.)	1/2
Pre-Charged (ft.)	25
Additional Charge of Refrigerant (oz/ft.)	0.16

PRODUCT WARRANTY

Compressor - Twelve year limited warranty* All other covered components - Twelve year limited warranty*

*Product registration required

OPTIONAL ACCESSORIES

Hail Guards (M9GARD15Q-1)

Programmable Controller (M0STAT64Q-1)









NOTE - Due to Lennox' ongoing commitment to quality, Specifications, Ratings, and Dimensions are subject to change without notice and without incurring liability. Improper installation, adjustment, alteration, service or maintenance can cause property damage or personal injury. Installation and service must be performed by a qualified installer and servicing agency.

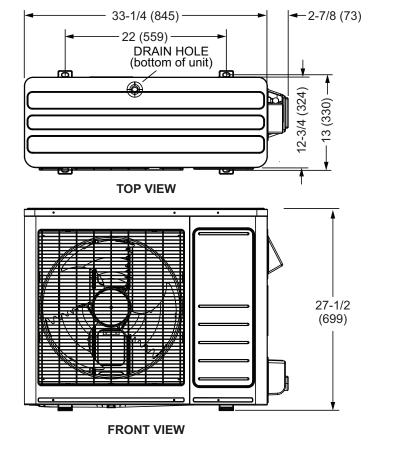


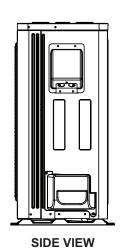
SUBMITTAL DATA - **DUCTED**MPB018S4S-1P - MMDB018S4-2P

SINGLE ZONE MINI-SPLIT HEAT PUMP

OUTDOOR SPECIFICATIONS									
PERFORMANCE		GENERAL DATA							
Cooling Capacity (Btu/h) ¹	18,000	Connection Ratio (%)	100%						
EER	12.5	Max. # of Indoor Units		1 unit					
SEER	19.0	Sound Data (dBA) - Cooling/Heating	a) - Cooling/Heating						
Heating Capacity (Btu/h) ¹	18,000	Refrigerant type		R-410A					
HSPF	10.5	Factory refrigerant charge		4 lbs. 5 oz.					
Outdoor Fan Total Air Volume (CFM)	1,470	DIMENSIONS							
Ambient Temperature Operating Range		Unit Dimensions (in)	Height	27-1/2					
Cooling	-13°F - 122°F		Width	33-1/4					
Heating	-13°F - 86°F		Depth	13					
ELECTRICAL DATA		Shipping Weight (lb)		113					
Power Supply (V/Hz/Φ)	208-230/60/1	Net Weight (lb)		107					
Minimum Circuit Ampacity (A)	15	NOTES							
Maximum Overcurrent Protection (A)	20	4.0 11 11 11 0 11 14							
Outdoor Fan Motor RLA (A)	0.6	Cooling and Heating Capacity data is rated at the following							
Compressor RLA (A)	10.5	conditions: Cooling: 80°FDB / 67°FWB Indoor, 95°FDB Outdoor							
No. of Compressors	1	Heating: 70°FDB Indoor, 47°FDB / 43°FWB Outdoor							

OUTDOOR DIMENSIONAL DRAWINGS - INCHES (MM)





NOTE – Due to Lennox' ongoing commitment to quality, Specifications, Ratings, and Dimensions are subject to change without notice and without incurring liability. Improper installation, adjustment, alteration, service or maintenance can cause property damage or personal injury. Installation and service must be performed by a qualified installer and servicing agency.

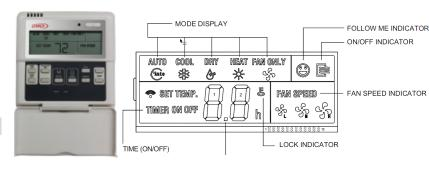


SUBMITTAL DATA - **DUCTED**MPB018S4S-1P - MMDB018S4-2P SINGLE ZONE MINI-SPLIT HEAT PUMP

INDOOR SPECIFICATIONS		
PERFORMANCE		
Airflow (CFM)	High	505
	Medium	430
	Low	350
External Static Pressure (in. w.g.)		0 - 0.40
Sound Pressure (dBA)	High	39
	Medium	37
	Low	35
ELECTRICAL DATA		
Power Supply (V/Hz/Φ)		Supplied by ODU
Rated load amps (RLA)		1.2
Power Output (W)		160
DIMENSIONS		
Unit Dimensions (in)	Height	8-1/4
	Width	37-7/8
	Depth	26-1/2
Unit Net/Shipping Weight (lb)		54/66
PIPING		
Liquid/Gas O.D. Flare (in.)		1/4 , 1/2
Drain Connection O.D. (in.)		1

WIRED REMOTE CONTROLLER SPECIFICATIONS M0STAT61Q-1								
Input Voltage (V)	5Vdc							
Communication Cabling	Factory 4-wire harness							
Operating Temperature Range	23°F to 110°F							
Operating Humidity Range (RH)	40% ~ 90%							
Setpoint Range	62°F ~ 86°F							

DISPLAY



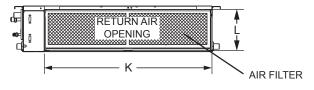
INDOOR DIMENSIONAL DRAWINGS - INCHES (MM)

Please See Page I



SUBMITTAL DATA - **DUCTED**MPB018S4S-1P - MMDB018S4-2P

SINGLE ZONE MINI-SPLIT HEAT PUMP INDOOR DIMENSIONAL DRAWINGS - INCHES (MM) MOUNTING LUGS (4) **ELECTRICAL** CONTROL BOX Ν ¹ FRESH AIR INTAKE **TOP VIEW** 3-5/8 (92) Diameter (009 thru 018) 5 (127) Diameter (024 thru 048) MOUNTING LUGS (4) Ε SUPPLY AIR **OPENING** D С - A SIDE VIEW **FRONT VIEW** LIQUID PIPE ¹ NOTE - Outdoor air enters unit AFTER air filter. GAS PIPE CONVENTIONAL DRAIN CONVENTIONAL DRAIN CONNECTION CONNECTION (Alternate Location) CONDENSATE OPTIONAL BOTTOM PUMP DRAIN CONNECTION AIR FILTER **ELECTRICAL** CONTROL **BOTTOM VIEW** BOX



REAR VIEW

Size	Α			ВС		;	D		E		F		G		Н	
	in.	mm	in.	mm	in.	mm	in.	mm	in.	mm	in.	mm	in.	mm	in.	mm
	34-5/8	879	8-1/4	210	26-1/2	673	23-5/8	600	37-7/8	962	5-1/2	140	27-3/4	705	2	51
018	J		J K		L		M			N		Р				
	in.	mı	m	in.	mm	in	. r	nm	in.	mm	1	in.	mm	in.	.	mm
	5-3/8	13	7 3	30-3/4	781	7-1	/2	191	1-5/8	41	3	6-1/4	921	20)	508