

Job:	
Location:	
Schedule No.:	
System Designation:	

FEATURES

Outdoor Unit: MPC024S4S-1P

SUBMITTAL DATA - CEILING/FLOOR MPC024S4S-1P - MCFA024S4-1P

SINGLE ZONE MINI-SPLIT HEAT PUMP

Engineer:

Architect:

Date:

For: Careforence Approval Review Construction

Indoor Unit: MCFA024S4-1P



- DC =nverter 7 ontrol
- Compressor Overcurrent Protection
- Base Dan < eater
- Defrost 7 ontrol



- Pre-Heat Function
- Auto Restart
- Three Selectable Fan Speeds
- Flare Connections
- LED Readout/Infrared Receiver Panel
- Multi-Refrigerant Outlet
- Wireless Remote Included

PIPING

Line Set and Elevation Guidelines	
Maximum Line Set Length ft. (m)	164 ft. (50 m)
Maximum Elevation - Outdoor Unit Below/Above Indoor Unit ft. (m)	82 ft. (25 m)
Liquid Line Set Diameter (in.)	3/8
Gas Line Set Diameter (in.)	5/8
Pre-Charged (ft.)	25
Additional Charge of Refrigerant (oz/ft.)	0.32

PRODUCT WARRANTY

Compressor – Twelve year limited warranty* All other covered components - Twelve year limited warranty*

*Product registration required





OPTIONAL ACCESSORIES

Non-Programmable Controller (M0STAT61Q-1) Programmable Controller (M0STAT64Q-2) Hail Guard Set (M9GARD22Q-1)





NOTE – Due to Lennox' ongoing commitment to quality, Specifications, Ratings, and Dimensions are subject to change without notice and without incurring liability. Improper installation, adjustment, alteration, service or maintenance can cause property damage or personal injury. Installation and service must be performed by a qualified installer and servicing agency.



SUBMITTAL DATA – CEILING/FLOOR MPC024S4S-1P – MCFA024S4-1P

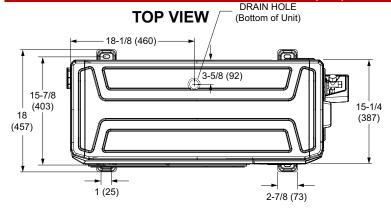
SINGLE ZONE MINI-SPLIT HEAT PUMP

OUTDOOR SPECIFICATIONS	
PERFORMANCE	
Cooling Capacity (Btu/h) ¹	24,000
EER2	12.5
SEER2	21.2
Heating Capacity (Btu/h) ¹	24,000
HSPF2	10.2
Outdoor Fan Total Air Volume (CFM)	2,235
Ambient Temperature Operating Range	
Cooling	-13°F - 122°F
Heating	-13°F - 86°F
ELECTRICAL DATA	
Power Supply (V/Hz/Φ)	208-230/60/1
Minimum Circuit Ampacity (A)	22
Maximum Overcurrent Protection (A)	30
Outdoor Fan Motor RLA (A)	
Compressor RLA (A)	
No. of Compressors	1
OUTDOOR DIMENSIONAL DRAWINGS	S - INCHES (MM)

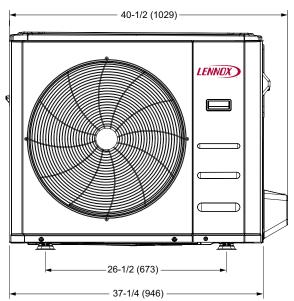
GENERAL DATA		
Connection Ratio (%)		100%
Max. # of Indoor Units		1 unit
Sound Data (dBA) - Cooling/Heating		60/60
Refrigerant type		R-410A
Factory refrigerant charge		5 lbs. 3 oz.
DIMENSIONS		
Unit Dimensions (in)	Height	31-7/8
	Width	37-1/4
	Depth	15-7/8
Shipping Weight (lb)		135
Net Weight (lb)		125
NOTES		

1. Cooling and Heating Capacity data is rated at the following conditions:

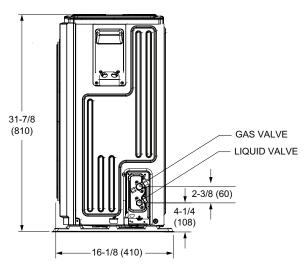
- Cooling: 80°FDB / 67°FWB Indoor, 95°FDB Outdoor
- Heating: 70°FDB Indoor, 47°FDB / 43°FWB Outdoor



FRONT VIEW



SIDE VIEW



NOTE – Due to Lennox' ongoing commitment to quality, Specifications, Ratings, and Dimensions are subject to change without notice and without incurring liability. Improper installation, adjustment, alteration, service or maintenance can cause property damage or personal injury. Installation and service must be performed by a qualified installer and servicing agency.

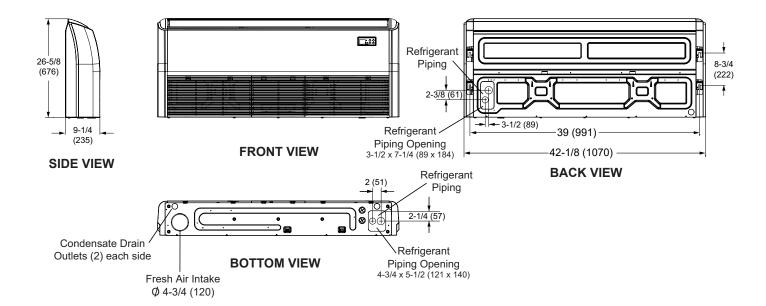


SUBMITTAL DATA - CEILING/FLOOR MPC024S4S-1P - MCFA024S4-1P SINGLE ZONE MINI-SPLIT HEAT PUMP

INDOOR SPECIFICATIONS

PERFORMANCE				
Airflow (CFM)	High	760		
	Medium	710		
	Low	600		
Sound Pressure (dBA)	High	51		
	Medium	47		
	Low	42		
ELECTRICAL DATA				
Power Supply (V/Hz/Φ)		Supplied by ODU		
Rated load amps (RLA)		2.2		
Power Output (W)		90		
INDOOR DIMENSIONAL DRAWINGS - INCHES (MM)				

DIMENSIONS			
Unit Dimensions (in)	Height	9-1/4	
	Width	42 Ё ₽́Ð	
	Depth	26-5/8	
Unit Net/Shipping Weight (lb)		61/73	
PIPING			
Liquid/Gas O.D. Flare (in.)		3/8 , 5/8	
Drain Connection O.D. (in.)		1	



NOTE – Due to Lennox' ongoing commitment to quality, Spectrications, Katings, and Dimensions are subject to Grange without notice and analysis and service and ser NOTE - Due to Lennox' ongoing commitment to quality, Specifications, Ratings, and Dimensions are subject to change without notice and without incurring liability. Improper installation, adjustment,