

SUBMITTAL DATA - OUTDOOR UNIT **VRB264H4M-3G**

VRB144H4M-3G + VRB120H4M-3G **VRF Heat Recovery**

Job:	Engineer:			
Location:	Architect:			
Schedule No.:	Location:			
System Designation:	Date:			
leat Recovery Outdoor Unit	For: Reference	Approval	Review	Construction

FEATURES

- · Split coil heat exchanger
- · Dual hinged electrical boxes for ease of maintenance
- High-efficiency vapor injection inverter compressors - Each Module
- Intelligent Duty Cycle operation
- · Night Silent operation

- · Hinged service doors
- · Built-in service console
- · Built-in base pan heater
- · Low Ambient Cooling

WARRANTY

- · Compressor 10-year limited warranty
- All other components 10-year limited warranty *See warranty for details

SPECIFICATIONS		
PERFORMANCE		
Cooling Capacity ¹ (Btu/h)	Nominal	264,000
3 - 1 , (Rated ²	252000
EER	Ducted	11.1
	Non-Ducted	11.1
IEER	Ducted	19.9
	Non-Ducted	20.1
Simultaneous Heating and	Ducted	28.2
Cooling Efficiency (SCHE)	Non-Ducted	31.2
Heating Capacity¹ (Btu/h)		282,000
COP47	Ducted	3.5
	Non-Ducted	3.61
COP17	Ducted	2.4
	Non-Ducted	2.4

ELECTRICAL DATA	
Power Supply (Volts/Phase/Hertz)	460/3/60
Minimum Circuit Ampacity (A)	37.4 + 29.5
Maximum Overcurrent Protection (A)	40 + 30
Compressor RLA (A)	15/14 + 21
Number of Compressors	2 + 1
Outdoor Fan Power Input (W)	1200/1200 + 820/930
Outdoor Fan FLA (A)	2.2/2.4 + 1.5/1.7

GENERAL DATA	
Connection Ratio	50% to 130%
Maximum Number of Indoor Units	49
Refrigerant Type	R-410A
Factory Refrigerant Charge (each unit)	23.8 lbs.

NOTES

Cooling and Heating capacity data is rated at the following

Cooling: 80°FDB / 67°FWB Indoor, 95°FDB Outdoor Heating: 70°FDB Indoor, 47°FDB / 43°FWB Outdoor

- Complies with AHRI 1230-2014 testing standards
- 3. Operating Voltage Range 410V to 525V
- 4. To achieve cooling lower than 5°F a Low ambient hood must be installed. This is purchased as an accessory.
- 5. A local 115V power outlet is available as an accessory to provide local power for maintenance.





DIMENSIONS		VRB144	VRB120
Unit	Height	72	64-3/8
Dimensions (in)	Width	68-1/2	52-3/4
Diffictisions (iii)	Depth	32-5/8	31-1/2
Main System Piping (in)			
Liquid Pipe Connection		3/4	5/8
High Pressure Gas Pipe		1-3/8	1-1/8
Low Pressure Gas Pipe		1-3/8	1-1/8
Balancing Pipework between	en Module	es (in)	
Gas Balance Pipe Connection	on	3/4	3/4
Oil Balance Pipe Connection	า	1/4	1/4
Unit Net Weight (lb)		1118	794

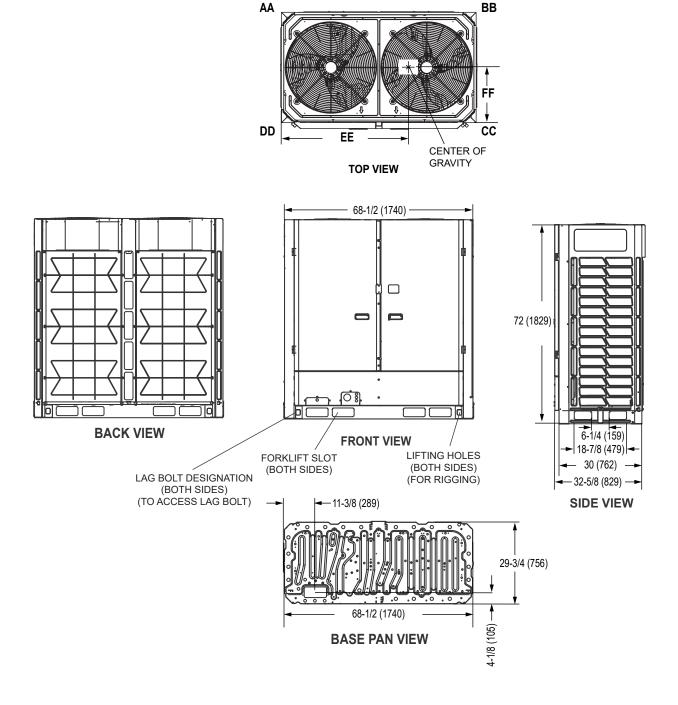


SUBMITTAL DATA - OUTDOOR UNIT VRB264H4M-3G VRB144H4M-3Y + VRB120H4M-3G VRF Heat Recovery

DIMENSIONAL DRAWINGS - INCHES (MM)

VRB144

CORNER WEIGHTS							CENTER OF GRAVITY				
Α	AA BB CC		D	DD		EE		FF			
lbs.	kg	lbs.	kg	lbs.	kg	lbs.	kg	in.	mm	in.	mm
172	78	264	120	330	150	321	146	37-3/4	953	12	305





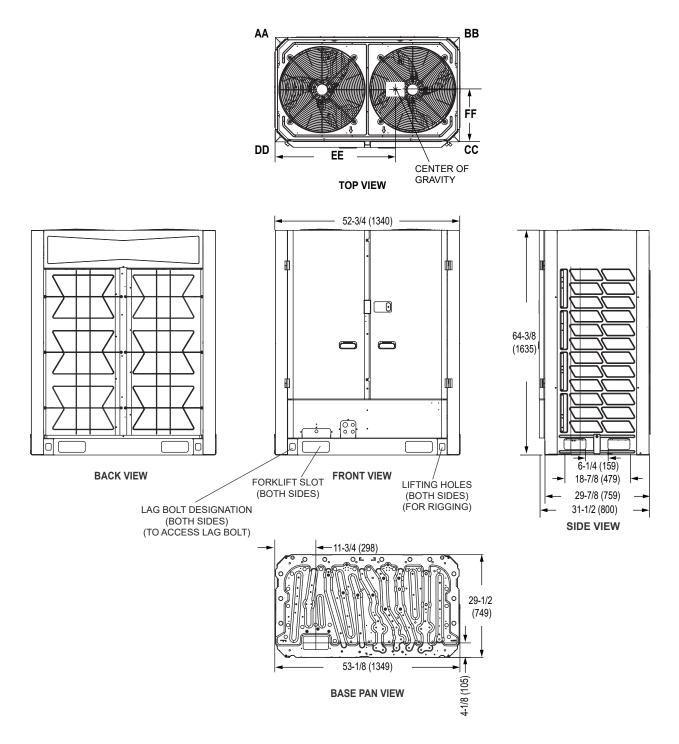
SUBMITTAL DATA - OUTDOOR UNIT VRB264H4M-3G

VRB144H4M-3Y + VRB120H4M-3G VRF Heat Recovery

DIMENSIONAL DRAWINGS - INCHES (MM)

VRB120

CORNER WEIGHTS							CENTER OF GRAVITY				
А	Α	В	BB CC DD		D	EE		FF			
lbs.	kg	lbs.	kg	lbs.	kg	lbs.	kg	in.	mm	in.	mm
121	55	203	92	211	96	251	114	27-3/4	705	12-1/4	311



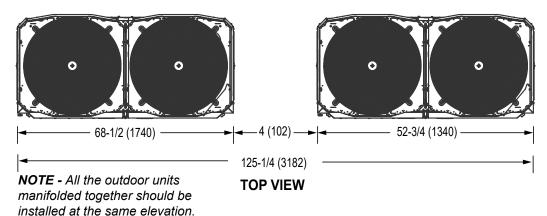


SUBMITTAL DATA - OUTDOOR UNIT VRB264H4M-3G VRB144H4M-3Y + VRB120H4M-3G

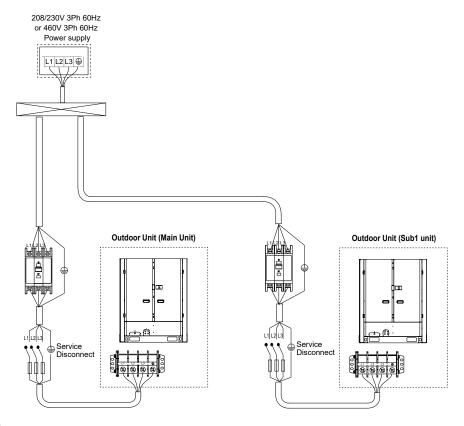
VRF Heat Recovery

MULTI-MODULE INFORMATION

Multi-Module Dimensions



Multi-Module Power



See page 1 for electrical data.

Total system MCA is calcuated by adding the MCA value of each module together to get the total system MCA.

Total system MOP is calcuated by adding the MOP value of each module together to get the total system MCA.



