

SINGLE ZONE MINI-SPLIT HEAT PUMP

Job:	
Location:	
Schedule No.:	
System Designation:	

FEATURES

Outdoor Unit: MLB024S4S-1P



- Low Ambient Heating/Cooling
- DC =nverter 7 ontrol
- Compressor Overcurrent Protection
- Base Dan < eater
- Defrost 7 ontrol

Engineer:

Architect:

Date:

For: □ Reference □ Approval □ Review □ Construction

Indoor Unit: MMA024SM4-1P



- Constant torque blower motor
- Multi-position cabinet (upflow, downflow, horizontal)
- Completely insulated with foil faced fiberglass
 insulation
- Low leakage (less than 2%) cabinet

PIPING

Line Set and Elevation Guidelines	
Maximum Line Set Length ft. (m)	164 ft. (50 m)
Maximum Elevation - Outdoor Unit Below/Above Indoor Unit ft. (m)	82 ft. (25 m)
Liquid Line Set Diameter (in.)	3/8
Gas Line Set Diameter (in.)	5/8
Pre-Charged (ft.)	25
Additional Charge of Refrigerant (oz/ft.)	0.32

PRODUCT WARRANTY

Compressor – Twelve year limited warranty* All other covered components - Twelve year limited warranty* *Product registration required





OPTIONAL ACCESSORIES

Hail Guard Set (M9GARD22Q-1/24M84) Programmable Controller (M0STAT120N-1) M30 Smart Wi-Fi Thermostat (M0STAT64Q-2)



NOTE – Due to Lennox' ongoing commitment to quality, Specifications, Ratings, and Dimensions are subject to change without notice and without incurring liability. Improper installation, adjustment, alteration, service or maintenance can cause property damage or personal injury. Installation and service must be performed by a qualified installer and servicing agency.

Intertek



SINGLE ZONE MINI-SPLIT HEAT PUMP

OUTDOOR SPECIFICATIONS

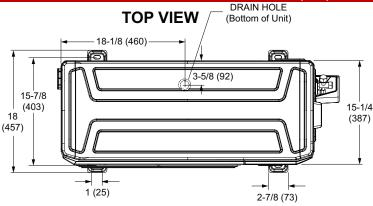
PERFORMANCE	
Cooling Capacity (Min/Max) (Btu/h) ¹	24,000 (6,5€0/27,800)
EER2	12.0
SEER2	19.2
Heating Capacity (Min/Max) (Btu/h) ¹	24,600 (12,2€0/32,200)
HSPF2	10.5
Outdoor Fan Total Air Volume (CFM)	2,355
Ambient Temperature Operating Range	е
Cooling	-22°F - 122°F
Heating	-22°F - 86°F
ELECTRICAL DATA	
Power Supply (V/Hz/Φ)	208-230/60/1
Minimum Circuit Ampacity (A)	25
Maximum Overcurrent Protection (A)	35
Outdoor Fan Motor RLA (A)	0.5
No. of Compressors	1

GENERAL DATA		
Connection Ratio (%)		100%
Max. # of Indoor Units		1 unit
Sound Data (dBA) - Cooling/Heating		62/62
Refrigerant type		R-410A
Factory refrigerant charge	51	bs. 12 oz.
DIMENSIONS		
Unit Dimensions (in)	Height	31-7/8
	Width	40-1/2
	Depth	15-1/4
Shipping Weight (lb)		145
Net Weight (lb)		135
NOTES		

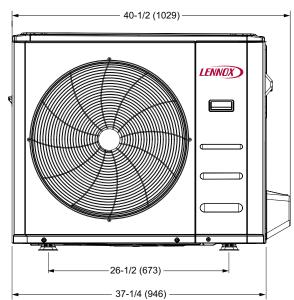
1. Cooling and Heating Capacity data is rated at the following conditions:

Cooling: 80°FDB / 67°FWB Indoor, 95°FDB Outdoor Heating: 70°FDB Indoor, 47°FDB / 43°FWB Outdoor

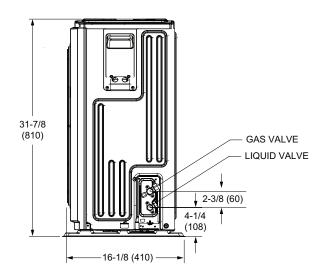
OUTDOOR DIMENSIONAL DRAWINGS - INCHES (MM)



FRONT VIEW



SIDE VIEW



NOTE – Due to Lennox' ongoing commitment to quality, Specifications, Ratings, and Dimensions are subject to change without notice and without incurring liability. Improper installation, adjustment, alteration. service or maintenance can cause property damage or personal iniury. Installation and service must be performed by a qualified installer and servicing agency. 496004 (202306) ©2023 Lennox Industries, Inc.



SINGLE ZONE MINI-SPLIT HEAT PUMP

INDOOR SPECIFICATIONS

PERFORMANCE		
Airflow (CFM)	High	759
	Medium	694
	Low	629
External Static Pressure (in. w.g.))	0 - 0.80
Sound Pressure (dBA)	High	41
	Medium	39
	Low	38
ELECTRICAL DATA		
ower Supply (V/Hz/Φ) 208/230V 60Hz		208/230V 60Hz 1Ph
Maximum Overcurrent Protection	aximum Overcurrent Protection (MOCP)	
Minimum Circuit Ampacity (MCA)		4

INDOOR DIMENSIONAL DRAWINGS - INCHES (MM)

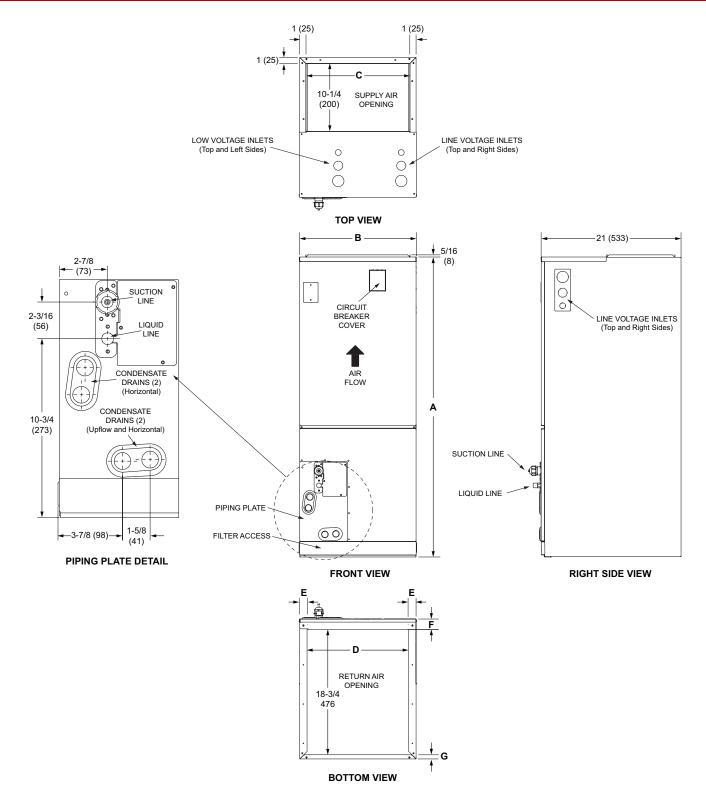
DIMENSIONS		
Unit Dimensions (in)	Height	ΙÍ
	Width	FÏËFBG
	Depth	Œ
Shipping Weight (lb)		128
PIPING		
Liquid/Gas O.D. Flare (in.)		3/8 , 5/8
Drain Connection O.D. (in.)		3/4
FILTERS		
Size of filter - in.		16 X 20 X 1
Optional Electric Heat	Electric Heat -	Please see EHB
Electric Heat Net Weight - Ibs.		13

Model No.	018	/ 024	036 / 048		060	
	in.	mm	in.	mm	in.	mm
A (Height)	45	1143	49	1245	53	1346
B Width)	17-1/2	445	21-1/4	540	24-1/2	622
С	15-5/8	397	19-1/8	486	22-5/8	575
D	15-1/8	384	18-5/8	473	22-1/8	562
E	1-1/4	32	1-1/4	32	1-1/8	28
F	1-1/2	38	1-5/8	41	1-5/8	41
G	5/8	16	5/8	16	3/4	19



SINGLE ZONE MINI-SPLIT HEAT PUMP

INDOOR DIMENSIONAL DRAWINGS - INCHES (MM)



NOTE - Due to Lennox' ongoing commitment to quality, Specifications, Ratings, and Dimensions are subject to change without notice and without incurring liability. Improper installation, adjustment, NOTE – Due to Lennox' ongoing commitment to quality, Spectrications, Katings, and Dimensions are subject to Grange without notice and servicing agency. alteration, service or maintenance can cause property damage or personal injury. Installation and service must be performed by a qualified installer and servicing agency. 496004 (202306) ©2023 Lennox Industries, Inc.