

# SUBMITTAL DATA - OUTDOOR UNIT

VRB288L4M-3G

# VRB120L4M-3G + VRB096L4M-3G+VRB072L4M-3G

## **VRF Heat Recovery**

Location:	Architect:			
Schedule No.:	Location:			
System Designation:	Date:			
Heat Recovery Outdoor Unit	For: Reference	Approval	Review	Construction

### **FEATURES**

- Split coil heat exchanger
- · Dual hinged electrical boxes for ease of
- · High-efficiency vapor injection inverter compressor
- · Intelligent Duty Cycle operation
- · Night Silent operation
- · Hinged service doors
- · Built-in service console

- Built-in base pan heater
- · Heating Operation down to -22F
- · Low Ambient Cooling down to -10F w/ kit

### WARRANTY

- · Compressor 10-year limited warranty
- All other components 10-year limited warranty \*See warranty for details

Nominal	288,000
Rated <sup>2</sup>	276,000
Ducted	10.6
Non-Ducted	11.0
Ducted	18.7
Non-Ducted	19.9
Ducted	28.3
Non-Ducted	31.1
Nominal	324,000
Rated <sup>2</sup>	308,000
Ducted	3.72
Non-Ducted	3.70
Ducted	2.53
Non-Ducted	2.42
	Rated <sup>2</sup> Ducted Non-Ducted Ducted Non-Ducted Non-Ducted Non-Ducted Nominal Rated <sup>2</sup> Ducted Non-Ducted Ducted Ducted

ELECTRICAL DATA	
Power Supply (Volts/Phase/Hertz)	460/3/60
Minimum Circuit Ampacity (A)	43+39.5+27.5
Maximum Overcurrent Protection (A)	45+40+30
Compressor RLA (A)	17/17+15.5/15.5+19.4
Number of Compressors	2+2+1
Outdoor Fan Power Input (W)	(2) 1200/1200+750/850
Outdoor Fan FLA (A)	(2) 2.2/2.4+1.4/1.6

GENERAL DATA	
Connection Ratio	50% to 130%
Maximum Number of Indoor Units	52
Refrigerant Type	R-410A
Factory Refrigerant Charge (each unit)	23.8 lbs.

### **NOTES**

- Cooling and Heating capacity data is rated at the following
  - Cooling: 80°FDB / 67°FWB Indoor, 95°FDB Outdoor
  - Heating: 70°FDB Indoor, 47°FDB / 43°FWB Outdoor.
- Complies with AHRI 1230-2014 testing standards
- Operating Voltage Range 410V to 525V
- To achieve cooling lower than 5°F a Low ambient hood must be installed. This is purchased as an accessory.
- 5. A local 115V power outlet is available as an accessory to provide local power for maintenance.



DIMENSIONS		VRB120	VRB096	VRB072					
Unit	Height	72	72	64-3/8					
Dimensions (in)	Width	68-1/2	68-1/2	52-3/4					
	Depth	32-5/8	32-5/8	31-1/2					
Main System Piping	յ (in)								
Liquid Pipe Connecti	on	3/4	3/4	5/8					
Gas Pipe Connection	1	1-1/4	1-1/4	1					
Balancing Pipework between Modules (in)									
L.P. Gas Balance Pip Connection	е	1-1/4	1-1/4	1-1/8					
H.P. Gas Balance Pip Connection	oe	3/4	3/4	3/4					
Oil Balance Pipe Cor	nection	5/16	5/16	5/16					
Unit Net Weight (lb)		1076	1076	800					







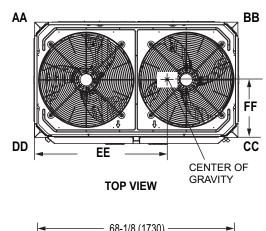
# SUBMITTAL DATA - OUTDOOR UNIT

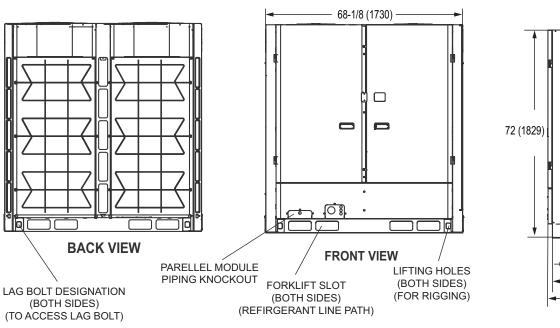
VRB288L4M-3G

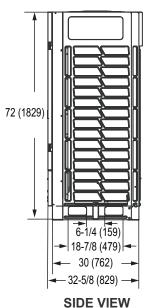
VRB120L4M-3G + VRB096L4M-3G+VRB072L4M-3G

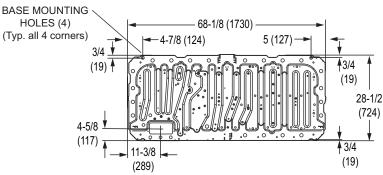
**VRF Heat Recovery** 

<b>DIMENSIONAL DRAWIN</b>	GS - IN	CHES (N	MM)									
<b>CORNER WEIGHTS</b>									CENTER	R OF GR	AVITY	
Model No.	Α	Α	В	В	CC		DD		EE		FF	
	lbs.	kg	lbs.	kg	lbs.	kg	lbs.	kg	in.	mm	in.	mm
VRB120L4, VRB096L4M	173	80	266	122	332	153	323	148	37-1/2	953	12	305









**BASE PAN VIEW** 



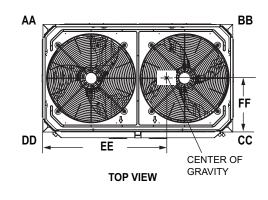
# SUBMITTAL DATA - OUTDOOR UNIT

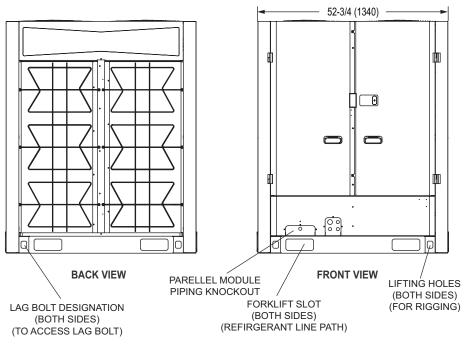
**VRB288L4M-3G** 

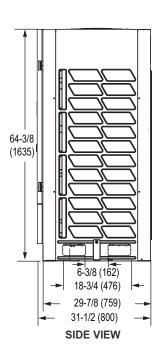
# VRB120L4M-3G + VRB096L4M-3G+VRB072L4M-3G

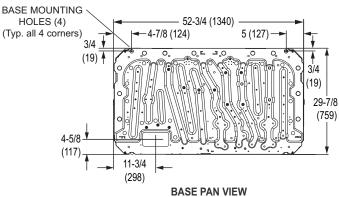
**VRF Heat Recovery** 

DIMENSIONAL DRAWINGS - INCHES (MM)												
<b>CORNER WEIGHTS</b>									CENTE	R OF GR	RAVITY	
Model No.	Α	A	В	В	CC		DD		EE		FF	
	lbs.	kg	lbs.	kg	lbs.	kg	lbs.	kg	in.	mm	in.	mm
VRB072L4	124	57	207	95	215	99	256	118	27-3/4	705	12-1/4	311











# SUBMITTAL DATA - OUTDOOR UNIT VRB288L4M-3G

# VRB120L4M-3G + VRB096L4M-3G+VRB072L4M-3G VRF Heat Recovery

### **MULTI-MODULE INFORMATION**

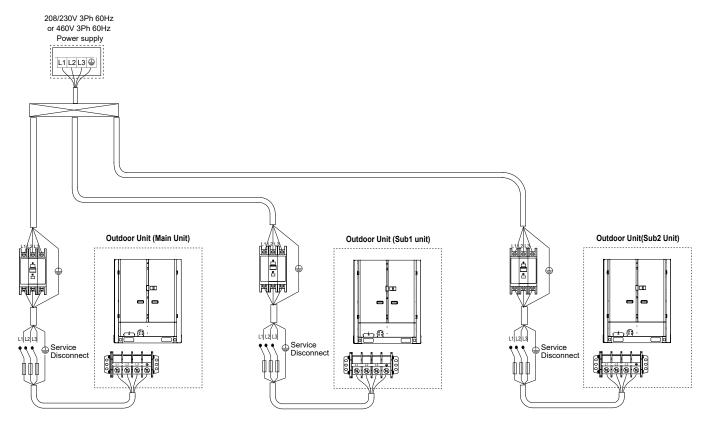
#### **Multi-Module Dimensions**



**NOTE -** All the outdoor units manifolded together should be installed at the same elevation.

**TOP VIEW** 

### **Multi-Module Power**



See page 1 for electrical data.

Total system MCA is calcuated by adding the MCA value of each module together to get the total system MCA.

Total system MOP is calcuated by adding the MOP value of each module together to get the total system MCA.