

SUBMITTAL DATA – CEILING CASSETTE MLA012S4S-1P – M22A012S4-2P

SINGLE ZONE MINI-SPLIT HEAT PUMP

Job:	
Location:	
Schedule No.:	
System Designation:	

FEATURES

Outdoor Unit: MLA012S4S-1P

Engineer:

Architect:

Date:

For: C Reference Approval Review Construction

Indoor Unit: M22A012S4-2P



- Low Ambient Heating/Cooling
- DC =nverter 7 ontrol
- Compressor Overcurrent Protection
- Base Dan < eater
- Defrost 7 ontrol



- 360 Airflow Panel
- Pre Heat Function
- Auto Restart
- Built-In Condensate Pump
- Three Selectable Fan Speeds
- Flare Connections
- LED Readout/Infrared Receiver Panel
- Wireless Remote Included

PIPING

Line Set and Elevation Guidelines	
Maximum Line Set Length ft. (m)	82 ft. (25 m)
Maximum Elevation - Outdoor Unit Below/Above Indoor Unit ft. (m)	33 ft. (10 m)
Liquid Line Set Diameter (in.)	1/4
Gas Line Set Diameter (in.)	1/2
Pre-Charged (ft.)	25 ft.
Additional Charge of Refrigerant (oz/ft.)	0.16

PRODUCT WARRANTY

Compressor – Twelve year limited warranty* All other covered components - Twelve year limited warranty* *Product registration required





OPTIONAL ACCESSORIES

Non-Programmable Controller (M0STAT61Q-1) Programmable Controller (M0STAT64Q-1) Hail Guards (M9GARD14Q-1)



NOTE – Due to Lennox' ongoing commitment to quality, Specifications, Ratings, and Dimensions are subject to change without notice and without incurring liability. Improper installation, adjustment, alteration, service or maintenance can cause property damage or personal injury. Installation and service must be performed by a qualified installer and servicing agency.

MEMBER COMPAN



SUBMITTAL DATA – CEILING **CASSETTE** MLA012S4S-1P – M22A012S4-2P

SINGLE ZONE MINI-SPLIT HEAT PUMP

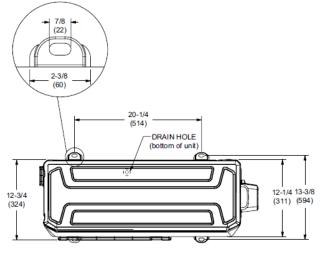
OUTDOOR SPECIFICATIONS	
PERFORMANCE	
Cooling Capacity (Btu/h) ¹	12,000
EER	12.5
SEER	19
Heating Capacity (Btu/h) ¹	12,000
HSPF	10
Outdoor Fan Total Air Volume (CFM)	1,180
Ambient Temperature Operating Range	
Cooling	-22°F - 122°F
Heating	-22°F - 86°F
ELECTRICAL DATA	
Power Supply (V/Hz/Φ)	208-230/60/1
Minimum Circuit Ampacity (A)	9
Maximum Overcurrent Protection (A)	15
Outdoor Fan Motor RLA (A)	0.38
Compressor RLA (A)	5.65
No. of Compressors	1

GENERAL DATA		
Connection Ratio (%)		100%
Max. # of Indoor Units		1 unit
Sound Data (dBA) - Cooling/Heating		52/57
Refrigerant type		R-410A
Factory refrigerant charge		3 lbs. 3 oz.
DIMENSIONS		
Unit Dimensions (in)	Height	21-3/4
	Width	34-1/4
	Depth	14-5/8
Shipping Weight (lb)		94
Net Weight (lb)		88
NOTES		

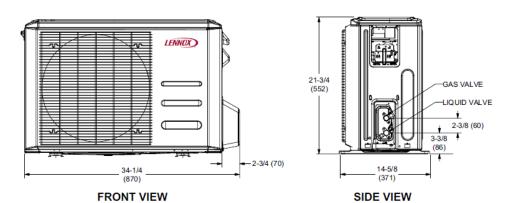
1. Cooling and Heating Capacity data is rated at the following conditions:

Cooling: 80°FDB / 67°FWB Indoor, 95°FDB Outdoor Heating: 70°FDB Indoor, 47°FDB / 43°FWB Outdoor

OUTDOOR DIMENSIONAL DRAWINGS - INCHES (MM)



TOP VIEW



NOTE – Due to Lennox' ongoing commitment to quality, Specifications, Ratings, and Dimensions are subject to change without notice and without incurring liability. Improper installation, adjustment, alteration, service or maintenance can cause property damage or personal injury. Installation and service must be performed by a qualified installer and servicing agency.



SUBMITTAL DATA – CEILING CASSETTE MLA012S4S-1P – M22A012S4-2P SINGLE ZONE MINI-SPLIT HEAT PUMP

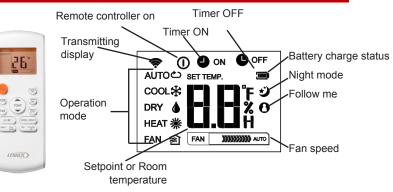
INDOOR SPECIFICATIONS

PERFORMANCE		
Airflow (CFM)	High	380
	Medium	310
	Low	260
External Static Pressure (in. w.g.)		-
Sound Pressure (dBA)	High	43
	Medium	39
	Low	36

WIRELESS REMOTE CONTROLLER SPECIFICATIONS

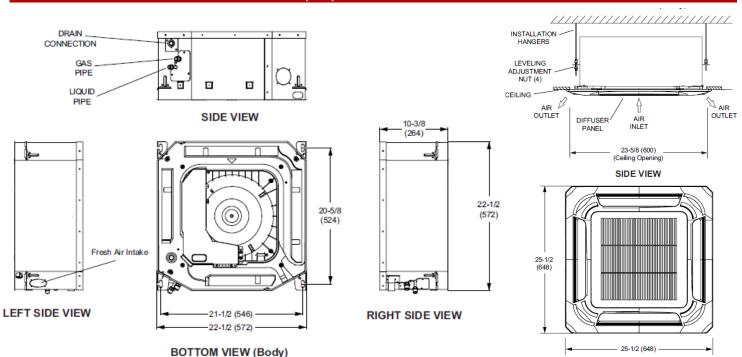
MOSTAT60Q-1	
Power Supply	2 AAA Batteries (Included)
Setpoint Range	62°F - 86°F
Operating Temperature Range	23°F - 140°F
Operating Humidity Range (RH)	40% to 90%
Effective Receiving Range	26 ft.

DISPLAY



ELECTRICAL DATA Supplied by ODU Power Supply (V/Hz/Φ) Rated load amps (RLA) 1 46 Power Output (W) DIMENSIONS Unit Dimensions (in) Height 10-3/8 22-1/2 Width 22-1/2 Depth Unit Net/Shipping Weight (lb) 36/41 PIPING 1/4, 1/2 Liquid/Gas O.D. Flare (in.) Drain Connection O.D. (in.) 1 **Required Component - Ordered Separately** 13 x 04 (M0STAT62Q-1) **Cassette Panel** 6/10 Net/Shipping Weight (lb)

INDOOR DIMENSIONAL DRAWINGS - INCHES (MM)



NOTE – Due to Lennox' ongoing commitment to quality, Specifications, Ratings, and Dimensions are subject to change without notice and without incurring liability. Improper installation, adjustment, alteration, service or maintenance can cause property damage or personal injury. Installation and service must be performed by a qualified installer and servicing agency.

©2020 Lennox Industries, Inc.

BOTTOM VIEW (Panel)