

SUBMITTAL DATA - OUTDOOR UNIT VRB240L4M-3G VRB120L4M-3G + VRB120L4M-3G

| | | _ |
|-----|------|----------|
| VRF | Heat | Recovery |

| leat Recovery Outdoor Unit | For: Reference | Approval | Review | Construction |
|----------------------------|----------------|----------|--------|--------------|
| System Designation: | Date: | | | |
| | 7 | | | |
| Schedule No.: | Location: | | | |
| | A officot. | | | |
| Location: | Architect: | | | |
| | Engineer: | | | |
| Job: | F | | | |

FEATURES

- · Split coil heat exchanger
- · Dual hinged electrical boxes for ease of
- · High-efficiency vapor injection inverter compressor
- · Intelligent Duty Cycle operation
- · Night Silent operation
- · Hinged service doors
- · Built-in service console

- · Built-in base pan heater
- · Heating Operation down to -22F
- · Low Ambient Cooling down to -10F w/ kit

WARRANTY

- · Compressor 10-year limited warranty
- All other components 10-year limited warranty *See warranty for details

| SPECIFICATIONS | | |
|---------------------------------------|--------------------|---------|
| PERFORMANCE | | |
| Cooling Capacity ¹ (Btu/h) | Nominal | 240,000 |
| | Rated ² | 230,000 |
| EER | Ducted | 11.4 |
| | Non-Ducted | 11.4 |
| IEER | Ducted | 22.3 |
| | Non-Ducted | 23.3 |
| SCHE | Ducted | 28.6 |
| | Non-Ducted | 31.4 |
| Heating Capacity¹ (Btu/h) | Nominal | 270,000 |
| | Rated ² | 258,000 |
| COP47 | Ducted | 3.63 |
| | Non-Ducted | 3.74 |
| COP17 | Ducted | 2.46 |
| | Non-Ducted | 2.40 |

| ELECTRICAL DATA | |
|------------------------------------|---------------|
| Power Supply (Volts/Phase/Hertz) | 460/3/60 |
| Minimum Circuit Ampacity (A) | 43+43 |
| Maximum Overcurrent Protection (A) | 45+45 |
| Compressor RLA (A) | (2) 17+17 |
| Number of Compressors | (2) 2 |
| Outdoor Fan Power Input (W) | (2) 1200/1200 |
| Outdoor Fan FLA (A) | (2) 2.2/2.4 |
| | |

| GENERAL DATA | |
|--|-------------|
| Connection Ratio | 50% to 130% |
| Maximum Number of Indoor Units | 44 |
| Refrigerant Type | R-410A |
| Factory Refrigerant Charge (each unit) | 23.8 lbs. |

NOTES

- Cooling and Heating capacity data is rated at the following
 - Cooling: 80°FDB / 67°FWB Indoor, 95°FDB Outdoor
 - Heating: 70°FDB Indoor, 47°FDB / 43°FWB Outdoor.
- Complies with AHRI 1230-2014 testing standards
- Operating Voltage Range 410V to 525V 3.
- To achieve cooling lower than 5°F a Low ambient hood must be installed. This is purchased as an accessory.
- 5. A local 115V power outlet is available as an accessory to provide local power for maintenance.



| DIMENSIONS | (E | ach Module) |
|------------------------------------|---------|--------------|
| Unit | Height | 72 |
| Dimensions (in) | Width | 68-1/2 |
| | Depth | 32-5/8 |
| Main System Piping | (in) | |
| Liquid Pipe Connection | on | 3/4 |
| Gas Pipe Connection | | 1-1/4 |
| Balancing Pipework | between | Modules (in) |
| L.P. Gas Balance Pip Connection | е | 1-1/4 |
| H.P. Gas Balance Pip Connection | е | 3/4 |
| Oil Balance Pipe Con | nection | 5/16 |
| Unit Net Weight (lb) | | 1076 |
| | | |





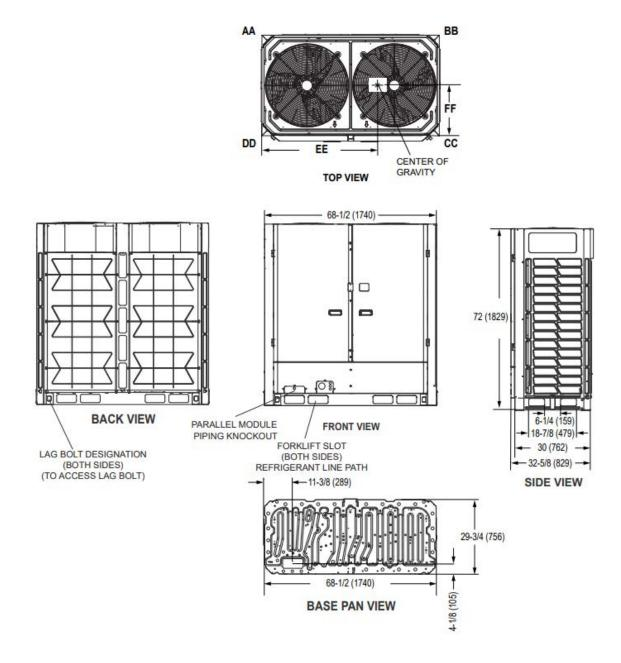


SUBMITTAL DATA - OUTDOOR UNIT VRB240L4M-3G VRB120L4M-3G + VRB120L4M-3G VRF Heat Recovery

DIMENSIONAL DRAWINGS - INCHES (MM)

Each Module

| CORNER WEIGHTS | | | | | | | | |
|----------------|------|----|------|-----|------|-----|------|-----|
| Model No. | AA | | BB | | CC | | DD | |
| | lbs. | kg | lbs. | kg | lbs. | kg | lbs. | kg |
| 096, 120L4M-3Y | 171 | 78 | 262 | 119 | 327 | 148 | 318 | 144 |
| 096, 120L4M-3G | 173 | 78 | 266 | 121 | 332 | 151 | 323 | 147 |

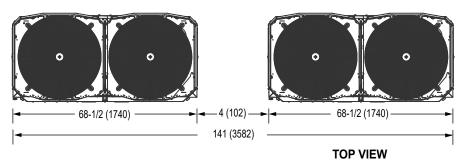




SUBMITTAL DATA - OUTDOOR UNIT VRB240L4M-3G VRB120L4M-3G + VRB120L4M-3G VRF Heat Recovery

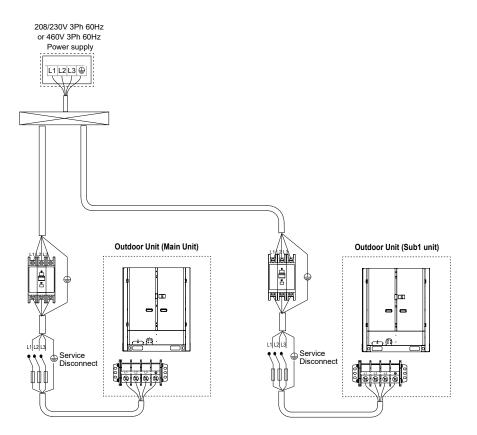
MULTI-MODULE INFORMATION

Multi-Module Dimensions



NOTE - All the outdoor units manifolded together should be installed at the same elevation.

Multi-Module Power



See page 1 for electrical data.

Total system MCA is calcuated by adding the MCA value of each module together to get the total system MCA.

Total system MOP is calcuated by adding the MOP value of each module together to get the total system MCA.