

Job:	
Location:	
Schedule No.:	
System Designation:	

FEATURES

Outdoor Unit: MLA018S4S-1P



- Low Ambient Heating/Cooling
- DC =nverter 7 ontrol
- Compressor Overcurrent Protection
- Base Dan < eater
- Defrost 7 ontrol

SUBMITTAL DATA – CEILING/FLOOR MLA018S4S-1P – MCFB018S4-2P

SINGLE ZONE MINI-SPLIT HEAT PUMP

Engineer:

Architect:

Date:

For:
Reference
Approval
Review
Construction

Indoor Unit: MCFB018S4-2P



- Pre Heat Function
- Auto Restart
- Three Selectable Fan Speeds
- Flare Connections
- LED Readout/Infrared Receiver Panel
- Wireless Remote Included

PIPING

Line Set and Elevation Guidelines	
Maximum Line Set Length ft. (m)	98 ft. (30 m)
Maximum Elevation - Outdoor Unit Below/Above Indoor Unit ft. (m)	66 ft. (20m)
Liquid Line Set Diameter (in.)	1/4
Gas Line Set Diameter (in.)	1/2
Pre-Charged (ft.)	25 ft.
Additional Charge of Refrigerant (oz/ft.)	0.32

PRODUCT WARRANTY

Compressor – Twelve year limited warranty* All other covered components - Twelve year limited warranty* *Product registration required





OPTIONAL ACCESSORIES

Non-Programmable Controller (M0STAT61Q-1) Programmable Controller (M0STAT64Q-1) Hail Guards (M9GARD15Q-1)



NOTE – Due to Lennox' ongoing commitment to quality, Specifications, Ratings, and Dimensions are subject to change without notice and without incurring liability. Improper installation, adjustment, alteration, service or maintenance can cause property damage or personal injury. Installation and service must be performed by a qualified installer and servicing agency.



SUBMITTAL DATA – CEILING/FLOOR MLA018S4S-1P – MCFB018S4-2P

SINGLE ZONE MINI-SPLIT HEAT PUMP

OUTDOOR SPECIFICATIONS	
PERFORMANCE	
Cooling Capacity (Btu/h) ¹	17,000
EER	12.5
SEER	18.5
Heating Capacity (Btu/h) ¹	18,000
HSPF	12
Outdoor Fan Total Air Volume (CFM)	1,355
Ambient Temperature Operating Range	
Cooling	-22°F - 122°F
Heating	-22°F - 86°F
ELECTRICAL DATA	
Power Supply (V/Hz/Φ)	208-230/60/1
Minimum Circuit Ampacity (A)	18
Maximum Overcurrent Protection (A)	25
Outdoor Fan Motor RLA (A)	0.42
Compressor RLA (A)	12.3
No. of Compressors	1

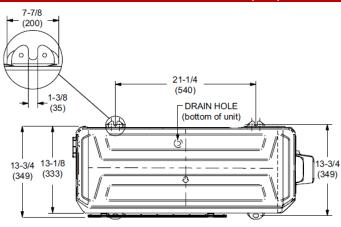
GENERAL DATA		
Connection Ratio (%)		100%
Max. # of Indoor Units		1 unit
Sound Data (dBA) - Cooling/Heating		56/59
Refrigerant type		R-410A
Factory refrigerant charge		4 lbs. 3 oz.
DIMENSIONS		
Unit Dimensions (in)	Height	27-5/8
	Width	36
	Depth	14-3/4
Shipping Weight (lb)		115
Net Weight (lb)		108
NOTES		

1. Cooling and Heating Capacity data is rated at the following conditions:

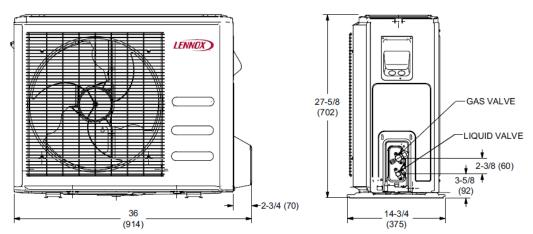
Cooling: 80°FDB / 67°FWB Indoor, 95°FDB Outdoor

Heating: 70°FDB Indoor, 47°FDB / 43°FWB Outdoor

OUTDOOR DIMENSIONAL DRAWINGS - INCHES (MM)







NOTE – Due to Lennox' ongoing commitment to quality, Specifications, Ratings, and Dimensions are subject to change without notice and without incurring liability. Improper installation, adjustment, alteration, service or maintenance can cause property damage or personal injury. Installation and service must be performed by a qualified installer and servicing agency.



SUBMITTAL DATA - CEILING/FLOOR MLA018S4S-1P - MCFB018S4-2P

SINGLE ZONE MINI-SPLIT HEAT PUMP

INDOOR SPECIFICATIONS		
PERFORMANCE		
Airflow (CFM)	High	580
	Medium	520
	Low	465
External Static Pressure (in. w.g.)	-
Sound Pressure (dBA)	High	47
	Medium	44
	Low	39
ELECTRICAL DATA		
Power Supply (V/Hz/Φ)		Supplied by ODU
Rated load amps (RLA)		1.5
Power Output (W)		55
DIMENSIONS		

Unit Dimensions (in)

PIPING

Unit Net/Shipping Weight (lb)

Liquid/Gas O.D. Flare (in.)

Drain Connection O.D. (in.)

WIRELESS REMOTE CONTROLLER SPECIFICATIONS

MOSTAT60Q-1	
Power Supply	2 AAA Batteries (Included)
Setpoint Range	62°F - 86°F
Operating Temperature Range	23°F - 140°F
Operating Humidity Range (RH)	40% to 90%
Effective Receiving Range	26 ft.

DISPLAY

42

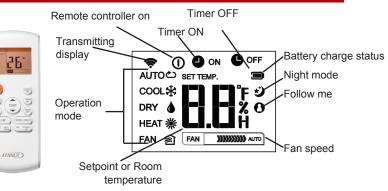
9-1/4

26-5/8

55/66

1/4, 1/2

1



INDOOR DIMENSIONAL DRAWINGS - INCHES (MM)

Height

Width

Depth

