

SUBMITTAL DATA - OUTDOOR UNIT VRB216H4M-3Y

VRB120H4M-3Y + VRB096H4M-3Y

VRF Heat Recovery

Job:	Engineer:			
Location:	Architect:			
Schedule No.:	Location:			
System Designation:	Date:			
leat Recovery Outdoor Unit	For: Reference	Approval	Review	Construction

FEATURES

- · Split coil heat exchanger
- · Dual hinged electrical boxes for ease of maintenance
- · High-efficiency vapor injection inverter compressor - Each Module
- Intelligent Duty Cycle operation
- · Night Silent operation

- · Hinged service doors
- · Built-in service console
- · Built-in base pan heater
- · Low Ambient Cooling

WARRANTY

- · Compressor 10-year limited warranty
- · All other components 10-year limited warranty *See warranty for details

SPECIFICATIONS				
PERFORMANCE				
Cooling Capacity ¹ (Btu/h)	Nominal	216,000		
3 - 1 , (=)	Rated ²	206000		
EER	Ducted	11.0		
	Non-Ducted	10.9		
IEER	Ducted	19.8		
	Non-Ducted	19.5		
Simultaneous Heating and	Ducted	28.1		
Cooling Efficiency (SCHE)	Non-Ducted	31.2		
Heating Capacity¹ (Btu/h)		232,000		
COP47	Ducted	3.54		
	Non-Ducted	3.66		
COP17	Ducted	2.33		
	Non-Ducted	2.36		

208-230/3/60
54 + 39
60 + 45
38.3 + 26.3
(2) 1
(2) 780/890
(2) 2.9/3.2
50% to 130%
40
R-410A
23.8 lbs.

NOTES

- Cooling and Heating capacity data is rated at the following conditions:
 - Cooling: 80°FDB / 67°FWB Indoor, 95°FDB Outdoor
 - Heating: 70°FDB Indoor, 47°FDB / 43°FWB Outdoor
- Complies with AHRI 1230-2014 testing standards
- Operating Voltage Range 175V to 263V
- To achieve cooling lower than 5°F a Low ambient hood must be 4. installed. This is purchased as an accessory.
- A local 115V power outlet is available as an accessory to provide local power for maintenance.





DIMENSIONS (Each M	odule)	
Unit	Height	64-3/8
Dimensions (in)	Width	52-3/4
Difficusions (iii)	Depth	31-1/2
Main System Piping (in)		
Liquid Pipe Connection		5/8
High Pressure Gas Pipe		1-1/8
Low Pressure Gas Pipe		1-1/8
Balancing Pipework betw	een Module	s (in)
Gas Balance Pipe Connect	ion	3/4
Oil Balance Pipe Connection	n	1/4
Unit Net Weight (lb)		794







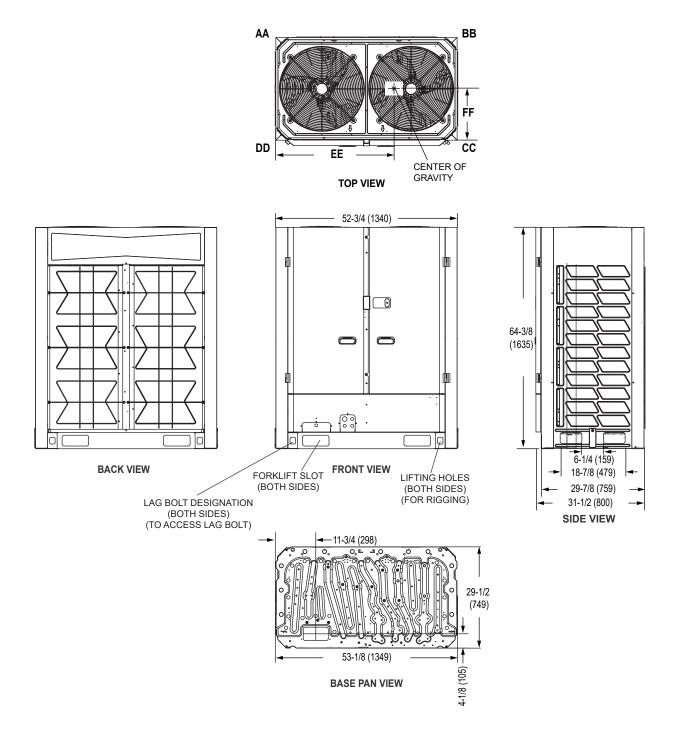
SUBMITTAL DATA - OUTDOOR UNIT VRB216H4M-3Y VRB120H4M-3Y + VRB096H4M-3Y

VRF Heat Recovery

DIMENSIONAL DRAWINGS - INCHES (MM)

Each Module

CORNER WEIGHTS						CENTER OF GRAVITY					
Α	AA BB		СС		DD		EE		FF		
lbs.	kg	lbs.	kg	lbs.	kg	lbs.	kg	in.	mm	in.	mm
121	55	203	92	211	96	251	114	27-3/4	705	12-1/4	311



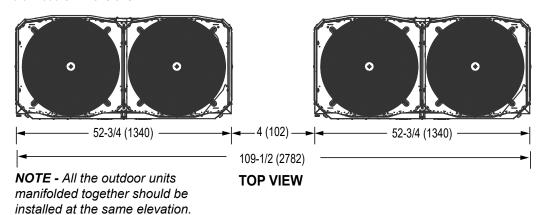


SUBMITTAL DATA - OUTDOOR UNIT VRB216H4M-3Y VRB120H4M-3Y + VRB096H4M-3Y

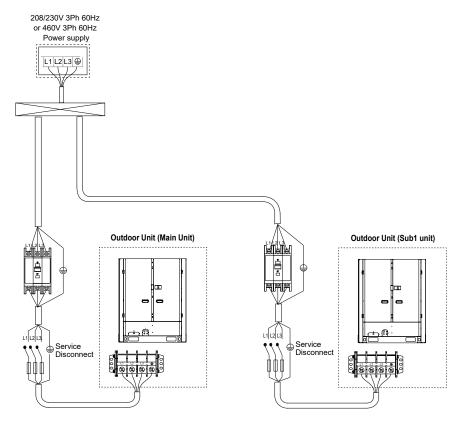
VRF Heat Recovery

MULTI-MODULE INFORMATION

Multi-Module Dimensions



Multi-Module Power



See page 1 for electrical data.

Total system MCA is calcuated by adding the MCA value of each module together to get the total system MCA.

Total system MOP is calcuated by adding the MOP value of each module together to get the total system MCA.