

# SUBMITTAL DATA – WALL MOUNTED MPC009S4S-1P – MWMC009S4-1P

### SINGLE ZONE MINI-SPLIT HEAT PUMP

Job:	Engineer:
Location:	Architect:
Schedule No.:	Date:
System Designation:	For: ☐ Reference ☐ Approval ☐ Review ☐ Construction

### **FEATURES**

Outdoor Unit: MPC009S4S-1P



- DC ⇒nverter 7 ontrol
- Compressor Overcurrent Protection
- Base Dan < eater</li>
- Defrost 7 ontrol

Indoor Unit: MWMC009S4-1P



- Pre-Heat Function
- Auto Restart
- Three Selectable Fan Speeds
- Flare Connections
- LED Readout
- Multi-Refrigerant Outlet
- Wireless Remote Included

PIPING	
Line Set and Elevation Guidelines	
Maximum Line Set Length ft. (m)	98 (30)
Maximum Elevation - Outdoor Unit Below/Above Indoor Unit ft. (m)	66 (20)
Liquid Line Set Diameter (in.)	1/4
Gas Line Set Diameter (in.)	3/8
Pre-Charged (ft.)	25
Additional Charge of Refrigerant (oz/ft.)	0.16

#### PRODUCT WARRANTY

Compressor – Twelve year limited warranty\*
All other covered components - Twelve year limited warranty\*
\*Product registration required





### **OPTIONAL ACCESSORIES**

Non-Programmable Controller (M0STAT61Q-1)
Non-Programmable Controller (M0STAT120L-1)
Programmable Controller (M0STAT64Q-2)
Hail Guard Set (M9GARD20Q-1)





NOTE – Due to Lennox' ongoing commitment to quality, Specifications, Ratings, and Dimensions are subject to change without notice and without incurring liability. Improper installation, adjustment, alteration, service or maintenance can cause property damage or personal injury. Installation and service must be performed by a qualified installer and servicing agency.



# SUBMITTAL DATA – WALL MOUNTED MPC009S4S-1P – MWMC009S4-1P

# SINGLE ZONE MINI-SPLIT HEAT PUMP

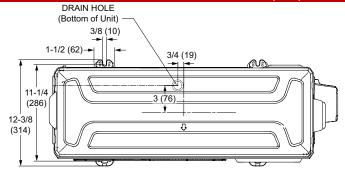
OUTDOOR SPECIFICATIONS	
PERFORMANCE	
Cooling Capacity (Max/Min) (Btu/h) <sup>1</sup>	9,000 (11,900/2,500)
EER2	15.0
SEER2	25.5
Heating Capacity (Max/Min) (Btu/h) <sup>1</sup>	10,000 (13,000/3,400)
HSPF2	11.9
Outdoor Fan Total Air Volume (CFM)	1,295
Ambient Temperature Operating Range	
Cooling	-13°F - 122°F
Heating	-13°F - 86°F
ELECTRICAL DATA	
Power Supply (V/Hz/Φ)	208-230/60/1
Minimum Circuit Ampacity (A)	13
Maximum Overcurrent Protection (A)	15
Outdoor Fan Motor RLA (A)	0.4
Compressor RLA (A)	6.4
No. of Compressors	1

GENERAL DATA	
Connection Ratio (%)	100%
Max. # of Indoor Units	1 unit
Sound Data (dBA) - Cooling/Heating	53/53
Refrigerant type	R-410A
Factory refrigerant charge	2 lbs. 6 oz.
DIMENSIONS	
Unit Dimensions (in) Heigh	nt 21-7/8
Widt	h 32-7/8
Dept	th 12-3/8
Shipping Weight (lb)	69
Net Weight (lb)	64
NOTES	

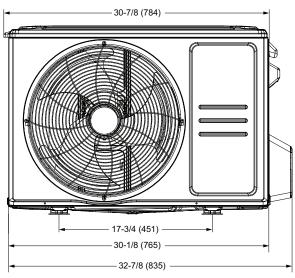
1. Cooling and Heating Capacity data is rated at the following conditions:

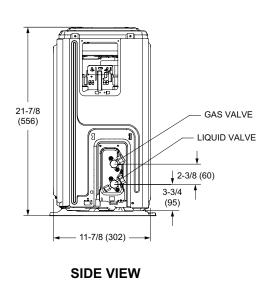
Cooling: 80°FDB / 67°FWB Indoor, 95°FDB Outdoor Heating: 70°FDB Indoor, 47°FDB / 43°FWB Outdoor

# **OUTDOOR DIMENSIONAL DRAWINGS - INCHES (MM)**



#### **TOP VIEW**





**FRONT VIEW** 

NOTE – Due to Lennox' ongoing commitment to quality, Specifications, Ratings, and Dimensions are subject to change without notice and without incurring liability. Improper installation, adjustment, alteration, service or maintenance can cause property damage or personal injury. Installation and service must be performed by a qualified installer and servicing agency.

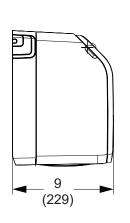


# SUBMITTAL DATA - WALL MOUNTED MPC009S4S-1P - MWMC009S4-1P

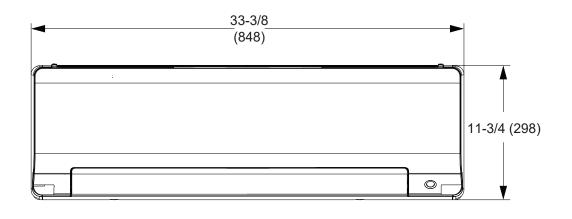
## SINGLE ZONE MINI-SPLIT HEAT PUMP

<b>INDOOR SPECIFICATIONS</b>					
PERFORMANCE		DIMENSIONS			
AIR FLOW (CFM)	High	335	Unit Dimensions (in) Height	11-3/4	
	Medium	230	Width	33-3/8	
	Low	176	Depth	9	
SOUND PRESSURE (dBA)	High	38	Shipping Weight (lb)	29	
	Medium	34	Net Weight (lb)	23	
	Low	23	NOTES		
ELECTRICAL DATA					
Power Supply (V/Hz/Φ)		Supplied by ODU	Cooling and Heating Capacity data is rated at the following conditions:		
Rated Load Amps (RLA)		0.25	Cooling: 80°FDB / 67°FWB Indoor, 95°FDB Outdoor		
Power Output (W)		20	Heating: 70°FDB Indoor, 47°FDB / 43°FWB Outdoor		

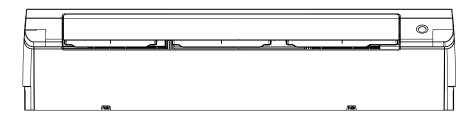
# INDOOR DIMENSIONAL DRAWINGS - INCHES (MM)



**SIDE VIEW** 



**FRONT VIEW** 



**BOTTOM VIEW**