

SUBMITTAL DATA – **DUCTED**MPC012S4S-1P – MMDB012S4-2P

SINGLE ZONE MINI-SPLIT HEAT PUMP

Job:	Engineer:						
Location:	Architect:						
Schedule No.:	Date:						
System Designation:	For: ☐ Reference ☐ Approval ☐ Review ☐ Construction						

FEATURES

Outdoor Unit: MPC012S4S-1P



- DC ⇒nverter 7 ontrol
- Compressor Overcurrent Protection
- Base Dan < eater
- Defrost 7 ontrol



- Auxiliary Heat Function
- Auto Restart
- Built-In Condensate Pump

Indoor Unit: MMDB012S4-2P

- Three Selectable Fan Speeds
- Flare Connections
- LED Readout Panel
- Wired Remote Controller Included

PIPING	
Line Set and Elevation Guidelines	
Maximum Line Set Length ft. (m)	98 (30)
Maximum Elevation - Outdoor Unit Below/Above Indoor Unit ft. (m)	66 (20)
Liquid Line Set Diameter (in.)	1/4
Gas Line Set Diameter (in.)	1/2
Pre-Charged (ft.)	25
Additional Charge of Refrigerant (oz/ft.)	0.16

PRODUCT WARRANTY

Compressor – Twelve year limited warranty*
All other covered components - Twelve year limited warranty*
*Product registration required

OPTIONAL ACCESSORIES

Hail Guards (M9GARD20Q-1)

Programmable Controller (M0STAT64Q-2)









NOTE – Due to Lennox' ongoing commitment to quality, Specifications, Ratings, and Dimensions are subject to change without notice and without incurring liability. Improper installation, adjustment, alteration, service or maintenance can cause property damage or personal injury. Installation and service must be performed by a qualified installer and servicing agency.



SUBMITTAL DATA - **DUCTED**MPC012S4S-1P - MMDB012S4-2P

SINGLE ZONE MINI-SPLIT HEAT PUMP

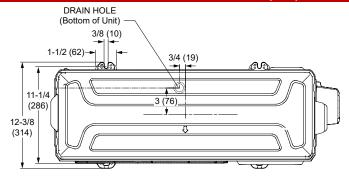
PERFORMANCE Cooling Capacity (Btu/h) ¹ 11,500 (2,100/13,450 mg/s) EER 11.
coming corporately (a serve)
EER 11.
SEER 18.
Heating Capacity (Btu/h) ¹ 12,000 (1,900/15,000
HSPF 10.
Outdoor Fan Total Air Volume (CFM) 1,29
Ambient Temperature Operating Range
Cooling -13°F - 122°F
Heating -13°F - 86°F
ELECTRICAL DATA
Power Supply (V/Hz/Φ) 208-230/60/
Minimum Circuit Ampacity (A) 1
Maximum Overcurrent Protection (A) 1
Outdoor Fan Motor RLA (A) 0.
Compressor RLA (A) 6.
No. of Compressors

GENERAL DATA					
Connection Ratio (%)		100%			
Max. # of Indoor Units		1 unit			
Sound Data (dBA) - Cooling/Heating		53.5/53.5			
Refrigerant type		R-410A			
Factory refrigerant charge		2 lbs. 6 oz.			
DIMENSIONS					
Unit Dimensions (in)	Height	21-7/8			
	Width	32-7/8			
	Depth	12-3/8			
Shipping Weight (lb)		69			
Net Weight (lb)		64			
NOTES					

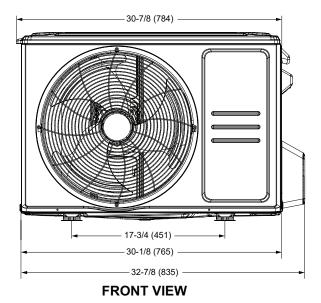
1. Cooling and Heating Capacity data is rated at the following conditions:

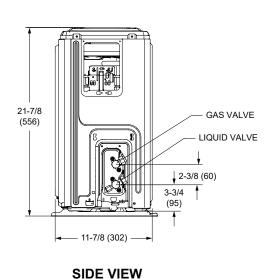
Cooling: 80°FDB / 67°FWB Indoor, 95°FDB Outdoor Heating: 70°FDB Indoor, 47°FDB / 43°FWB Outdoor

OUTDOOR DIMENSIONAL DRAWINGS - INCHES (MM)



TOP VIEW





NOTE – Due to Lennox' ongoing commitment to quality, Specifications, Ratings, and Dimensions are subject to change without notice and without incurring liability. Improper installation, adjustment, alteration, service or maintenance can cause property damage or personal injury. Installation and service must be performed by a qualified installer and servicing agency.

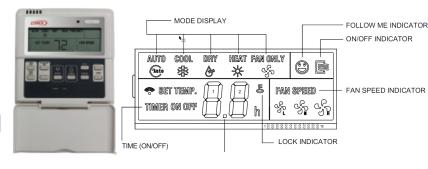


SUBMITTAL DATA - **DUCTED**MPC012S4S-1P - MMDB012S4-2P SINGLE ZONE MINI-SPLIT HEAT PUMP

INDOOR SPECIFICATIONS		
PERFORMANCE		
Airflow (CFM)	High	353
	Medium	282
	Low	176
External Static Pressure (in. w.g.)		0 - 0.16
Sound Pressure (dBA)	High	38
	Medium	34.5
	Low	31
ELECTRICAL DATA		
Power Supply (V/Hz/Φ)		Supplied by ODU
Rated load amps (RLA)		1.37
Power Output (W)		55
DIMENSIONS		
Unit Dimensions (in)	Height	7-7/8
	Width	30-3/4
	Depth	19-7/8
Unit Net/Shipping Weight (lb)		38/49
PIPING		
Liquid/Gas O.D. Flare (in.)		1/4 , 1/2
Drain Connection O.D. (in.)		1

WIRED REMOTE CONTROLLER SPECIFICATIONS M0STAT61Q-1							
Input Voltage (V)	5Vdc						
Communication Cabling	Factory 4-wire harness						
Operating Temperature Range	23°F to 110°F						
Operating Humidity Range (RH)	40% ~ 90%						
Setpoint Range	62°F ~ 86°F						

DISPLAY



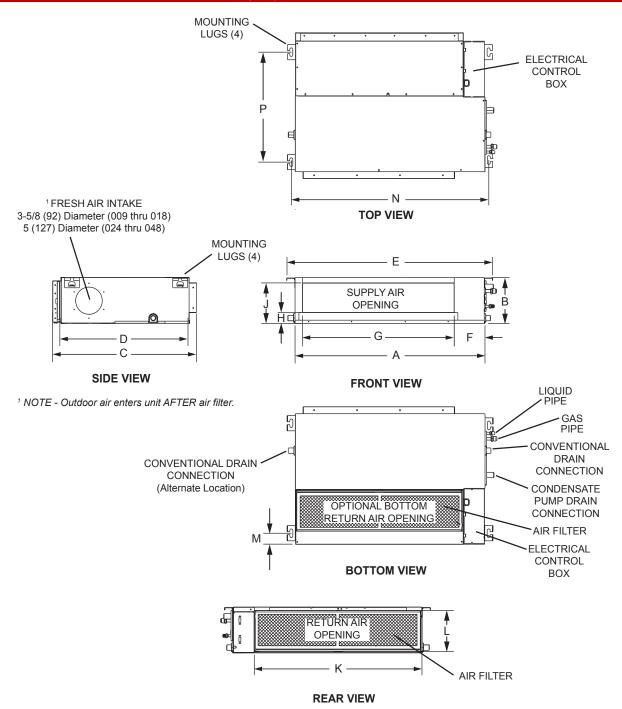
INDOOR DIMENSIONAL DRAWINGS - INCHES (MM)

Please See Page I



SUBMITTAL DATA - **DUCTED**MPC012S4S-1P - MMDB012S4-2P SINGLE ZONE MINI-SPLIT HEAT PUMP

INDOOR DIMENSIONAL DRAWINGS - INCHES (MM)



Size	Α			В		С		D E				F	G		Н	
	in.	mm	in.	mm	in.	mm	in.	mm	in.	mm	in.	mm	in.	mm	in.	mm
009 thru 012	27-5/8	702	7-7/8	200	19-7/8	505	17-3/4	451	30-3/4	781	5-3/8	137	21-1/8	537	1-1/8	29
	J			K			L		M			N		Р		
	in.	m	m	in.	mm	in	.	mm	in.	mm	1	in.	mm	in		mm
	6	15	52	23-5/8	600	7-3	/8	187	2	51	2	9-1/8	740	14-1	1/8	359