

SUBMITTAL DATA – INDOOR UNIT VMDB012H4-2P

VRF HEAT PUMP & HEAT RECOVERY

Job:	Engineer:					
Location:	Architect:					
Schedule No.:	Date:					
System Designation:	For: □Reference □Approval □Review □Construction					

Medium Static Ducted Indoor Unit

FEATURES

- Pre Heat Function
- · Auto Addressing
- Auto Restart
- Integral Condensate Pump
- Electronic Expansion Valve
- ECM Motor

- Flare Connections
- LED Display
- Foldable Return Air Filter
- Refrigerant R-410A
- Nine capacity sizes from 7,000 to 48,000 Btu/h

SPECIFICATIONS PERFORMANCE Cooling Capacity ¹ (Btu/h)		
Cooling Capacity ¹ (Btu/h)		
		12,000
Heating Capacity ¹ (Btu/h)		13,600
Airflow (CFM)	High	450
N	Medium	360
	Low	320
External Static Pressure (in. WC	;)	0.60
Sound Pressure (dBA)	High	36.8
N	Medium	33.7
	Low	32.7
ELECTRICAL DATA		
Power Supply (V/Hz/Φ)		208-230/60/1
Minimum circuit ampacity (MCA	۹)	3.13
Max. Overcurrent Protection (M	(OCP)	15
Cooling Power Input ² (W)		50
Cooling Rated current (A)		0.5
Heating Power Input ² (W)		45
Heating Rated current (A)		0.5
Indoor Fan Motor Input (W)		132
DIMENSIONS		
Unit Dimensions (in)	Height	10-5/8
	Width	39-3/4
	Depth	22-7/16
Liquid Pipe Connection (in)		1/4
Gas Pipe Connection (in)		1/2
Condensate drain connection (in)	3/4
Unit Shipping Weight (lb)		88
Unit Net Weight (lb)		76



OPTIONAL ACCESSORIES	
□Non-Programmable Controller	V0STAT54P
□Programmable Controller	V0STAT51P
☐Infrared Wireless Controller	V0STAT52P-1
□Infrared Sensor	V0SNSR78P-1
☐Remote Sensor	V0SNSR00P-1
☐HHE Relay Kit	V0CTRL92P-1
☐Hotel Keycard Interface	V0CTRL88P-1

NOTES

- Cooling and Heating capacity data is rated at the following conditions:
 Cooling: 80°FDB / 67°FWB Indoor, 95°FDB Outdoor Heating: 70°FDB Indoor, 47°FDB / 43°FWB Outdoor
- 2. Power Input values are rated at high fan speed.



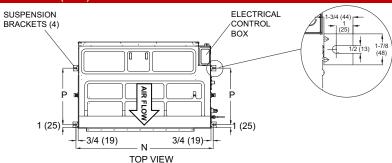


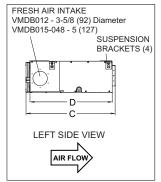


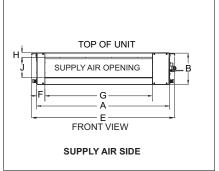
SUBMITTAL DATA - INDOOR UNIT VMDB012H4-2P

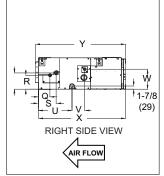
VRF HEAT PUMP & HEAT RECOVERY

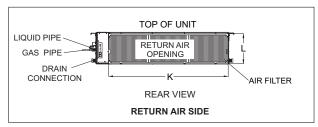
DIMENSIONAL DRAWINGS - INCHES (MM)

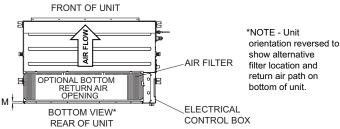












Size	A B		В			D		E		F		G		Н		J		
Size	in.	mm	in.	mm	in.	mm	in.	mm	in.	mm								
012	36-1/4	921	10-5/8	270	25-3/8	645	22-1/2	572	39-3/4	1010	2-5/8	67	28	711	1-3/8	35	7	178

Sizo	K L		M		N		Р		Q		R		S		Т		U			
Size	in.	mm	in.	mm	in.	mm	in.	mm	in.	mm	in.	mm	in.	mm	in.	mm	in.	mm	in.	mm
012	32	813	10-1/4	260			38	965	13-3/4	349	3-7/8	99	4-5/8	117	6	152	5-5/8	143	8-1/8	206

Size	V		W		Х		Υ		
Size	in.	mm	in.	mm	in.	mm	in.	mm	
012	1-7/8	48	6-3/4	171	24-1/8	613	25-1/8	638	