

# SUBMITTAL DATA - OUTDOOR UNIT VRB456H4M-3G

# VRB168H4M-3G + VRB144H4M-3G+ VRB144H4M-3G

# **VRF Heat Recovery**

Construction

Job:	
Location:	
Schedule No.:	
System Designation:	

Heat	Recovery	Outdoor	Unit
IIVAL		Untraction	•••••

## **FEATURES**

- · Split coil heat exchanger
- · Dual hinged electrical boxes for ease of maintenance
- · High-efficiency vapor injection inverter compressors

· Intelligent Duty Cycle operation

· Night Silent operation

Engineer: Architect: Location: Date: For:

DIMENSIONS

Dimensions (in)

Main System Piping (in) Liquid Pipe Connection

High Pressure Gas Pipe

Low Pressure Gas Pipe

Unit Net Weight (lb)

Gas Balance Pipe Connection

Oil Balance Pipe Connection

Unit

Reference

- · Hinged service doors
- · Built-in service console

Approval

Review

- · Built-in base pan heater
- · Low Ambient Cooling

## WARRANTY

- Compressor 10-year limited warranty
- · All other components 10-year limited warranty \*See warranty for details

#### SPECIFICATIONS

PERFORMANCE		
Cooling Capacity <sup>1</sup> (Btu/h)	Nominal	456,000
	Rated <sup>2</sup>	436000
EER	Ducted	9.5
	Non-Ducted	9.5
IEER	Ducted	17.3
	Non-Ducted	17.3
Simultaneous Heating and	Ducted	21.5
Cooling Efficiency (SCHE)	Non-Ducted	21.9
Heating Capacity <sup>1</sup> (Btu/h)		490,000
COP47	Ducted	3.2
	Non-Ducted	3.2
COP17	Ducted	2.3
	Non-Ducted	2.3



**VRB168** 

72

68-1/2

32-5/8

3/4

1-3/8

1-3/8

3/4

1/4

1118

Height

Width

Depth

**Balancing Pipework between Modules (in)** 

**VRB144** 

72

68-1/2

32-5/8

3/4

1-3/8

1-3/8

3/4

1/4

1118

**VRB144** 

72

68-1/2

32-5/8

3/4

1-3/8

1-3/8

3/4

1/4

1118

ELECTRICAL DATA	
Power Supply (Volts/Phase/Hertz)	460/3/60
Minimum Circuit Ampacity (A)	39 + (2) 37.4
Maximum Overcurrent Protection (A)	(3) 40
Compressor RLA (A)	15.5/15 + (2) 15/14
Number of Compressors	(3) 2
Outdoor Fan Power Input (W)	(3) 1200/1200
Outdoor Fan FLA (A)	(3) 2.2/2.4
GENERAL DATA	
Connection Ratio	50% to 130%
Maximum Number of Indoor Units	64
Refrigerant Type	R-410A
Factory Refrigerant Charge (each unit)	23.8 lbs.

#### NOTES

Cooling and Heating capacity data is rated at the following 1. conditions: Cooling: 80°FDB / 67°FWB Indoor, 95°FDB Outdoor

Heating: 70°FDB Indoor, 47°FDB / 43°FWB Outdoor.

- Complies with AHRI 1230-2014 testing standards 2
- Operating Voltage Range 410V to 525V 3.
- 4. To achieve cooling lower than 5°F a Low ambient hood must be installed. This is purchased as an accessory.
- A local 115V power outlet is available as an accessory to provide 5. local power for maintenance.

NOTE - Due to Lennox' ongoing commitment to quality, Specifications, Ratings and Dimensions subject to change without notice and without incurring liability. Improper installation, adjustment, alteration, service or maintenance can cause property damage or personal injury. 495781 (202402)

Installation and service must be performed by a qualified installer and servicing agency.





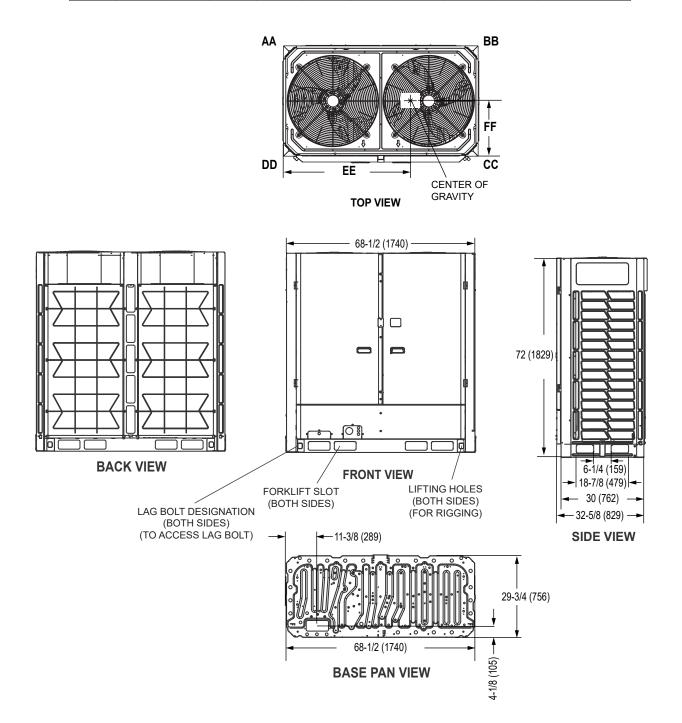
# SUBMITTAL DATA - OUTDOOR UNIT VRB456H4M-3G VRB168H4M-3G + VRB144H4M-3G+ VRB144H4M-3G

# **VRF Heat Recovery**

## DIMENSIONAL DRAWINGS - INCHES (MM)

#### **Each Module**

CORNER WEIGHTS							CENTER OF GRAVITY				
A	AA BB		В	CC		D	DD I		EE FF		F
lbs.	kg	lbs.	kg	lbs.	kg	lbs.	kg	in.	mm	in.	mm
172	78	264	120	330	150	321	146	37-3/4	953	12	305



 NOTE - Due to Lennox' ongoing commitment to quality, Specifications, Ratings and Dimensions subject to change without notice and without incurring liability.

 Improper installation, adjustment, alteration, service or maintenance can cause property damage or personal injury.

 Installation and service must be performed by a qualified installer and servicing agency.
 495781 (202402)
 ©2024 Lennox Incurrent

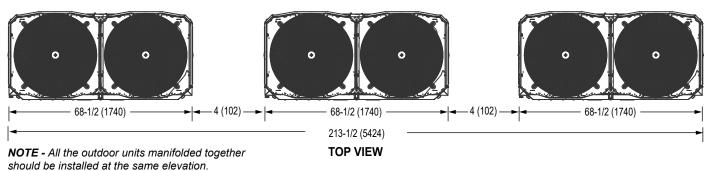


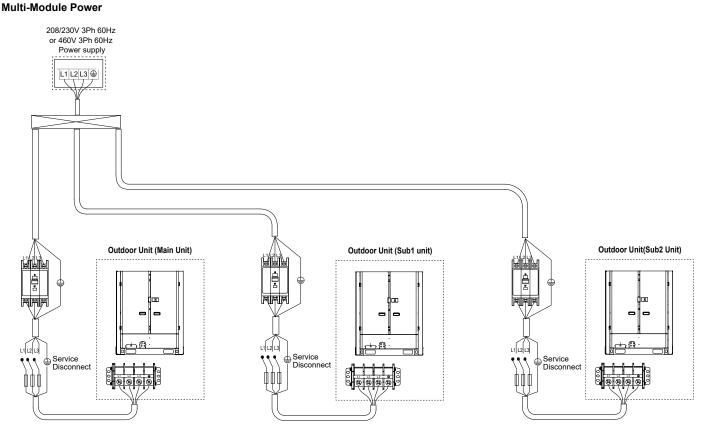
# SUBMITTAL DATA - OUTDOOR UNIT VRB456H4M-3G VRB168H4M-3G + VRB144H4M-3G+ VRB144H4M-3G

# **VRF Heat Recovery**

## MULTI-MODULE INFORMATION







See page 1 for electrical data.

Total system MCA is calcuated by adding the MCA value of each module together to get the total system MCA.

Total system MOP is calcuated by adding the MOP value of each module together to get the total system MCA.

NOTE - Due to Lennox' ongoing commitment to quality, Specifications, Ratings and Dimensions subject to change without notice and without incurring liability.

Improper installation, adjustment, alteration, service or maintenance can cause property damage or personal injury. Installation and service must be performed by a qualified installer and servicing agency.