

| SUBMITTAL DATA - WALL MOUNTED |
|-------------------------------|
| MPB018S4S-1P - MWMA018S4-2P |

SINGLE ZONE MINI-SPLIT HEAT PUMP

| Job: | |
|---------------------|--|
| Location: | |
| Schedule No.: | |
| System Designation: | |

FEATURES

Outdoor Unit: MPB018S4S-1P

Engineer:

Architect:

Date:

For:
Reference
Approval
Review
Construction

Indoor Unit: MWMA018S4-2P



- DC =nverter 7 ontrol
- Compressor Overcurrent Protection
- Base Dan < eater
- Defrost 7 ontrol

72 -----

- Pre-Heat Function
- Auto Restart
- Three Selectable Fan Speeds
- Flare Connections
- LED Readout
- Multi-Refrigerant Outlet
- Wireless Remote Included

PIPING

| Line Set and | Elevation | Guidelines |
|--------------|-----------|------------|
|--------------|-----------|------------|

| Maximum Line Set Length ft. (m) | 98 ft. (30 m) |
|--|---------------|
| Maximum Elevation - Outdoor Unit Below/Above Indoor Unit ft. (m) | 66 ft. (20 m) |
| Liquid Line Set Diameter (in.) | 1/4 |
| Gas Line Set Diameter (in.) | 1/2 |
| Pre-Charged (ft.) | 25 |
| Additional Charge of Refrigerant (oz/ft.) | 0.16 |

PRODUCT WARRANTY

Compressor – Twelve year limited warranty* All other covered components - Twelve year limited warranty* *Product registration required





OPTIONAL ACCESSORIES

Non-Programmable Controller (M0STAT61Q-1) Programmable Controller (M0STAT64Q-1)

Hail Guards (M9GARD15Q-1)

Mini-Split IDU Controls Wiring Harness (19P86)* *Required for BACnet & Lennox VRF Manager (LVM)





NOTE – Due to Lennox' ongoing commitment to quality, Specifications, Ratings, and Dimensions are subject to change without notice and without incurring liability. Improper installation, adjustment, alteration, service or maintenance can cause property damage or personal injury. Installation and service must be performed by a qualified installer and servicing agency.



SUBMITTAL DATA – WALL MOUNTED MPB018S4S-1P – MWMA018S4-2P

SINGLE ZONE MINI-SPLIT HEAT PUMP

| OUTDOOR SPECIFICATIONS | |
|---------------------------------------|---------------|
| PERFORMANCE | |
| Cooling Capacity (Btu/h) ¹ | 18,000 |
| EER | 13 |
| SEER | 21 |
| Heating Capacity (Btu/h) ¹ | 18,000 |
| HSPF | 10.4 |
| Outdoor Fan Total Air Volume (CFM) | 1,200 |
| Ambient Temperature Operating Range | |
| Cooling | -13°F - 122°F |
| Heating | -13°F - 86°F |
| ELECTRICAL DATA | |
| Power Supply (V/Hz/Φ) | 208-230/60/1 |
| Minimum Circuit Ampacity (A) | 15 |
| Maximum Overcurrent Protection (A) | 20 |
| Outdoor Fan Motor RLA (A) | 0.6 |
| Compressor RLA (A) | 10.5 |
| No. of Compressors | 1 |

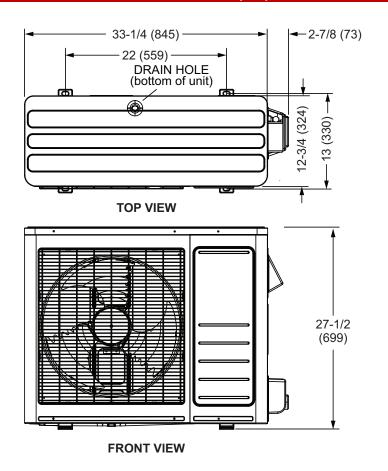
| GENERAL DATA | | |
|------------------------------------|--------|--------------|
| Connection Ratio (%) | | 100% |
| Max. # of Indoor Units | | 1 unit |
| Sound Data (dBA) - Cooling/Heating | | 60/60 |
| Refrigerant type | | R-410A |
| Factory refrigerant charge | | 4 lbs. 5 oz. |
| DIMENSIONS | | |
| Unit Dimensions (in) | Height | 27-1/2 |
| | Width | 33-1/4 |
| | Depth | 13 |
| Shipping Weight (lb) | | 113 |
| Net Weight (lb) | | 107 |
| NOTES | | |

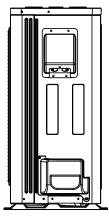
1. Cooling and Heating Capacity data is rated at the following conditions:

Cooling: 80°FDB / 67°FWB Indoor, 95°FDB Outdoor

Heating: 70°FDB Indoor, 47°FDB / 43°FWB Outdoor

OUTDOOR DIMENSIONAL DRAWINGS - INCHES (MM)





SIDE VIEW

NOTE – Due to Lennox' ongoing commitment to quality, Specifications, Ratings, and Dimensions are subject to change without notice and without incurring liability. Improper installation, adjustment, alteration, service or maintenance can cause property damage or personal injury. Installation and service must be performed by a qualified installer and servicing agency.



SUBMITTAL DATA - WALL-MOUNTED MPB018S4S-1P - MWMA018S4-2P

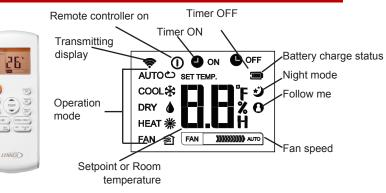
SINGLE ZONE MINI-SPLIT HEAT PUMP

| INDOOR SPECIFICATIONS | | |
|-------------------------------|--------|-----------------|
| PERFORMANCE | | |
| Airflow (CFM) | High | 530 |
| | Medium | 410 |
| | Low | 295 |
| Sound Pressure (dBA) | High | 46.2 |
| | Medium | 36.3 |
| | Low | 30.9 |
| ELECTRICAL DATA | | |
| Power Supply (V/Hz/Φ) | | Supplied by ODU |
| Rated load amps (RLA) | | 0.4 |
| Power Output (W) | | 58 |
| DIMENSIONS | | |
| Unit Dimensions (in) | Height | 12-3/8 |
| | Width | 39 |
| | Depth | 8-5/8 |
| Unit Net/Shipping Weight (lb) | | 27/35 |
| PIPING | | |
| Liquid/Gas O.D. Flare (in.) | | 1/4,1/2 |
| Drain Connection O.D. (in.) | | 1 |

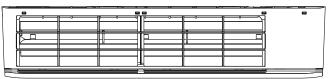
WIRELESS REMOTE CONTROLLER SPECIFICATIONS

| M0STAT60Q-1 | |
|-------------------------------|-------------------------------|
| Power Supply | 2 AAA Batteries (Included) |
| Setpoint Range | 62°F - 86°F |
| Operating Temperature Range | 23°F - 140°F |
| Operating Humidity Range (RH) | 40% to 90% |
| Effective Receiving Range | 26 ft. |

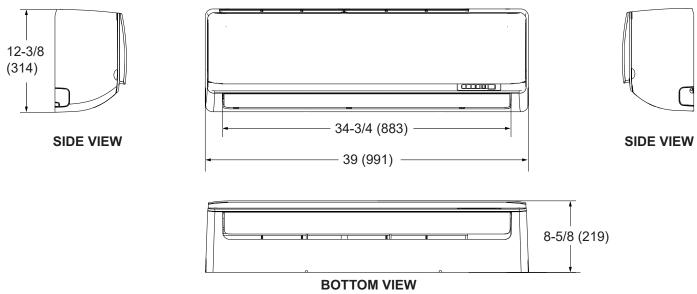
DISPLAY



INDOOR DIMENSIONAL DRAWINGS - INCHES (MM)



TOP VIEW



NOTE – Due to Lennox' ongoing commitment to quality, Specifications, Ratings, and Dimensions are subject to change without notice and without incurring liability. Improper installation, adjustment, alteration, service or maintenance can cause property damage or personal injury. Installation and service must be performed by a qualified installer and servicing agency.