

SUBMITTAL DATA - OUTDOOR UNIT VRB384H4M-3G

VRB192H4M-3G + VRB192H4M-3G

VRF Heat Recovery

Job:	Engineer:			
Location:	Architect:			
Schedule No.:	Location:			
System Designation:	Date:			
leat Recovery Outdoor Unit	For: Reference	Approval	Review	Construction

FEATURES

- · Split coil heat exchanger
- Dual hinged electrical boxes for ease of maintenance
- High-efficiency vapor injection inverter compressors Each Module
- Intelligent Duty Cycle operation
- · Night Silent operation

- · Hinged service doors
- · Built-in service console
- · Built-in base pan heater
- · Low Ambient Cooling

WARRANTY

- Compressor 10-year limited warranty
- All other components 10-year limited warranty *See warranty for details

SPECIFICATIONS		
PERFORMANCE		
Cooling Capacity ¹ (Btu/h)	Nominal	384,000
3 1 3 ()	Rated ²	366000
EER	Ducted	9.5
	Non-Ducted	9.5
IEER	Ducted	17.4
	Non-Ducted	17.6
Simultaneous Heating and	Ducted	23.9
Cooling Efficiency (SCHE)	Non-Ducted	24.9
Heating Capacity¹ (Btu/h)		396,000
COP47	Ducted	3.32
	Non-Ducted	3.2
COP17	Ducted	2.3
	Non-Ducted	2.28

ELECTRICAL DATA	
Power Supply (Volts/Phase/Hertz)	460/3/60
Minimum Circuit Ampacity (A)	(2) 39.6
Maximum Overcurrent Protection (A)	(2) 40
Compressor RLA (A)	(2) 16/15
Number of Compressors	(2) 2
Outdoor Fan Power Input (W)	(2) 1200/1200
Outdoor Fan FLA (A)	(2) 2.2/2.4
GENERAL DATA	
Connection Ratio	50% to 130%
Maximum Number of Indoor Units	64
Refrigerant Type	R-410A
Factory Refrigerant Charge (each unit)	23.8 lbs.





DIMENSIONS (Each Module)							
Unit Dimensions (in)	Height	72					
	Width	68-1/2					
Difficusions (iii)	Depth	32-5/8					
Main System Piping (in)							
Liquid Pipe Connection		3/4					
High Pressure Gas Pipe		1-3/8					
Low Pressure Gas Pipe		1-3/8					
Balancing Pipework between Modules (in)							
Gas Balance Pipe Connecti	on	3/4					
Oil Balance Pipe Connection	n	1/4					
Unit Net Weight (lb)		1118					

NOTES

- Cooling and Heating capacity data is rated at the following conditions:
 - Cooling: 80°FDB / 67°FWB Indoor, 95°FDB Outdoor
 - Heating: 70°FDB Indoor, 47°FDB / 43°FWB Outdoor.
- 2. Complies with AHRI 1230-2014 testing standards
- 3. Operating Voltage Range 410V to 525V
- 4. To achieve cooling lower than 5°F a Low ambient hood must be installed. This is purchased as an accessory.
- A local 115V power outlet is available as an accessory to provide local power for maintenance.







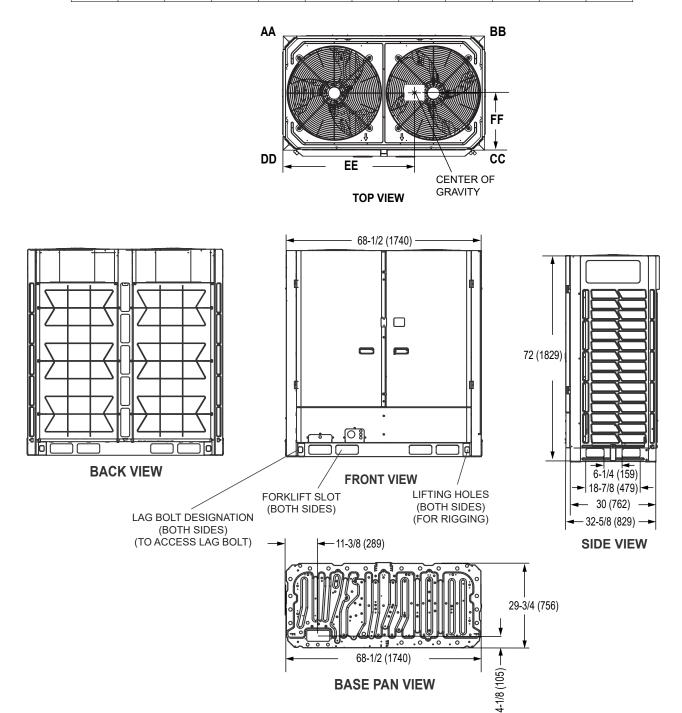
SUBMITTAL DATA - OUTDOOR UNIT VRB384H4M-3G VRB192H4M-3G + VRB192H4M-3G

VRF Heat Recovery

DIMENSIONAL DRAWINGS - INCHES (MM)

Each Module

CORNER WEIGHTS						CENTER OF GRAVITY					
AA		BB		С	CC		DD EE		F	F	
lbs.	kg	lbs.	kg	lbs.	kg	lbs.	kg	in.	mm	in.	mm
172	78	264	120	330	150	321	146	37-3/4	953	12	305



NOTE – Due to Lennox' ongoing commitment to quality, Specifications, Ratings and Dimensions subject to change without notice and without incurring liability.

Improper installation, adjustment, alteration, service or maintenance can cause property damage or personal injury.

Installation and service must be performed by a qualified installer and servicing agency.

495775 (202402)

©2024 Lennox Industries Inc.

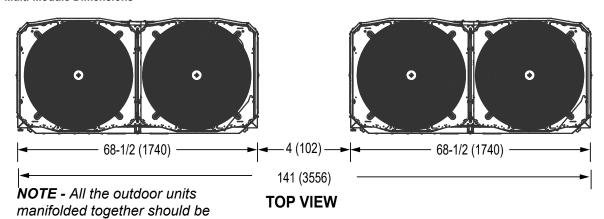


SUBMITTAL DATA - OUTDOOR UNIT VRB384H4M-3G VRB192H4M-3G + VRB192H4M-3G VRF Heat Recovery

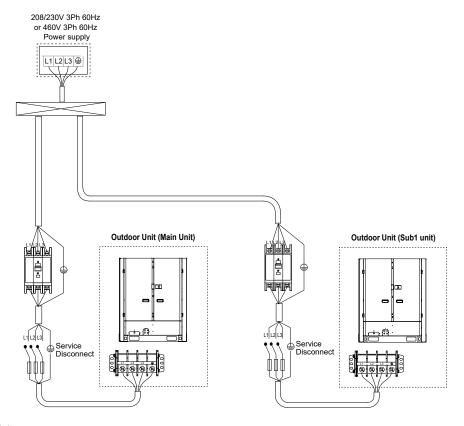
MULTI-MODULE INFORMATION

installed at the same elevation.

Multi-Module Dimensions



Multi-Module Power



See page 1 for electrical data.

Total system MCA is calcuated by adding the MCA value of each module together to get the total system MCA.

Total system MOP is calcuated by adding the MOP value of each module together to get the total system MCA.