

Job:	
Location:	
Schedule No.:	
System Designation:	

FEATURES

Outdoor Unit: MPC024S4S-1P

SUBMITTAL DATA - DUCTED MPC024S4S-1P - MMDB024S4-2P

SINGLE ZONE MINI-SPLIT HEAT PUMP

Engineer:

Architect:

Date:

For:
Reference
Approval
Review
Construction

Indoor Unit: MMDB024S4-2P



- DC Inverter Control
- Compressor Overcurrent Protection
- Base Pan Heater
- Defrost Control



- Auxiliary Heat Function
- Auto Restart
- Built-In Condensate Pump
- Three Selectable Fan Speeds
- Flare Connections
- LED Readout Panel
- Wired Remote Controller Included

PIPING

Line Set and Elevation Guidelines	
Maximum Line Set Length ft. (m)	164 (50)
Maximum Elevation - Outdoor Unit Below/Above Indoor Unit ft. (m)	82 (25)
Liquid Line Set Diameter (in.)	3/8
Gas Line Set Diameter (in.)	5/8
Pre-Charged (ft.)	25
Additional Charge of Refrigerant (oz/ft.)	0.32

PRODUCT WARRANTY

Compressor – Twelve year limited warranty* All other covered components - Twelve year limited warranty* *Product registration required





OPTIONAL ACCESSORIES

Hail Guards (M9GARD22Q-1) Programmable Controller (M0STAT64Q-2)



ENERGY STAR Intertek

NOTE – Due to Lennox' ongoing commitment to quality, Specifications, Ratings, and Dimensions are subject to change without notice and without incurring liability. Improper installation, adjustment, alteration, service or maintenance can cause property damage or personal injury. Installation and service must be performed by a qualified installer and servicing agency.



SUBMITTAL DATA - **DUCTED** MPC024S4S-1P - MMDB024S4-2P

SINGLE ZONE MINI-SPLIT HEAT PUMP

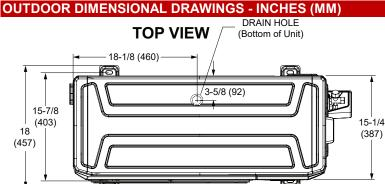
OUTDOOR SPECIFICATIONS

PERFORMANCE	
Cooling Capacity (Min/Max) (Btu/h) ¹	24,000 (6,100/28,200)
EER2	12.3
SEER2	19.0
Heating Capacity (Min/Max) (Btu/h) ¹	24,600 (11,700/33,000)
HSPF2	11.0
Outdoor Fan Total Air Volume (CFM)	2,235
Ambient Temperature Operating Rang	е
Cooling	-13°F - 122°F
Heating	-13°F - 86°F
ELECTRICAL DATA	
Power Supply (V/Hz/Φ)	208-230/60/1
Minimum Circuit Ampacity (A)	23
Maximum Overcurrent Protection (A)	30
Outdoor Fan Motor RLA (A)	0.60
Compressor RLA (A)	15
No. of Compressors	1

GENERAL DATA		
Connection Ratio (%)		100%
Max. # of Indoor Units		1 unit
Sound Data (dBA) - Cooling/Heating		60/60
Refrigerant type		R-410A
Factory refrigerant charge		5 lbs. 3 oz.
DIMENSIONS		
Unit Dimensions (in)	Height	31-7/8
	Width	40-1/2
	Depth	18
Shipping Weight (lb)		135
Net Weight (lb)		125
NOTES		

1. Cooling and Heating Capacity data is rated at the following conditions:

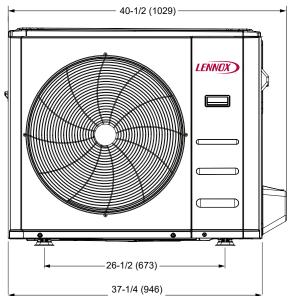
Cooling: 80°FDB / 67°FWB Indoor, 95°FDB Outdoor Heating: 70°FDB Indoor, 47°FDB / 43°FWB Outdoor



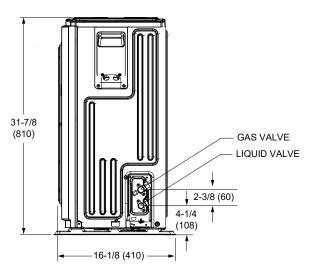
2-7/8 (73)

1 (25)

FRONT VIEW







NOTE – Due to Lennox' ongoing commitment to quality, Specifications, Ratings, and Dimensions are subject to change without notice and without incurring liability. Improper installation, adjustment, alteration, service or maintenance can cause property damage or personal injury. Installation and service must be performed by a qualified installer and servicing agency. 495950 (202305) ©2023 Lennox Industries, Inc.



SUBMITTAL DATA - DUCTED MPC024S4S-1P - MMDB024S4-2P SINGLE ZONE MINI-SPLIT HEAT PUMP

INDOOR SPECIFICATIONS

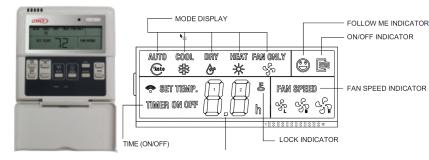
PERFORMANCE		
Airflow (CFM)	High	775
	Medium	693
	Low	435
External Static Pressure (in.	w.g.)	0 - 0.64
Sound Pressure (dBA)	High	44
	Medium	41

WIRED REMOTE CONTROLLER SPECIFICATIONS MOSTAT610-1

WUSTATOTQ-1	
Input Voltage (V)	5Vdc
Communication Cabling	Factory 4-wire harness
Operating Temperature Range	23°F to 110°F
Operating Humidity Range (RH)	40% ~ 90%
Setpoint Range	62°F ~ 86°F

ELECTRICAL DATA		
Power Supply (V/Hz/Φ)		Supplied by ODU
Rated load amps (RLA)		1.7
Power Output (W)		160
DIMENSIONS		
Unit Dimensions (in)	Height	9-3/4
	Width	46-1/2
	Depth	30-1/2
Unit Net/Shipping Weight (lb)		87/103
PIPING		
Liquid/Gas O.D. Flare (in.)		3/8 , 5/8
Drain Connection O.D. (in.)		1

DISPLAY



INDOOR DIMENSIONAL DRAWINGS - INCHES (MM)

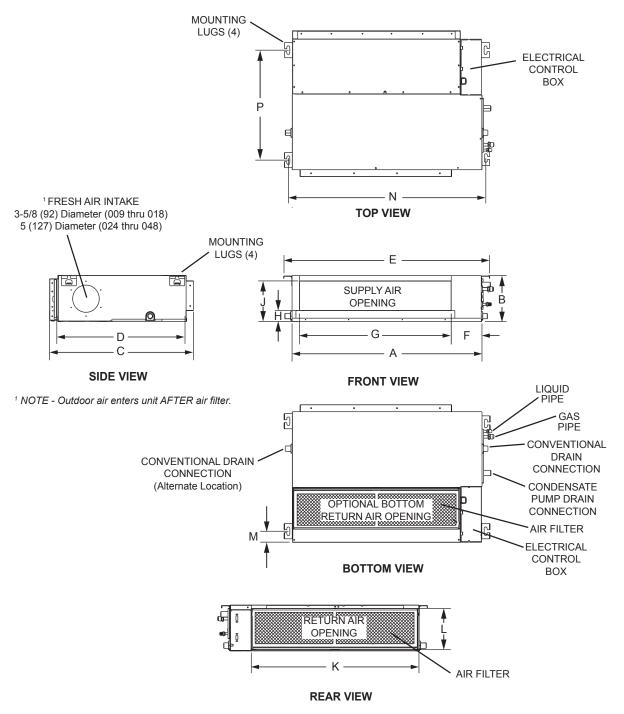
Please See Page I



SUBMITTAL DATA - DUCTED MPC024S4S-1P - MMDB024S4-2P

SINGLE ZONE MINI-SPLIT HEAT PUMP

INDOOR DIMENSIONAL DRAWINGS - INCHES (MM)



Size	A		В		C			D		E		F		G		Н	
	in.	mm	in.	mm	in.	mm	in.	mm	in.	mm	in.	mm	in.	mm	in.	mm	
024	43-1/4	1099	9-3/4	248	30-1/2	775	27-1/2	699	46-1/2	1181	5-1/2	140	36-1/2	927	2	51	
	J		J K L			M		1	N		Ρ						
	in. mm		m	in.	mm	in	ı.	mm	in.	mn	n	in.	mm	in		mm	
	6-7/8	17	'5 🗧	39-3/8	1000	9)	229	1/4	6	4	14-7/8	1140	23-1	1/2	597	

NOTE – Due to Lennox' ongoing commitment to quality, Specifications, Ratings, and Dimensions are subject to Grange Mittod Troute and servicing agency. alteration, service or maintenance can cause property damage or personal injury. Installation and service must be performed by a qualified installer and servicing agency. 495950 (202305) ©2023 Lennox Industries, Inc. NOTE - Due to Lennox' ongoing commitment to quality, Specifications, Ratings, and Dimensions are subject to change without notice and without incurring liability. Improper installation, adjustment,