

SUBMITTAL DATA - WALL MOUNTED MPB009S4S-1P - MWMA009S4-3P

SINGLE ZONE MINI-SPLIT HEAT PUMP

Job:	Engineer:	
Location:	Architect:	
Schedule No.:	Date:	
System Designation:	For: ☐ Reference ☐ Approval ☐ Review ☐ Construction	

FEATURES

Outdoor Unit: MPB009S4S-1P



- DC ⇒nverter 7 ontrol
- Compressor Overcurrent Protection
- Base Dan < eater
- Defrost 7 ontrol

Indoor Unit: MWMA009S4-3P



- Pre-Heat Function
- Auto Restart
- Three Selectable Fan Speeds
- Flare Connections
- LED Readout
- Multi-Refrigerant Outlet
- Wireless Remote Included

PIPING	
Line Set and Elevation Guidelines	
Maximum Line Set Length ft. (m)	82 (25)
Maximum Elevation - Outdoor Unit Below/Above Indoor Unit ft. (m)	33 (10)
Liquid Line Set Diameter (in.)	1/4
Gas Line Set Diameter (in.)	3/8
Pre-Charged (ft.)	25
Additional Charge of Refrigerant (oz/ft.)	0.16

PRODUCT WARRANTY

Compressor – Twelve year limited warranty*
All other covered components - Twelve year limited warranty*
*Product registration required





OPTIONAL ACCESSORIES

Non-Programmable Controller (M0STAT61Q-1)
Programmable Controller (M0STAT64Q-1)
Hail Guards (M9GARD19Q-1)
Mini-Split IDU Controls Wiring Harness (19P86)*
*Required for BACnet & Lennox VRF Manager (LVM)





NOTE – Due to Lennox' ongoing commitment to quality, Specifications, Ratings, and Dimensions are subject to change without notice and without incurring liability. Improper installation, adjustment, alteration, service or maintenance can cause property damage or personal injury. Installation and service must be performed by a qualified installer and servicing agency.

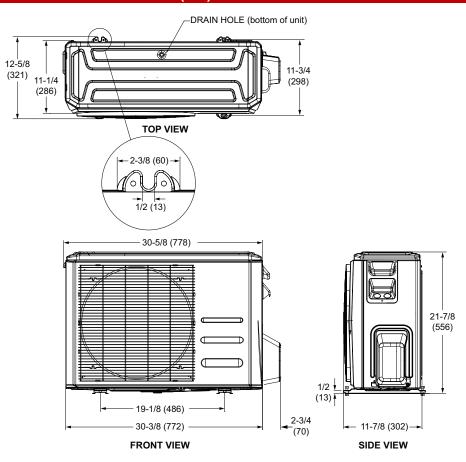


SUBMITTAL DATA - WALL MOUNTED MPB009S4S-1P - MWMA009S4-3P

SINGLE ZONE MINI-SPLIT HEAT PUMP

OUTDOOR SPECIFICATIONS				
PERFORMANCE		GENERAL DATA		
Cooling Capacity (Btu/h) ¹	9,000	Connection Ratio (%)		100%
EER	14.9	Max. # of Indoor Units		1 unit
SEER	23.5	Sound Data (dBA) - Cooling/Heating		55/55
Heating Capacity (Btu/h) ¹	9,800	Refrigerant type		R-410A
HSPF	10.8	Factory refrigerant charge		2 lbs. 7 oz.
Outdoor Fan Total Air Volume (CFM)	1,200	DIMENSIONS		
Ambient Temperature Operating Range		Unit Dimensions (in)	Height	21-7/8
Cooling	-13°F - 122°F		Width	30-3/8
Heating	-13°F - 86°F		Depth	11-7/8
ELECTRICAL DATA		Shipping Weight (lb)		67
Power Supply (V/Hz/Φ)	208-230/60/1	Net Weight (lb)		62
Minimum Circuit Ampacity (A)	10	NOTES		
Maximum Overcurrent Protection (A)	15	Cooling and Heating Capacity data is rated at the following conditions: Cooling: 80°FDB / 67°FWB Indoor, 95°FDB Outdoor Heating: 70°FDB Indoor, 47°FDB / 43°FWB Outdoor		
Outdoor Fan Motor RLA (A)	0.4			llowing
Compressor RLA (A)	5.5			
No. of Compressors	1			

OUTDOOR DIMENSIONAL DRAWINGS - INCHES (MM)



NOTE – Due to Lennox' ongoing commitment to quality, Specifications, Ratings, and Dimensions are subject to change without notice and without incurring liability. Improper installation, adjustment, alteration, service or maintenance can cause property damage or personal injury. Installation and service must be performed by a qualified installer and servicing agency.



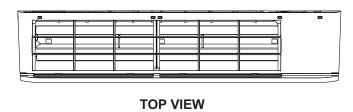
SUBMITTAL DATA - WALL-MOUNTED MPB009S4S-1P - MWMA009S4-3P SINGLE ZONE MINI-SPLIT HEAT PUMP

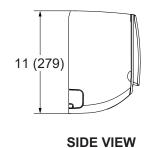
INDOOR SPECIFICATIONS		
PERFORMANCE		
Airflow (CFM)	High	370
	Medium	270
	Low	195
Sound Pressure (dBA)	High	41.7
	Medium	33.4
	Low	26.5
ELECTRICAL DATA		
Power Supply (V/Hz/Φ)		Supplied by ODU
Rated load amps (RLA)		0.06
Power Output (W)		20
DIMENSIONS		
Unit Dimensions (in)	Height	11
	Width	33-1/8
	Depth	8-1/4
Unit Net/Shipping Weight (lb)		20/26
PIPING		
Liquid/Gas O.D. Flare (in.)		1/4 , 3/8
Drain Connection O.D. (in.)		1

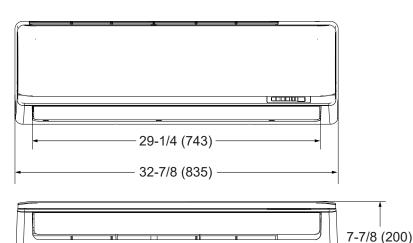
WIRELESS REMOTE CONTROLLER SPECIFICATIONS			
M0STAT60Q-1			
Power Supply	2 AAA Batteries (Included)		
Setpoint Range	62°F - 86°F		
Operating Temperature Range	23°F - 140°F		
Operating Humidity Range (RH)	40% to 90%		
Effective Receiving Range	26 ft.		

DISPLAY Timer OFF Remote controller on Timer ON Transmitting display Battery charge status **△**OFF \odot AUTO SET TEMP. Night mode COOL₩ Follow me Operation mode AUTO Fan speed Setpoint or Room temperature

INDOOR DIMENSIONAL DRAWINGS - INCHES (MM)









SIDE VIEW

